PRIMARY RESEARCH ARTICLE

Developing a list of invasive alien species likely to threaten biodiversity and ecosystems in the European Union

```
Helen E. Rov<sup>1</sup>  Sven Bacher<sup>2</sup>  Franz Essl<sup>3,4</sup>  Tim Adriaens<sup>5</sup> David
C. Aldridge<sup>6</sup> | John D. D. Bishop<sup>7</sup> | Tim M. Blackburn<sup>8,9</sup> | Etienne Branquart<sup>10</sup> |
H. Copp<sup>14,15</sup>   Hannah J. Dean<sup>1</sup> | Jørgen Eilenberg<sup>16</sup>   Belinda Gallardo<sup>17</sup> |
Mariana Garcia<sup>18</sup> | Emili García-Berthou<sup>19</sup>   | Piero Genovesi<sup>20</sup> | Philip E. Hulme<sup>21</sup> |
Marc Kenis<sup>22</sup> | Francis Kerckhof<sup>23</sup> | Marianne Kettunen<sup>24</sup> | Dan Minchin<sup>25</sup> |
Wolfgang Nentwig<sup>26</sup> | Ana Nieto<sup>18</sup> | Jan Pergl<sup>27</sup>  | Oliver L. Pescott<sup>1</sup> | Jodey M.
Pevton<sup>1</sup> | Cristina Preda<sup>28</sup> | Alain Roques<sup>29</sup> | Steph L. Rorke<sup>1</sup> | Riccardo Scalera<sup>18</sup> |
Stefan Schindler<sup>3</sup> | Karsten Schönrogge<sup>1</sup> | Jack Sewell<sup>7</sup> | Woiciech Solarz<sup>30</sup> | Alan J.
Velde<sup>34,35,36</sup> | Montserrat Vilà<sup>37</sup> (1) | Christine A. Wood<sup>7</sup> | Argyro Zenetos<sup>38</sup> |
Wolfgang Rabitsch<sup>3</sup>
```

This is an open access article under the terms of the Creative Commons Attribution License, which permits use, distribution and reproduction in any medium, provided the original work is properly cited.

© 2018 The Authors. Global Change Biology Published by John Wiley & Sons Ltd

¹Centre for Ecology & Hydrology, Wallingford, UK

²University of Fribourg, Fribourg, Switzerland

³Environment Agency Austria, Vienna, Austria

⁴Division of Conservation Biology, Vegetation Ecology and Landscape Ecology, University Vienna, Vienna, Austria

⁵Research Institute for Nature and Forest (INBO), Brussels, Belgium

⁶Department of Zoology, University of Cambridge, Cambridge, UK

⁷The Laboratory, The Marine Biological Association, Plymouth, UK

⁸University College London, London, UK

⁹Institute of Zoology, Zoological Society of London, London, UK

¹⁰Invasive Species Unit, Service Public de Wallonie, Wallonia, Belgium

¹¹Natural History Museum, London, UK

¹²Royal Society for the Protection of Birds, The Lodge, Sandy, Bedfordshire, UK

¹³Scottish Association for Marine Science, Scottish Marine Institute, Oban, UK

¹⁴Centre for Environment, Fisheries and Aquaculture Science, Lowestoft, UK

¹⁵Centre for Conservation Ecology, Bournemouth University, Poole, UK

¹⁶Department of Plant and Environmental Sciences, University of Copenhagen, Denmark

¹⁷Pyrenean Institute of Ecology (IPE-CSIC), Zaragoza, Spain

¹⁸ISSG, Rome, Italy

¹⁹GRECO, Institute of Aquatic Ecology, University of Girona, Girona, Spain

²⁰Institute for Environmental Protection and Research ISPRA, and Chair IUCN SSC Invasive Species Specialist Group, Rome, Italy

²¹Bio-Protection Research Centre, Lincoln University, Lincoln, New Zealand

²²CABI, Delémont, Switzerland

²³Royal Belgian Institute of Natural Sciences (RBINS), Oostende, Belgium

- ²⁴Institute for European Environmental Policy, London, UK
- $^{\rm 25}{\rm Marine}$ Organism Investigations, Marina Village, Ballina, Killaloe, Co Clare, Ireland
- ²⁶University of Bern, Bern, Switzerland
- ²⁷Institute of Botany, The Czech Academy of Sciences, Průhonice, Czech Republic
- ²⁸Ovidius University of Constanta, Constanta, Romania
- ²⁹Institut National de la Recherche Agronomique, Zoologie Forestière, UR 0633, Ardon Orleans Cedex 2, France
- ³⁰Institute of Nature Conservation, Polish Academy of Sciences, Kraków, Poland
- ³¹University of Sussex, Brighton, UK
- ³²University of Florence, Firenze, Italy
- ³³Belgian Biodiversity Platform, Louizalaan, Brussels, Belgium
- ³⁴Institute for Water and Wetland Research, Radboud University, Nijmegen, The Netherlands
- ³⁵Naturalis Biodiversity Center, Leiden, The Netherlands
- ³⁶Netherlands Centre of Expertise for Exotic Species (NEC-E), Nijmegen, The Netherlands
- ³⁷Estación Biológica de Doñana, (EBD-CSIC), Seville, Spain
- ³⁸Helenic Centre for Marine Research, Anavyssos, Greece

Correspondence

Helen E. Roy, Centre for Ecology & Hydrology, Wallingford, UK. Email: hele@ceh.ac.uk

Abstract

The European Union (EU) has recently published its first list of invasive alien species (IAS) of EU concern to which current legislation must apply. The list comprises species known to pose great threats to biodiversity and needs to be maintained and updated. Horizon scanning is seen as critical to identify the most threatening potential IAS that do not yet occur in Europe to be subsequently risk assessed for future listing. Accordingly, we present a systematic consensus horizon scanning procedure to derive a ranked list of potential IAS likely to arrive, establish, spread and have an impact on biodiversity in the region over the next decade. The approach is unique in the continental scale examined, the breadth of taxonomic groups and environments considered, and the methods and data sources used. International experts were brought together to address five broad thematic groups of potential IAS. For each thematic group the experts first independently assembled lists of potential IAS not yet established in the EU but potentially threatening biodiversity if introduced. Experts were asked to score the species within their thematic group for their separate likelihoods of i) arrival, ii) establishment, iii) spread, and iv) magnitude of the potential negative impact on biodiversity within the EU. Experts then convened for a 2-day workshop applying consensus methods to compile a ranked list of potential IAS. From an initial working list of 329 species, a list of 66 species not yet established in the EU that were considered to be very high (8 species), high (40 species) or medium (18 species) risk species was derived. Here, we present these species highlighting the potential negative impacts and the most likely biogeographic regions to be affected by these potential IAS.

KEYWORDS

biological invasions, consensus approach, environmental policy, impacts, introductions, prioritization, risk assessment

1 | INTRODUCTION

There are currently more than 14,000 alien species recorded in Europe (EASIN Catalogue, https://easin.jrc.ec.europa.eu/) with more than half originating from outside EU territories, while the remainder have originated within parts of the EU and subsequently invaded others. Their numbers are rapidly increasing (Seebens et al., 2017),

and in some cases so is their rate of spread (Roques et al., 2016). A number of alien species cause serious problems for the environment and society (Vilà et al., 2010) and these are termed invasive alien species (IAS) (European Union, 2014). The European Commission has addressed the threat of IAS in their Regulation 1143/2014; at the heart of the regulation is the development of a list of IAS of EU

concern, with an explicit focus on potential future invaders, excluding some microorganisms, ¹ that will be targeted for action (European Union, 2014; Genovesi, Carboneras, Vilà, & Walton, 2015). Thus, the identification of likely future IAS is pivotal for implementing this regulation. Here, we present a horizon scanning approach to identify likely future IAS to inform the list of IAS of EU concern.

Horizon scanning can be defined as a systematic examination of potential threats and opportunities, within a given context, and likely future developments which are at the margin of current thinking and planning (Food Standards Agency, 2018). There are a number of approaches that could be adopted for horizon scanning (Supporting information S1: Overview of approaches horizon scanning methods) with varying strengths and weaknesses depending on the context (Sutherland & Woodroof, 2009). Horizon scanning usually follows a structured process of simplification and reduction from a large set of data to a prioritized subset categorized by the most important and relevant data. A series of recent papers have provided convincing arguments that horizon scanning should play a more prominent role in environmental and conservation practice (Copp et al., 2016; Cowx, Angelopoulos, Nunn, Britton, & Copp, 2009; IPCC 2005; Ricciardi et al., 2017; Sutherland & Woodroof, 2009; Van Wilgen & Richardson, 2012) including as a tool for informing policies on IAS, particularly through preventing arrival (Copp, Templeton, & Gozlan, 2007; Shine et al., 2010).

There have been a number of horizons scanning exercises for IAS in Europe, but these have usually involved one or few taxonomic groups, such as plants (Andreu & Vilà, 2010; Thomas, 2010) or animals (Parrott et al., 2009), or distinct environments such as freshwater (Gallardo & Aldridge, 2013), specific countries (Matthews et al., 2014; Roy, Peyton et al., 2014; Matthews et al., 2017), or regions (NOBANIS 2015; Gallardo et al., 2016). Most of these approaches have relied on information from the literature coupled with impact assessment frameworks (Parrott et al., 2009; Thomas, 2010) or modelling approaches (Gallardo & Aldridge, 2013). It has been noted that wildlife diseases are lacking within horizon scanning exercises and that there is a need to address this imbalance (Roy et al., 2017).

A horizon scanning exercise for Great Britain was carried out in 2013 and illustrates the merits of using a combination of

¹The Regulation does not apply to:

approaches and concluding with a consensus workshop to create a ranked list of IAS (all plant and animal taxa, excluding microorganisms, across all environments) that are likely to arrive, establish and have an impact on native biodiversity within the following 10 years (Roy, Peyton et al., 2014). Within 2 years of publication of this list, seven of the species ranked within the top ten had been newly recorded within Great Britain. Most notably, the quagga mussel, *Dreissena rostriformis bugensis*, which was given the maximum scores for risk of arrival, establishment and impact and accordingly ranked in the top position, was reported in October 2014 (Aldridge, Ho, & Froufe, 2014).

There are considerable strengths to such consensus methods, particularly when information is limited, but it is important to be aware that opinion is not knowledge (Banks, Wright, Maclean, Hann, & Rehfisch, 2008). Indeed, it is critical that consensus methods, in which experts are engaged, adequately address issues with respect to accuracy and judgement to reduce the effects of potential bias (Sutherland & Burgman, 2015; Garnas et al., 2016). Discussions through consensus approaches, where not just scores are communicated, but also the insights that led to them, can reduce levels of uncertainty. Uncertainty is inherent when dealing with data deficiency (e.g. insufficient information on species) and ambiguity in terminology, which is a problem in invasion ecology, particularly between experts from different taxonomic groups (Essl et al., 2016). Indicating the perceived level of confidence of the assessments, and documenting the discussions behind the agreed level (or score) of uncertainty, is therefore considered crucial in communicating the outcome of the exercise to a wider scientific or public audience. During the consensus building process, lack of evidence or contradictory information can easily be tracked and discussed. Therefore, the method is particularly useful to integrate scarce information available for many potential alien species (Vanderhoeven et al., 2017).

Here, we present a consensus approach which was adopted for the first EU-wide horizon scan for future IAS not native to any parts of Europe with the potential to threaten European biodiversity. The EU-wide horizon scan was part of a study funded by the European Commission for prioritization of IAS (Roy, Peyton et al., 2014). This study is unique in the continental scale examined but also the breadth of taxonomic groups and environments considered. The proposed list provides a basis for prioritizing full risk assessments of species not yet established in the EU in order to comprehensively evaluate the threat posed by these species to EU biodiversity. The study may also serve as a model for future horizon scanning projects of similar thematic or geographic scope.

2 | MATERIALS AND METHODS

We used an adapted version of the consensus method (Sutherland, Fleishman, Mascia, Pretty, & Rudd, 2011; Roy, Peyton et al., 2014) for a horizon scanning approach to derive a ranked list of species to be risk assessed, hence to be further considered to derive a list of potential IAS with high impact on biodiversity (Figure 1). It is important to note that the process was undertaken in the framework of

^a Species changing their natural range without human intervention, in response to changing ecological conditions and climate change;

b Genetically modified organisms as defined in point 2 of Article 2 of Directive 2001/18/ FC:

Pathogens that cause animal diseases; for the purpose of this Regulation, animal disease means the occurrence of infections and infestations in animals, caused by one or more pathogens transmissible to animals or to humans;

d Harmful organisms listed in Annex I or Annex II to Directive 2000/29/EC, and harmful organisms for which measures have been adopted in accordance with Article 16(3) of that Directive:

e Species listed in Annex IV to Regulation (EC) No 708/2007 when used in aquaculture;

f Micro-organisms manufactured or imported for use in plant protection products already authorized or for which an assessment is ongoing under Regulation (EC) No 1107/2009; or

Micro-organisms manufactured or imported for use in biocidal products already authorized or for which an assessment is ongoing under Regulation (EU) No 528/2012.

the EU Regulation 1143/2014 on IAS and accordingly the approach (and particularly scope) was in part determined by this context (Roy et al. 2014). The approach involved a sequence of critical steps:

2.1 | Step 1. Establishment of thematic groups

Five broad thematic groups (plants, terrestrial invertebrates, marine species, freshwater invertebrates and vertebrates) of IAS and associated experts based on taxonomy and major environments were established (Supporting information S2). The experts were selected to provide representation across Europe and ensure sufficient knowledge across taxonomic groups and environments. Group size ranged between six to nine experts and contained two co-leaders who agreed to coordinate and record activities and discussion between group members before, during and after the workshop.

2.2 | Step 2. Compilation of preliminary lists of potential IAS

Each thematic group was asked to assemble preliminary lists of potential IAS that they considered to constitute the highest risk with respect to the likelihood of arrival, establishment, spread and the magnitude of their potential negative impact on biodiversity and ecosystem services, within the EU region over the next 10 years. It was expected that each thematic group would derive these lists from a combination of systematic literature searches (including academic journals, risk assessments, reports, authoritative websites and other "grey" literature), querying of IAS databases (Supporting information S3) and their own expert knowledge. As expected, the approaches adopted by each thematic group differed slightly with respect to methods followed to derive the preliminary lists because of the diverse nature of the taxonomic groups and variation in the sources of information available (details given in Supporting information S4). However, initially all experts worked independently to provide lists of potential IAS for consideration by the entire group at a later stage.

The geographic scope of the search for potential IAS was world-wide. It was clearly stated that the lists should only include species alien to the EU, including the Macaronesian islands, but excluding other EU outermost regions, acknowledging that the EU does not encompass the entire European continent. A potential, but not exhaustive, list of search criteria included alien species that:

- 1. Are absent in the EU
- 2. Are present in countries close to or sharing a border with the EU
- **3.** Are present in areas of the world that are climatically matched to the study region (using the Köppen-Geiger climate zones as reference)
- **4.** Have documented histories of invasion and causing undesirable impacts in other regions worldwide
- 5. Are traded within the EU or are present in areas that have strong trade or travel connections with the EU and where there is a recognized potential pathway for arrival

Are present in captivity including zoological parks, aquaculture facilities and glass houses.

The temporal scope of the horizon scanning exercise was that only species likely to arrive in the next 10 years within the EU should be included. This temporal limit had important consequences, because it limited the relevance of, for instance, long-term climate change projections.

A simplified framework was developed following the workshop. It was decided to focus on five climatic zones based on the biogeographic regions of Europe as defined by the European Environment Agency (EEA, see http://ec.europa.eu/environment/nature/natura 2000/biogeog_regions/). A correspondence with Köppen-Geiger climate zones (Kottek, Grieser, Beck, Rudolf, & Rubel, 2006) was provided to allow extrapolation of species establishment potential based on the species distribution in other continents. For marine species (all species living within the sea), the framework was modified by adding the Baltic Sea, Mediterranean and Black Seas.

The scope of the exercise was further refined based on a number of exclusions including those already stated above:

- Species that arrive from their native range by natural spread/dispersal without human intervention in response to changing ecological conditions or climate change
- 2. Parasites that cause animal diseases (including to wildlife)
- Species or taxonomic groups that are regulated under EU legislations other than the EU Regulation 1143/2014 on IAS (e.g. EU Plant Health Legislation Directive 2000/29/EC or EU regulation on the use of alien species in aquaculture Regulation (EC) No 708/2007)
- 4. Microorganisms and fungi
- 5. Species having adverse impacts only in productive sectors (such as agriculture, horticulture, timber) or on human health and well-being, unless these impacts are in addition to separate impacts on native biodiversity (in which case, these additional impacts were noted, but not used as primary selection criteria).

The consultation between experts was completed both through e-mail discussions in advance of the workshop (over 6 weeks) and through the workshop breakout groups. Co-leaders of each of the thematic groups collated the lists of IAS received from the experts within their group into a single provisional list.

2.3 | Step 3: Scoring of species

Experts were asked to independently score each species within their thematic group for their separate likelihoods of: (a) arrival, (b) establishment, (c) spread, and (d) magnitude of the potential negative impact on biodiversity within the EU. A 5-point scale from 1 = very low to 5 = very high (Blackburn et al., 2014) was adopted to achieve an appropriate balance between accuracy and resolution. The scores from each expert within each thematic group were then compiled and discussions within the thematic groups (at the workshop) led to

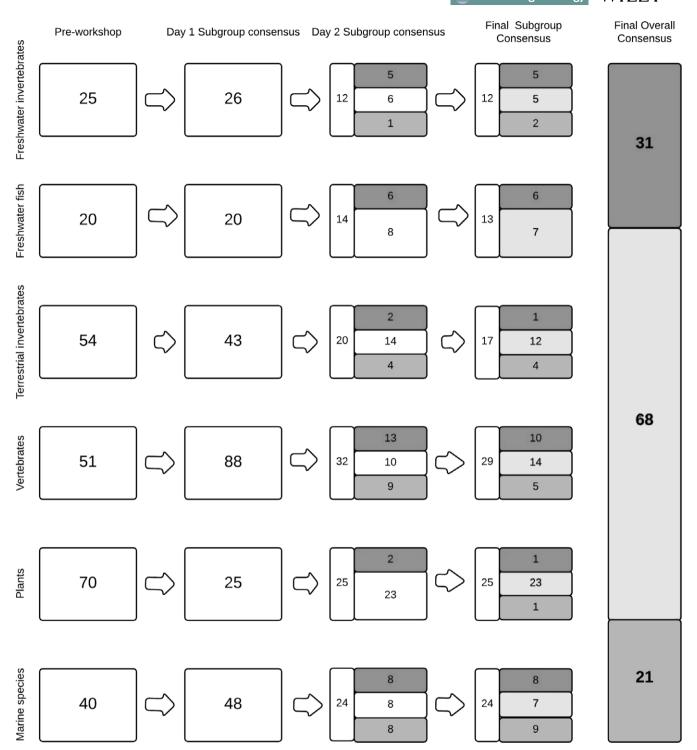


FIGURE 1 Number of species for each thematic subgroup (Freshwater invertebrates, Freshwater fish, Terrestrial invertebrates, Vertebrates, Plants and Marine species) at different stages of the horizon scanning process (preworkshop, Day 1 Subgroup Consensus, Day 2 Subgroup Consensus, Final Subgroup consensus and Final Overall Consensus). Note the Final Overall Consensus includes species that have a limited distribution within the EU and those that are considered absent from the EU; for the latter category there was a total of 66 species (with 18, 40 and 8 species considered to represent medium, high and very high threat respectively). White = unranked, dark grey = very high, light grey = high, mid grey = medium priority for risk assessment

an overall agreed impact and confidence score for each species with respect to likelihoods of: (a) arrival, (b) establishment, (c) spread, and (d) impact on biodiversity. Further guidance on species scoring is given below.

Scores for the likelihood of arrival were based on a consideration of several relevant factors, including: previous history of invasion by the species in other regions; the existence of a plausible introduction pathway; qualitative consideration of volume and frequency of trade

and travel between the existing range of the species and the EU. A score of 1 denoted that the species was considered unlikely to arrive in the EU within the chosen timeframe. A score of 5 was used to denote near-certain, arrival. In the case of species already in the EU (such as those held commonly in captivity or planted in gardens), the likelihood of arrival was agreed to be the top category of 5.

Having arrived, the probability of a species establishing a self-sustaining population in the wild will depend on the ecological properties of both the species itself and the community that it is invading (Leung et al., 2012). Scores therefore reflected life-history characteristics including reproductive rate and ecological features such as tolerance of a broad range of environmental conditions or availability of food supply in the introduced range. Scores for likelihood of spread were primarily determined by the dispersal ability of the species, both natural and human-assisted, and its history and speed of spread in other regions where invasive.

Experts were asked to score the magnitude of impact on biodiversity and ecosystem functions related to ecosystem services, and the likelihood of colonization of habitats of high conservation value (as defined by the EU Habitats Directive). Furthermore, information was requested on the mechanisms through which each IAS could impact biodiversity and ecosystem functions (Supporting information S5).

The impact scoring system was modified from the ISEIA protocol (Branquart, Verreycken, Vanderhoeven, & Van Rossum, 2009; De Groot, Alkemade, Braat, Hein, & Willemen, 2010), the GB NNRA (Booy, White, & Wade, 2006) and the proposed unified framework for environmental impacts - EICAT (Blackburn et al., 2014; Hawkins et al., 2015). The descriptors of the impact scoring system are provided in Supporting information S5. Confidence levels (Supporting information S5) were attributed to each score to help focus discussions and refine the list of species but were not used formally within the consensus building (across all thematic groups). Therefore, confidence scores are not reported here but did prove useful in guiding discussion within some thematic groups.

While acknowledging that the scores were only for guidance on ranking and not to be used as absolute, an overall risk score for each species was calculated as the product of the individual scores for arrival, establishment, spread and impact on biodiversity as proposed in the Harmonia+ protocol. With a 4-criterion, 5-point scoring system, this produces a maximum score of 625. The individual completed spreadsheets from each expert were then returned to group leaders for collation. The objective was to reach broad consensus on the scores within each group in advance of the workshop. This was achieved through e-mail and Skype discussions between group members but the workshop provided an opportunity for further refinement by the experts.

2.4 | Step 4: Expert (consensus) workshop

The aims of the 2-day workshop were clearly outlined; then an overview of the IAS selected by each thematic group was presented. These thematic group presentations were particularly important

because they informed the other participants of the range of species and their life-histories within each group, enabling subsequent review and moderation of the scores within the breakout sessions for each thematic group. During the breakout session, participants were requested to add or remove species in the light of new evidence (either discovered just prior to the workshop or following reflection from the preceding workshop presentations and discussions), to justify and moderate scores through discussion and to consider levels of confidence attached to scores. The thematic groups were asked to restrict their lists to a total of 20–30 top-ranked species. The emphasis at this stage was to use the scores as guidance for informing the subsequent consensus-building component of the horizon scanning approach and deriving a ranked list rather than as a component of a full impact assessment.

All the species lists from across the thematic groups were collated into a single list. At this stage there were 249 species listed (Supporting information S6). Experts were invited to justify their scores in comparison to those of other groups, to increase the alignment of results among groups through a further round of review and moderation of the lists. The lists (Supporting information S7) from each thematic group were again combined to produce a list of 120 species. The process of sequential reduction in number of IAS prioritised for each thematic group is summarized in Figure 1.

All participants were then invited to review, consider and refine the rankings of all species through plenary discussion. Leaders of each thematic group were again asked to justify to the other workshop participants the scores for their top-scoring species and to respond to queries or objections from members of other thematic groups. It proved to be challenging, but very fruitful, to discuss rankings across thematic groups. Changes to overall rankings for individual species were made only after hearing the evidence from appropriate experts, full discussion and, if needed, majority voting. The end result was an agreed ranked list of potential IAS derived through discussion and broad consensus that were considered to represent a medium, high or very high probability of arrival, establishment, spread and magnitude of impact on biodiversity and ecosystem services (Figure 1).

2.5 | Step 5: Post workshop compilation of information on species

Following the workshop, information was gathered by the experts within the thematic groups on the likely pathways of arrival (CBD 2014), using published classifications (Supporting information S8). Additionally the biogeographic regions in the EU likely to be most threatened by each species were documented.

2.6 | Statistical analysis

To analyse frequencies among thematic groups in relation to threat, pathways of arrival and membership of functional groups we used Chi-squared tests. Count data of biogeographic regions under threat were analysed by generalized linear models with quasi-poisson

distibutions. The latter was used to account for underdispersion in the residuals (Crawley, 2012).

3 | RESULTS

Of the 329 species considered, a total of 66 marine, terrestrial and freshwater species were identified as having medium (18 species), high (40 species) or very high (8 species) overall threat (Table 1; Figure 2). All workshop participants agreed that the list represented the outcome of the consensus approach.

It was notable that none of the plants or terrestrial invertebrates were ranked within the very high category, but 17 plants and 9 terrestrial invertebrates were considered as posing a high probability of arrival, establishment, spread and magnitude of impact on biodiversity and ecosystem services, and thus categorized as high impact. Of the 66 species identified, plants were considered to pose a higher than average and marine species a lower than average threat $(y^2 = 9.32, df = 5, p < 0.05)$.

3.1 | Native range

The highest proportions of the species identified through the horizon scanning have native ranges in Asia, North America and South America (Figure 3), which more or less mirrors the native ranges of currently established terrestrial and freshwater alien species in Europe (DAISIE, 2009). Species with native ranges in Africa are less represented in the pool of potential future invaders. The marine species are likely to originate from a range of geographic regions.

3.2 | Pathways of arrival

Many of the species listed were anticipated to arrive along multiple pathways (Table 1; Figure 4), but it was apparent that escape from confinement was particularly relevant to plants and vertebrates, whereas aquatic species were considered to be most likely to arrive as stowaway or via shipping, and terrestrial invertebrates as contaminants (Figure 4). While the escape pathway was also the most important one in the past for currently established aliens in Europe (60% of all known pathways (n = 6,224, DAISIE, 2009), the importance of the stowaway pathways was considered likely to increase for future invaders from currently 8.1% (DAISIE, 2009) to 24% (Figure 4).

Our results do not indicate that there is any one statistically significant pathway through which high risk IAS are expected to enter Europe in future ($\chi^2 = 5.3$, df = 5, p = 0.38; Figure 5).

3.3 | Functional groups

The species spanned a variety of functional groups (Figure 6). Primary producers dominated the species listed, while the other groups except for detritivores were almost equally represented. Furthermore, no single functional group was considered to represent a very high or high probability of threat ($\chi^2 = 7.8$, df = 5, p = 0.17).

3.4 | Biogeographic regions under threat

The number of EU biogeographic regions under threat from the 66 species on the final list varied between thematic groups (GLM with quasi-Poisson distribution; dispersion parameter = 0.44; analysis of deviance (type II): χ^2 = 21.4, df = 4, p < 0.001), although the majority of the species were predicted to be of threat to two or more biogeographic regions (Table 1). A high number of the freshwater invertebrates and fish were anticipated to pose a threat to four or five biogeographic regions. In contrast, many of the marine species and vertebrates are likely to be restricted to two or three biogeographic regions. The terrestrial invertebrates and plant species are more evenly spread with more than two biogeographic regions predicted to be threatened in all cases. Two species were considered to pose a threat to five biogeographic regions, the Northern snakehead fish, *Channa argus*, and the black striped mussel, *Mytilopsis sallei*.

The Mediterranean, Continental, Macaronesian and Atlantic biogeographic regions are predicted to be the most threatened across all taxonomic groups (Figure 7; χ^2 = 108.3, df = 7, p < 0.0001), whereas Baltic, Black Sea and Boreal biogeographic regions are predicted to be least at risk. The Alpine biogeographic region appears not to be under threat by any species. The terrestrial invertebrates, freshwater invertebrates and fish are likely to be of greatest threat to the Steppic biogeographic region.

4 | DISCUSSION

Biological invasions involve complex processes and the ultimate success and impact of an alien species depends on many interacting biological, environmental and societal factors. The approach to horizon scanning proposed here attempts to prioritize potential future alien species in the EU acknowledging this complexity and the lack of evidence for many species under consideration. It is important to note the inherent biases in engaging experts through consensus methods (Sutherland & Burgman, 2015). However, employing techniques such as combining independent opinions and documenting the best available evidence can improve the reliability of judgements (Sutherland & Burgman, 2015). We not only captured independent scores as a first step in compiling the species list but we embedded the consensus methods within a framework that included literature review and impact assessment ensuring an evidence-based approach which has applicability globally at various spatial and temporal scales. Ultimately our overarching aim was to systematically identify species considered to have a probability of arrival, establishment, spread and high impact on biodiversity and ecosystem services within the EU.

We identified 66 species that are currently absent from the EU and were considered to represent a medium, high or very high risk. The species identified in this horizon scanning exercise span a range of functional groups, with primary producers being numerically dominant. Escape from confinement is the pathway considered to be the most likely route of introduction for many species, particularly among plants and vertebrates. Both these patterns are consistent with already established aliens (DAISIE, 2009) and not surprising

(Continues)

TABLE 1 List of 66 potential IAS in the EU with very high (8 species; no fill), high (40; dark grey fill) or medium (18; normal text) perceived overall threat

Part									Impact type										
Handeling Hand	n m	Ĕ	Thematic	Functional	CBD Pathway	Native range	raphic ed						þΔ			suc			
Fine Part Fine	orthe	ern ehead	Freshwater fish	Predator	Escape, Release	Ąt				×	×								×
	older	_	Freshwater invertebrate	Filter feeder	Stowaway, Corridor, Unaided				×				×	×	×	×	×		×
Ministry Printing Printing	nsty .		Freshwater invertebrate	Omnivore	Escape, Release, Stowaway, Corridor, Unaided	NAm				×	×			×	×	×	×		×
Marine Prinaty Prina	ripec		Marine	Predator	Unaided	WIP, TeNWP, CIP, TeAu				×		×							×
Marine Filler Filler Marine Filler M	gree.		Marine	Primary producer	Unaided	WIP			×				×		×	×	×		
Martin Filter filta Stokeney Taylo MED MAC 216 12 12 12 12 12 12 1	nyx slippe	rsnail	Marine	Filter feeder	Escape, Stowaway				×				×			×	×		
Frequencial Fight Frequencial Fight Frequencial Fight Frequencial Fight Name (All Logis) 221 X <td>llack s muss</td> <td></td> <td>Marine</td> <td>Filter filter</td> <td>Stowaway</td> <td>TrwA</td> <td></td> <td></td> <td>×</td> <td></td> <td></td> <td></td> <td>×</td> <td></td> <td></td> <td>×</td> <td>×</td> <td>×</td> <td>×</td>	llack s muss		Marine	Filter filter	Stowaway	TrwA			×				×			×	×	×	×
Freshwater Pedator P	bs xo	quirrel	Vertebrate	Herbivore	Escape, Release	NAm				×				×	×		×		×
Flant Primary Escape At MAC, MED M	Vhite		Freshwater	Predator	Escape	NAm		221		×	×								×
Plant Primary Escape As ATL, BOR, SOO ATL, BOR, ATL, MAC, ATL AOO	ndian		Plant	Primary producer	Escape	At			×							×	×	×	
ed Plant Prinally Contaminant SAM MAC, MED 320 X	hient	veet	Plant	Primary producer	Escape	As	ED)	00											
tree Plant Primary Escape As, At MAC, ATL 400 X X X X math Primary Escape SAm ATL, MAC, ATL 400 X <td>Siam</td> <td></td> <td>Plant</td> <td>Primary producer</td> <td>Contaminant</td> <td>SAm</td> <td></td> <td></td> <td>×</td> <td></td> <td>×</td> <td></td> <td></td> <td></td> <td></td> <td></td> <td>×</td> <td>×</td> <td></td>	Siam		Plant	Primary producer	Contaminant	SAm			×		×						×	×	
Plant Primary Escape As, At MAC, ATL 400 X Plant Primary Escape SAm ATL, MAC, ATL 500 X X X vine Plant Primary Escape SAm MAC, ATL, MAC, ATL, MAC, ATL, MAC, ATL, MAC, ATL, MAC, MED) 320 X<	amph		Plant	Primary producer	Escape	As, At			×			×					×		×
Is producer with team of the primary is producer at a producer and the primary is producer at a producer	eathe leaf c	er clematis	Plant	Primary producer	Escape	As, At			×								×		
e Plant Primary Escape SAm MAC, ATL, 320 X X X producer MED MED X X X X Plant Primary Escape As, SAm MAC, (MED) 625 X X X X	urple pamp grass	oas :	Plant	Primary producer	Escape	SAm			×								×	×	
Plant Primary Escape As, SAm MAC, (MED) 625 X X producer	Subbe		Plant	Primary producer	Escape	SAm			×			×	×				×	×	
	Senega		Plant	Primary producer	Escape	As, SAm			×							×	×	×	

TABLE 1 (Continued)

	Disruption to food webs		×	×		×			×	×		×		×		×	×	×	×
	Natural succession				×		×		×	×	×	×		×		×	×	×	×
	Physical modi- fication	×	×	×	×	×	×	×	×	×	×		×	×	×	×	×	×	×
	Nutrient cycling					×	×			×	×	×	×	×	×	×	×	×	×
	Interactions with invasive alien species						×		×			×	×	×		×	×	×	
	Grazing/ herbivory/ browsing											×		×		×			×
	Bio- fouling										×		×		×				
	Poisoning or toxicity	×											×						
	Disease Trans- mission																		×
	Hybridi- n zation								×										
Impact type	Com- Pre- petition dation											×		×				×	
<u>m</u>	Combined Com- Risk Score petition	×	×	×	×	×	×	×	×	×	×	×	×	×	×	×	×	×	×
		500 D	500 D	500 D) 625	500 D	200	200	200	200	192	108	192	180	192	66	129	175	111
	Biogeographic regions threatened	ATL, CON, MAC, MED	ATL, CON, MAC, MED	ATL, CON, MAC, MED	MAC, (MED)	(ATL), CON, MAC, MED	ATL, MAC, MED	ATL, MAC	MAC	MAC, MED	MED, MAC	MED, ATL,	MED, MAC, ATL	MED, MAC, ATL, BLK, BAL	MED, MAC, ATL, BLK	MED, ATL, CON, STE BOR	ATL, CON	MED, ATL, CON, STE, MAC	CON, STE, BOR
	Native range	As, Aus	As	As	¥ Yt	As	SAm	As	At, Aus	As	TrWA	NAm	TeNWP	TeNWP	TeNWP	As	As?	As	As
	CBD	Escape	Escape, Release	Escape, Release	Escape	Contaminant	Contaminant, Escape	Escape	Escape	Escape	Stowaway	Escape, Contaminant, Corridor, Stowaway	Stowaway	Stowaway	Stowaway	Contaminant	Contaminant, Stowaway	Contaminant	Contaminant, Escape
	Functional	Primary	Primary producer	Primary producer	Primary producer	Primary producer	Primary producer	Primary producer	Primary producer	Primary producer	Primary producer	Omnivore	Filter feeder	Filter feeder	Filter feeder	Herbivore	Detritivore	Omnivore	Herbivore
	Thematic Group	Plant	Plant	Plant	Plant	Plant	Plant	Plant	Plant	Plant	Marine	Freshwater	Marine	Marine	Marine	Terrestrial invertebrate	Terrestrial invertebrate	Terrestrial invertebrate	Terrestrial invertebrate
	Common	Chinese Iespedeza	Amur honeysuckle	Morrow's honeysuckle	Japanese climbing fern	Nepalese browntop	Prosopis	Bell flower cherry	Roseleaf raspberry	Chinese tallowtree	A red alga	Freshwater	Asian green mussel	Asian basket clam	Pillow-like tunicate	City longhorn beetle, Qetta borer	Crazy snake worm	Asian needle ant	Blue-black horntail
	Species Name	Lespedeza juncea ssp. sericea (= L. cuneata)	Lonicera maackii	Lonicera morrowii	Lygodium japonicum	Microstegium vimineum	Prosopis juliflora	Prunus campanulata	Rubus rosifolius	Triadica sebifera (Sapium sebiferum)	Acanthophora spicifera	Gammarus fasciatus	Pema viridis	Potamocorbula amurensis	Symplegma reptans	Aeolesthes sarta	Amynthas agrestis	Pachycondyla chinensis	Sirex emak

_	
700	ב ב ב
+:00	5
C)
·	ر
7 7 10) 11

								Impact type	, the										
Species Name	Common	Thematic Group	Functional	CBD Pathway	Native range	Biogeographic regions threatened	Combined Risk Score	Com- petition	Pre- dation	Hybridi- zation	Disease Trans- mission	Poisoning or toxicity fr	Bio- h fouling b	Grazing/ herbivory/ browsing	Interactions with invasive alien species	Nutrient cycling	Physical modi- fication	Natural succession	Disruption to food webs
Solenopsis geminata	Fire ant	Terrestrial invertebrate	Omnivore	Contaminant	NAm/ SAm	MAC, MED, ATL?, CON?, STE	160	×	×			×			×	×	×	×	×
Solenopsis invicta	Red imported fire ant	Terrestrial invertebrate	Omnivore	Contaminant	SAm	MAC, MED	160	×	×			×	×		×	×	×	×	×
Solenopsis richteri	Black imported fire ant	Terrestrial invertebrate	Omnivore	Contaminant	SAm	MAC, MED, ATL?, CON?, STE	128	×	×			×	×		×	×	×	×	×
Tetropium gracilicome	Fine-homed spruce beetle	Terrestrial invertebrate	Herbivore	Contaminant	As	ATL, CON, STE, BOR	128	×					×		×	×	×	×	×
Vespula pensylvanica	Western yellowjacket	Terrestrial invertebrate	Omnivore	Contaminant	NAm	MAC?, MED, ATL, CON, STE, BOR?	66	×	×			×			×	×			×
Bison bison	American bison	Vertebrate	Herbivore	Release	NAm	CON	338	×		×	×		×	_					ı
Boiga irregularis	Brown tree snake	Vertebrate	Predator	Escape, Release, Stowaway	Aus	MED, MAC	280	×	×			×			×				×
Cynops pyrthogaster	Japanese fire-bellied salamander	Vertebrate	Omnivore	Escape	SA S	NOO	354	×	×	٠.	×							×	×
Eleutherodactylus coqui	Common coquí	Vertebrate	Predator	Escape, Contaminant, Stowaway	NAm	МЕD, МАС	252		×	×									ı
Eleutherodactylus planirostris	Greenhouse	Vertebrate	Predator	Escape, Stowaway	NAm	MED, MAC	288	×	×		×								ı
Hemidactylus frenatus	Common house gecko	Vertebrate	Predator	Escape, Stowaway	Aus	ATL, MED, CON	320	×	×										ı
Rhinella marina	Cane toad	Vertebrate	Omnivore	Contaminant, Escape, Release,	SAm	МЕD, МАС	280	×	×			×			×	×			×
Trichosurus vulpecula	Brushtail possum	Vertebrate	Omnivore	Escape	Aus	ATL, MED, CON, MAC	304	×	×		×		×	~					ı
Daphnia Iumholtzi		Freshwater invertebrate	Filter feeder	Contaminant, Corridor, Stowaway, Unaided	As, At, Aus	MAC, MED, CON, STE	96	×					×		×	×		×	×
Pinus patula	Mexican weeping pine	Plant	Primary producer	Escape	NAm	MAC, ATL	300	×									×	×	
Ascidia sydneiensis	Green tube tunicate	Marine	Filter feeder	Contaminant, Stowaway	WIP, CIP	MED, MAC, ATL	108	×				×	¥			×	×		
Balanus glandula	Acorn barnacle	Marine	Filter feeder	Stowaway	TeNEP	АТ, BAL	108	×				^	×		×		×	×	×
																			(Continues)

TABLE 1 (Continued)

								Impact type	0										
Species Name	Common	Thematic Group	Functional Group	CBD Pathway	Native range	Biogeographic regions threatened	Combined Risk Score	Com- P	e- ation	Hybridi- 1	Disease F Trans- c mission t	Poisoning Bi or Coxicity fo	Gi Bio- he fouling br	Grazing/ i	Interactions with invasive alien species	Nutrient cycling	Physical modi- fication	Natural succession	Disruption to food webs
Ciona savignyi	Pacific transparent tunicate	Marine	Filter feeder	Escape, Stowaway	TeNEP, Teswa, TeAu	ATL, BLK, BAL, MED, MAC	144	×				×				×	×		
Dictyosphaeria cavernosa	Green bubble weed	Marine	Primary producer	Stowaway	WIP	МЕD, МАС	108	×				×				×	×	×	×
Didemnum perlucidum	A colonial tunicate	Marine	Filter feeder	Contaminant, Stowaway	Unknown	MED, MAC	128	×				×						×	×
Dorvillea similis	A polychaete worm	Marine	Detritivore	Stowaway, Unaided	WIP, CIP	МЕD, МАС	150												
Rhodosoma turcicum	A unitary tunicate	Marine	Filter feeder	Stowaway	WIP, CIP, TeNWP, TrWA	MED, MAC, ATL	162	×				×				×	×		
Zostera japonica	Dwarf eelgrass	Marine	Primary Producer	Contaminant	TeNWP	MED, MAC, ATL, BLK, BAL	108	×				×				×	×	×	×
Agrilus auroguttatus	Gold spotted oak borer	Terrestrial invertebrate	Herbivore	Contaminant, Stowaway	Nam	MED	81	×					×		×	×	×	×	×
Dendrolimus superans	White-lined silk moth	Terrestrial invertebrate	Herbivore	Contaminant	As	CON, STE, BOR	128	×					×			×	×	×	×
Platypus quercivorus	Oak ambrosia beetle	Terrestrial invertebrate	Herbivore	Contaminant, Stowaway	As	MAC, MED, ATL, CON, STE	76	×			×		×		×	×	×	×	×
Boa constrictor	Boa constrictor	Vertebrate	Predator	Escape	SAm	MED	263	×	×							×			×
Gymnorhina tibicen	Australian magpie	Vertebrate	Omnivore	Escape	Aus	ATL, MED, CON	225												
Python molurus	Indian rock python	Vertebrate	Predator	Escape	At	MED	263	×	×							×			×
Quelea quelea	Red billed quelea	Vertebrate	Omnivore	Escape, Release	Afr	MED,CON	252												
Tamiasciurus hudsonicus	American red squirrel	Vertebrate	Herbivore	Escape	NAm	BOR, ATL, CON	244	×	×	.,	×				×		×		
					-														

Notes. The pathway information is as recommended by the (CBD 2014). Codes for Native Range are given in the legend for Figure 3 and for Biogeographic Regions in the legend for Figure 7. Note that the combined risk score was used for guiding the discussions between experts across thematic groups and does not relate strictly to the final rank of the species within the list. Likely impact type is indicated by "X" in the relevant columns.

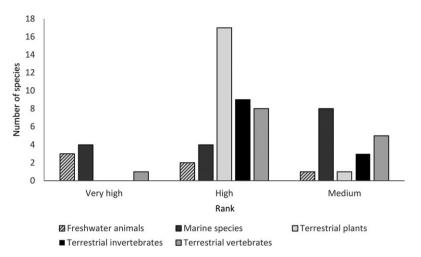


FIGURE 2 Number of species absent from Europe (n = 66) that were considered to have a very high, high or medium probability of arrival, establishment, spread and magnitude of impact on biodiversity and ecosystem services across thematic groups

since many of the alien plants are anticipated to arrive as escapes from horticulture (Saul et al., 2017). Pathways within the stowaway categories are considered likely to increase in importance in terms of species introductions compared to the past (Chapman et al., 2016; Zieritz et al., 2017); this is particularly the case for marine species, but also for terrestrial invertebrates, and highlights the importance of increasing surveillance of transport vectors (Hulme, 2015; Saul et al., 2017; Pergl et al., 2017) and implementation of preventative measures. For example, the highly invasive fire ant, *Solenopsis invicta*, is likely to arrive as a stowaway in packaging (Inoue & Goka, 2009). It is important to consider the spread of IAS from countries adjacent to the region of interest but for the EU future major donor regions of IAS are also likely to be from further afield with introductions from Asia and the Americas anticipated to increase (Seebens et al., 2015; Zieritz et al., 2017). Thus, the pathways and origins of

expected future IAS are similar to the major pathways of historic invasions in Europe (DAISIE, 2009).

Apart from some general patterns, alien species introduction events have a strong stochastic component. Therefore, it is important to recognize the imperfect nature of horizon scanning lists (Nehring, Kowarik, Rabitsch, & Essl, 2013). There are undoubtedly many species that have not been considered through this horizon scanning approach that could arrive in the future. However, involving a large number of people through a semi-structured process to horizon scanning can inform the three-stage hierarchical approach proposed by the CBD for managing the impacts of IAS. Communication and cross-boundary collaborations extending beyond the EU, ensuring knowledge on IAS is shared between countries, are essential to ensure successful implementation of an IAS strategy (Hulme, Pyšek, Nentwig, & Vilà, 2009).

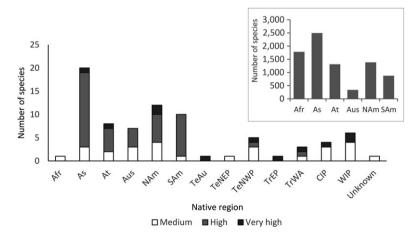
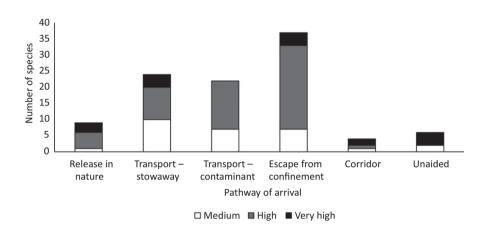


FIGURE 3 Native range of the species absent from Europe (n = 66) considered to have at least a medium probability of arrival, establishment, spread and magnitude of impact on biodiversity and ecosystem services. The insert shows the native regions of established terrestrial and freshwater alien species in Europe (n = 6,224, from DAISIE, 2009). Note that species can occur in more than one region. Terrestrial and Freshwater (Continental TDWG categories): Afr = Africa; As = Asia Temperate; At = Asia Tropical; Aus = Australasia; NAm = North America; SAm = South America. Marine (Spalding et al., 2007): TeAu = Temperate Australasia; TeNWA = Temperate NW Atlantic; TeNWP = Temperate NW Pacific; TeSAf = Temperate Southern Africa; TrEA = Tropical Eastern Atlantic; TrEP = Tropical Eastern Pacific; TrWA = Tropical Western Atlantic; CIP = Central Indo-Pacific; WIP = Western Indo-Pacific

FIGURE 4 Taxonomic distribution of number of species absent from Europe (n = 66) considered to have at least a medium probability of arrival, establishment, spread and magnitude of impact on biodiversity and ecosystem services and their anticipated pathways of arrival. The pathway classification follows (CBD, 2014). Note species can be attributed to multiple pathways of arrival. The insert shows the frequencies of known pathways of currently established aliens in Europe as taken from DAISIE (2009) (n = 6,224)

40 Number of 5000 4,000 3,000 2,000 1,000 0 35 Number of species 30 25 20 15 10 5 0 Release in nature Transport -Transport -Escape from Corridor Unaided contaminant stowaway confinement Pathway of arrival Freshwater animals □Terrestrial plants ■ Marine species ■ Terrestrial invertebrates ■ Terrestrial vertebrates

FIGURE 5 Risk class distribution of number of species absent from Europe (*n* = 66) considered to have a very high, high or medium probability of arrival, establishment, spread and magnitude of impact on biodiversity and ecosystem services and their anticipated pathways of arrival. Note that species can arrive via multiple pathways. The pathway classification follows (CBD, 2014)



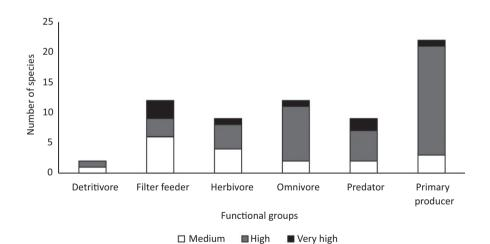


FIGURE 6 Functional groups of species absent from Europe (*n* = 66) considered to have at least a medium probability of arrival, establishment, spread and impact on biodiversity and ecosystem services

The breadth of biogeographic regions that are considered under threat by the species identified through the horizon scanning is striking, but it is notable that the Atlantic, Mediterranean, Continental and Macaronesian biogeographic regions are most at risk under current climate conditions, while the Alpine region is not. The Mediterranean biogeographic region is at risk because of the predicted arrival of Lessepsian potential IAS from the Indo-Pacific exacerbated by the latest enlargement of the Suez Canal (Galil et al., 2015).

Climate warming is likely to play an important role in the future with respect to interactions with IAS, but not within the designated timeframe of 10 years (Walther et al., 2009; Cheng, Sakai, Matsushima, Yagi, & Hasegawa, 2010; Bellard et al., 2013). Some of the species that have been recorded but have not yet established might be able to reproduce and spread in future climates. This includes currently inhospitable regions, e.g. in the Alpine or Boreal region (Walther et al., 2009). It is essential that consideration is given to

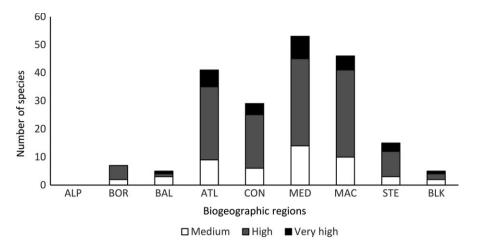


FIGURE 7 EU biogeographic regions threatened by species absent from Europe (*n* = 66) considered to have at least a medium probability of arrival, establishment, spread and magnitude of impact on biodiversity and ecosystem services. ALP, Alpine Region; BAL: Baltic Region; BLK: Black Sea Region; BOR: Boreal Region; ATL: Atlantic Region; CON: Continental Region; MED: Mediterranean Region; MAC: Macaronesian Region; STE: Steppic Region

interactions between major drivers of change such as climate change, habitat destruction and pollution when predicting the likely establishment, spread and impacts of potential IAS.

The proposed lists provide a basis for prioritizing full risk assessments in order to comprehensively evaluate the threat posed by these species to the EU biodiversity. Completion of risk assessments for each species categorized as high or very high risk should be prioritized to validate the list and ensure that evidence of impacts is assessed in a rigorous and robust way. However, it would also be useful to assess a sample of those with medium risk scores as a way of checking the selection and ranking of species. Consideration of so many species requires a rapid method of assessment for arrival, establishment, spread and impact that enables effective, although approximate ranking. The crude bracketing of species as posing very high, high and medium threat was an effective way of managing the complexities of prioritizing such a long list of species spanning diverse taxonomic groups and environments. The experts were unanimously agreed that this approach increased their confidence in reaching a decision and reduced bias in the ranking, but note that the categorization is subjective. It is also important to remember that the scoring is to enable species to be prioritized for future formal risk assessment and that scores underpinned by detailed evidence should be collated during such risk assessment. Furthermore, we recommend conducting regular reviews of both the species rankings and future potential IAS that could threaten the EU, as demanded by the EU Regulation. For this purpose, dedicated species accounts should be considered and kept updated in the species data repository formally endorsed by the EU Regulation, i.e. EASIN (https://ea sin.jrc.ec.europa.eu/).

The focus of this horizon scanning exercise was only on the negative impacts of potential IAS on biodiversity and ecosystems, with some consideration on ecosystem service impacts. Systematic consideration of ecosystem services could form an integral part of a future horizon scanning exercise (Hulme & Vilà, 2017), and potentially evaluation of services and disservices. However, currently there is a lack of information to allow for a detailed and/or scientifically well-informed assessment of ecosystem services including socio-economic impacts, affecting the overall robustness of the scoring exercise (Roy, 2017). Therefore, biodiversity and ecosystem services

impacts are recommended to be the core focus of a horizon scanning exercise with socio-economic factors included where information is available. Additionally, improving the evidence-base and developing frameworks for assessing socio-economic impacts should be a priority.

Thematic groups ranked a similar number of species as very high, high or medium priority for risk assessment, with the exception of the terrestrial invertebrate group which listed fewer species than the others. For most terrestrial invertebrates, research on impacts is focused on productive sectors, such as forestry and agriculture, or human health and well-being, rather than impacts on biodiversity. Substantial knowledge gaps for marine species (Ojaveer et al., 2015) and terrestrial invertebrates (Kenis et al., 2009; Nentwig & Vaes-Petignat, 2014) have also been recognized. Indeed, all thematic groups struggled with a lack of information to some extent. For example, over all European alien species, impacts are reported for only 10% (Vilà et al., 2010), the main shortfall being poor understanding and documentation of impacts on ecosystem services (Roy, Schonrogge et al., 2014), although it is also recognized that a high proportion of alien species might not cause notable impacts (Roy, Preston et al., 2014) and the impacts of those that do are highlycontext dependent. Lack of information does not equate to absence of threat but a deliberately conservative approach was adopted whereby only those species with some supporting evidence of impacts on biodiversity were included in the list (Hulme et al., 2013). However, one of the advantages of using expert-elicitation within a consensus approach to horizon scanning is the breadth of information sources drawn upon by the group members. Furthermore, evidence is accruing and new methods are ensuring robust and repeatable approaches for assessing environmental (Blackburn et al., 2014) and socio-economic impacts (Bacher et al., 2018) including effects of IAS on ecosystem services.

Information provided by horizon scanning exercises is essential to support decision making on IAS, and to ensure an optimal use of the resources invested in prevention and early detection of possible invaders; activities that can require substantial economic investments. Therefore, regular review and refinement of the lists derived from such an approach will be critical. The horizon scanning method presented here could be extended in various ways particularly

through inclusion of additional information on socio-economic impacts (Bacher et al., 2018) but also identification and prioritization of emerging and promising IAS management methods, technologies or control actions (Shine et al., 2010; Ricciardi et al., 2017). Moreover, an important future priority is the management of arrival pathways of potential IAS considered to pose a major threat to biodiversity and ecosystem services (Essl et al., 2015; Vilà & Hulme, 2017) and this horizon scanning approach could inform pathway action plans.

ACKNOWLEDGEMENTS

The authors are grateful to the European Commission for funding the study (Invasive alien species – framework for the identification of invasive alien species of EU concern ENV.B.2/ETU/2013/0026) on which this publication is based on. The study was also supported by project COST TD1209 (Alien Challenge). JP was partly funded by long-term research development project RVO 67985939 (Academy of Sciences of the Czech Republic). MV acknowledges the Ministerio de Economia y Competitividad projects IMPLANTIN (CGL2015-65346R) and the Severo Ochoa Program for Centres of Excellence (SEV-2012-0262). GHC acknowledges the UK Department of Environment, Food & Rural Affairs for its complementary support. We thank the editor and anonymous reviewers for their insightful comments.

AUTHORS' CONTRIBUTIONS

HER conceived the approach and led the manuscript. SB led the analyses. SB, FE, PG, SLR, TA, WR and RS contributed substantially to the writing of the manuscript. All authors contributed to the prioritization exercise including compilation of lists and rapid impact assessments and commented on the writing of the manuscript.

ORCID

Helen E. Roy https://orcid.org/0000-0001-6050-679X

Sven Bacher https://orcid.org/0000-0001-5147-7165

Juliet Brodie https://orcid.org/0000-0001-7622-2564

Gordon H. Copp https://orcid.org/0000-0002-4112-3440

Jørgen Eilenberg https://orcid.org/0000-0002-9273-5252

Emili García-Berthou https://orcid.org/0000-0001-8412-741X

Jan Pergl https://orcid.org/0000-0002-045-1974

Alan J. A. Stewart https://orcid.org/0000-0001-7878-8879

Elena Tricarico https://orcid.org/0000-0002-7392-0794

Montserrat Vilà https://orcid.org/0000-0003-3171-8261

REFERENCES

Aldridge, D. C., Ho, S., & Froufe, E. (2014). The Ponto-Caspian quagga mussel, *Dreissena rostriformis bugensis* (Andrusov, 1897), invades Great Britain. *Aquatic Invasions*, *9*, 529–535. https://doi.org/10.3391/ai

- Andreu, J., & Vilà, M. (2010). Risk analysis of potential invasive plants in Spain. *Journal for Nature Conservation*, 18, 34–44. https://doi.org/10.1016/j.jnc.2009.02.002
- Bacher, S., Blackburn, T. M., Essl, F., Genovesi, P., Heikkilä, J., Jeschke, J. M., ... Kumschick, S. (2018). Socio-economic impact classification of alien taxa (SEICAT). Methods in Ecology and Evolution. 9, 159–168.
- Banks, A., Wright, L., Maclean, I., Hann, C., & Rehfisch, M. (2008). Review of the status of introduced non-native waterbird species in the area of the African-Eurasian Waterbird Agreement: 2007 update. BTO Research Report, 489.
- Bellard, C., Thuiller, W., Leroy, B., Genovesi, P., Bakkenes, M., & Courchamp, F. (2013). Will climate change promote future invasions? *Global Change Biology*, 19, 3740–3748. https://doi.org/10.1111/gcb.12344
- Blackburn, T. M., Essl, F., Evans, T., Hulme, P. E., Jeschke, J. M., Kühn, I., ... Bacher, S. (2014). A unified classification of alien species based on the magnitude of their environmental impacts. *PLoS Biology*, 12(5), e1001850. https://doi.org/10.1371/journal.pbio.1001850
- Booy, O., White, V., & Wade, M. (2006). Non-Native Organism Risk Assessment Scheme: Trialling and Peer Review (Scottish Executive reference: FF/05/22). Cambridgeshire, UK: RPS Ecology.
- Branquart, E., Verreycken, H., Vanderhoeven, S., & Van Rossum, F. (2009). ISEIA, a Belgian non-native species assessment protocol. In H. Segers, & E. Branquart (Eds.), Science facing Aliens Conference. Brussels, Belgium.
- CBD. (2014) Pathways of introduction of invasive species, their prioritization and management. Note by the Executive Secretary. 18th Meeting of the Subsidiary Body on Scientific, Technical and Technological Advice (SBSTTA) Montreal, 23–28 June 2014. www.cbd.int/doc/meetings/sbstta/sbstta-18/official/sbstta-18-09-add1-en.pdf. Viewed 9 February 2017.
- Chapman, D. S., Makra, L., Albertini, R., Bonini, M., Páldy, A., Rodinkova, V., ... Bullock, J. M. (2016). Modelling the introduction and spread of non-native species: International trade and climate change drive ragweed invasion. *Global Change Biology*, 22, 3067–3079. https://doi.org/10.1111/gcb.13220
- Cheng, W., Sakai, H., Matsushima, M., Yagi, K., & Hasegawa, T. (2010). Response of the floating aquatic fern *Azolla filiculoides* to elevated CO2, temperature, and phosphorus levels. *Hydrobiologia*, 656, 5–14. https://doi.org/10.1007/s10750-010-0441-2
- Copp, G. H., Godard, M. J. Russell, I. C., Peeler, E. J., Gherardi, F., Tricarico, E., ... Merino, R. (2016). A preliminary evaluation of the European Non-native Species in Aquaculture Risk Assessment Scheme applied to species listed on Annex IV of the EU Alien Species Regulation. Fisheries Management & Ecology, 23, 12–20. https://doi.org/10.1111/fme.12076
- Copp, G. H., Templeton, M., & Gozlan, R. E. (2007). Propagule pressure and the invasion risks of non-native freshwater fishes in Europe: A case study of England. *Journal of Fish Biology*, 71, 148–159. https://doi.org/10.1111/j.1095-8649.2007.01680.x
- Cowx, I. G., Angelopoulos, N., Nunn, A. D., Britton, J. R., & Copp, G. H. (2009). Guidelines for environmentally sound practices for introductions and translocations in aquaculture. Report to the European Commission, Project 044142. www2.hull.ac.uk/science/pdf/IMPASSE_44142_D4-4.pdf
- Crawley, M. J. (2012). *The R book*. New York, NY: John Wiley & Sons. https://doi.org/10.1002/9781118448908
- DAISIE (2009). *Handbook of alien species in Europe.* Dordrecht, The Netherlands: Springer.
- De Groot, R. S., Alkemade, R., Braat, L., Hein, L., & Willemen, L. (2010). Challenges in integrating the concept of ecosystem services and values in landscape planning, management and decision making. *Ecological Complexity*, 7, 260–272. https://doi.org/10.1016/j.ecocom.2009.10.006
- Essl, F., Bacher, S., Blackburn, T. M., Booy, O., Brundu, G., Brunel, S., ... Galil, B. (2015). Crossing frontiers in tackling pathways of biological invasions.. *BioScience*, biv082.

- Essl, F., Hulme, P. E., Jeschke, J. M., Keller, R., Pyšek, P., Richardson, D. M., ... Rabitsch, W. (2016). Scientific and normative foundations for the valuation of alien species impacts: Twelve core principles. *BioScience*, 67, 166–178.
- European Union (2014). Regulation (EU) No 1143/2014 of the European Parliament and of the Council of 22 October 2014 on the prevention and management of the introduction and spread of invasive alien species. Official Journal of the European Union, 57, 35.
- Food Standards Agency. (2018) Glossary of terms. https://cot.food.gov.uk/moreinfo/cotglossary.
- Galil, B. S., Boero, F., Campbell, M. L., Carlton, J. T., Cook, E., Fraschetti, S., ... Macpherson, E. (2015). 'Double trouble': The expansion of the Suez Canal and marine bioinvasions in the Mediterranean Sea. *Biological Inva*sions, 17, 973–976. https://doi.org/10.1007/s10530-014-0778-y
- Gallardo, B., & Aldridge, D. C. (2013). The 'dirty dozen': Socio-economic factors amplify the invasion potential of 12 high-risk aquatic invasive species in Great Britain and Ireland. *Journal of Applied Ecology*, 50, 757–766. https://doi.org/10.1111/1365-2664.12079
- Gallardo, B., Zieritz, A., Adriaens, T., Bellard, C., Boets, P., Britton, J. R., ... Aldridge, D. C. (2016). Trans-national horizon scanning for invasive non-native species: A case study in Western Europe. *Biological Inva*sions, 18, 17–30. https://doi.org/10.1007/s10530-015-0986-0
- Garnas, J. R., Auger-Rozenberg, M.-A., Roques, A., Bertelsmeier, C., Wingfield, M. J., Saccaggi, D. L., ... Slippers, B. (2016). Complex patterns of global spread in invasive insects: Eco-evolutionary and management consequences. *Biological Invasions*, 18, 1–18.
- Genovesi, P., Carboneras, C., Vilà, M., & Walton, P. (2015). EU adopts innovative legislation on invasive species: A step towards a global response to biological invasions? *Biological Invasions*, 17, 1307–1311. https://doi.org/10.1007/s10530-014-0817-8
- Hawkins, C. L., Bacher, S., Essl, F., Hulme, P. E., Jeschke, J. M., Kühn, I., ... Pyšek, P. (2015). Framework and guidelines for implementing the proposed IUCN Environmental Impact Classification for Alien Taxa (EICAT). Diversity and Distributions, 21, 1360–1363. https://doi.org/ 10.1111/ddi.12379
- Hulme, P. E. (2015). Invasion pathways at a crossroad: Policy and research challenges for managing alien species introductions. *Journal* of Applied Ecology, 52, 1418–1424. https://doi.org/10.1111/1365-2664.12470
- Hulme, P. E., Pyšek, P., Jarošík, V., Pergl, J., Schaffner, U., & Vila, M. (2013). Bias and error in understanding plant invasion impacts. *Trends in Ecology & Evolution*, 28, 212–218. https://doi.org/10.1016/j.tree. 2012.10.010
- Hulme, P. E., Pyšek, P., Nentwig, W., & Vilà, M. (2009). Will threat of biological invasions unite the European Union. Science, 324, 40–41. https://doi.org/10.1126/science.1171111
- Hulme, P. E., & Vilà, M. (2017). Integrating the impacts of non-native species on ecosystem services into environmental policy. *Impact of biological invasions on ecosystem services* (pp. 327–341). New York, NY: Springer. https://doi.org/10.1007/978-3-319-45121-3
- Inoue, M. N., & Goka, K. (2009). The invasion of alien ants across continents with special reference to Argentine ants and red imported fire ants. *Biodiversity*, 10, 67–71. https://doi.org/10.1080/14888386. 2009.9712846
- IPCC (2005) Guidance notes for lead authors of the IPCC fourth Assessment Report on Addressing Uncertainties. Intergovernmental Panel on Climate Change.
- Kenis, M., Auger-Rozenberg, M.-A., Roques, A., Timms, L., Péré, C., Cock, M. J., ... Lopez-Vaamonde, C. (2009). Ecological effects of invasive alien insects. Ecological Impacts of Non-Native Invertebrates and Fungi on Terrestrial Ecosystems (pp. 21–45). New York, NY: Springer.
- Kottek, M., Grieser, J., Beck, C., Rudolf, B., & Rubel, F. (2006). World map of the Köppen-Geiger climate classification updated. *Meteorolo-gische Zeitschrift*, 15, 259–263. https://doi.org/10.1127/0941-2948/2006/0130

- Leung, B., Roura-Pascual, N., Bacher, S., Heikkilä, J., Brotons, L., Burgman, M. A., ... Vilà, M. (2012). TEASIng apart alien species risk assessments: A framework for best practices. *Ecology Letters*, 15, 1475–1493. https://doi.org/10.1111/ele.12003
- Matthews, J., Beringen, R., Creemers, R., Hollander, H., Van Kessel, N., Van der Kleef, H., ... van der Velde, G. (2014) Horizon scanning for new invasive non-native species in the Netherlands. Department of Environmental Science, Radboud University Nijmegen, The Netherlands. Radboud University Nijmegen, Department of Environmental Science, Institute for Water and Wetland Research, Faculty of Science, Nijmegen, The Netherlands.
- Matthews, J., Beringen, R., Creemers, R., Hollander, H., Van Kessel, N., Van der Kleef, H., ... Verbrugge, L.N. (2017) A new approach to horizon-scanning: identifying potentially invasive alien species and their introduction pathways. *Management of Biological Invasions*, 8(1), 37–52.
- Nehring, S., Kowarik, I., Rabitsch, W., & Essl, F. (2013). Naturschutzfachliche Invasivitätsbewertungen für in Deutschland wild lebende gebietsfremde Gefäßpflanzen BfN-Skripten, 352, 1–204.
- Nentwig, W., & Vaes-Petignat, S. (2014). Environmental and economic impact of alien terrestrial arthropods in Europe. *NeoBiota*, 22, 23. https://doi.org/10.3897/neobiota.22.6620
- NOBANIS (2015) Invasive Alien Species Pathway Analysis and Horizon Scanning for Countries in Northern Europe. Nordic Council of Ministers, Denmark. https://doi.org/10.6027/tn2015-517
- Ojaveer, H., Galil, B. S., Campbell, M. L., Carlton, J. T., Canning-Clode, J., Cook, E. J., ... Marchini, A. (2015). Classification of non-indigenous species based on their impacts: Considerations for application in marine management. *PLoS Biology*, 13, e1002130. https://doi.org/10. 1371/journal.pbio.1002130
- Parrott, D., Roy, S., Baker, R., Cannon, R., Eyre, D., Hill, M. O., ... Mumford, J. (2009). Horizon scanning for new invasive non-native species in England. *Natural England Commissioned Report NECRO09*. ISSN 2040-5545. Retrieved from http://publications.naturalengland.org.uk/publication/43005
- Pergl, J., Pyšek, P., Bacher, S., Essl, F., Genovesi, P., Harrower, C. A., ... Kühn, I. (2017). Troubling travellers: Are ecologically harmful alien species associated with particular introduction pathways? *NeoBiota*, 32, 1. https://doi.org/10.3897/neobiota.32.10199
- Ricciardi, A., Blackburn, T. M., Carlton, J. T., Dick, J. T., Hulme, P. E., lacarella, J. C., ... MacIsaac, H. J. (2017). Invasion science: A horizon scan of emerging challenges and opportunities. *Trends in Ecology & Evolution*, 32(6), 464–474.
- Roques, A., Auger-Rozenberg, M.-A., Blackburn, T. M., Garnas, J., Pyšek, P., Rabitsch, W., ... Duncan, R. P. (2016). Temporal and interspecific variation in rates of spread for insect species invading Europe during the last 200 years. *Biological Invasions*, 18, 907–920. https://doi.org/10.1007/s10530-016-1080-y
- Roy, H. E. (2017). Developing a framework of minimum standards for the risk assessment of alien species. *Conservation Letters*, 10, 477–484. https://doi.org/10.1111/conl.12297
- Roy, H. E., Hesketh, H., Purse, B. V., Eilenberg, J., Santini, A., Scalera, R., ... Bass, D. (2017). Alien pathogens on the horizon: Opportunities for predicting their threat to wildlife. *Conservation Letters*, 10, 477–484. https://doi.org/10.1111/conl.12297
- Roy, H. E., Peyton, J., Aldridge, D. C., Bantock, T., Blackburn, T. M., Britton, R., ... Walker, K. J. (2014). Horizon scanning for invasive alien species with the potential to threaten biodiversity in Great Britain. *Global Change Biology*, 20, 3859–3871. https://doi.org/10.1111/gcb. 12603
- Roy, H. E., Preston, C. D., Harrower, C. A., Rorke, S. L., Noble, D., Sewell, J., ... Bishop, J. (2014). GB Non-native Species Information Portal: Documenting the arrival of non-native species in Britain. *Biological Invasions*, 16, 2495–2505. https://doi.org/10.1007/s10530-014-0687-0

- Roy, H. E., Schonrogge, K., Dean, H., Peyton, J., Branquart, E., Vanderhoeven, S., ... Stewart, A. (2014). Invasive alien species framework for the identification of invasive alien species of EU concern (ENV.B.2/ETU/2013/0026). Brussels: European Commission.
- Saul, W. C., Roy, H. E., Booy, O., Carnevali, L., Chen, H. J., Genovesi, P., ... Jeschke, J. M. (2017). Assessing patterns in introduction pathways of alien species by linking major invasion data bases. *Journal of Applied Ecology*, 54(2), 657–669.
- Seebens, H., Blackburn, T. M., Dyer, E. E., Genovesi, P., Hulme, P. E., Jeschke, J. M., ... Essl, F. (2017). No saturation in the accumulation of alien species worldwide. *Nature Communications*, 8, 14435. https://doi.org/10.1038/ncomms14435
- Seebens, H., Essl, F., Dawson, W., Fuentes, N., Moser, D., Pergl, J., ... Winter, M. (2015). Global trade will accelerate plant invasions in emerging economies under climate change. Global Change Biology, 21, 4128–4140. https://doi.org/10.1111/gcb.13021
- Shine, C., Kettunen, M., Genovesi, P., Essl, F., Gollasch, S., Rabitsch, W., ... ten Brink, P. (2010). Assessment to support continued development of the EU Strategy to combat invasive alien species. Final Report for the European Commission. Institute for European Environmental Policy (IEEP),
- Spalding, M. D., Fox, H. E., Allen, G. R., Davidson, N., Ferdana, Z. A., Finlayson, M., ... Lourie, S. A. (2007). Marine ecoregions of the world: A bioregionalization of coastal and shelf areas. *BioScience*, 57, 573–583. https://doi.org/10.1641/B570707
- Sutherland, W. J., & Burgman, M. A. (2015). Use experts wisely. *Nature*, 526, 317–318. https://doi.org/10.1038/526317a
- Sutherland, W. J., Fleishman, E., Mascia, M. B., Pretty, J., & Rudd, M. A. (2011). Methods for collaboratively identifying research priorities and emerging issues in science and policy. *Methods in Ecology and Evolution*, *2*, 238–247. https://doi.org/10.1111/j.2041-210X.2010.00083.x
- Sutherland, W. J., & Woodroof, H. J. (2009). The need for environmental horizon scanning. *Trends in Ecology & Evolution*, 24, 523–527. https://doi.org/10.1016/j.tree.2009.04.008
- Thomas, S. (2010). Horizon-scanning for invasive non-native plants in Great Britain. *Natural England Commissioned Reports, Number*, 053, (NERCO53)
- Vanderhoeven, S., Branquart, E., Casaer, J., Dhondt, B., Hulme, P. E., Shwartz, A., ... Adriaens, T. (2017). Beyond protocols: Improving the

- reliability of expert-based risk analysis underpinning invasive species policies. *Biological Invasions*, 19(9), 2507–2517.
- Van Wilgen, N. J., & Richardson, D. M. (2012). The roles of climate, phylogenetic relatedness, introduction effort, and reproductive traits in the establishment of non-native reptiles and amphibians. *Conservation Biology*, 26, 267–277, https://doi.org/10.1111/i.1523-1739.2011.01804.x
- Vilà, M., Basnou, C., Pyšek, P., Josefsson, M., Genovesi, P., Gollasch, S., ... Hulme, P. E. (2010). How well do we understand the impacts of alien species on ecosystem services? A pan-European, cross-taxa assessment. Frontiers in Ecology and the Environment, 8, 135–144. https://doi.org/10.1890/080083
- Vilà, M., & Hulme, P. E. (2017). Impact of biological invasions on ecosystem services. New York, NY: Springer. https://doi.org/10.1007/978-3-319-45121-3
- Walther, G.-R., Roques, A., Hulme, P. E., Sykes, M. T., Pyšek, P., Kühn, I., ... Bugmann, H. (2009). Alien species in a warmer world: Risks and opportunities. *Trends in Ecology & Evolution*, 24, 686–693. https://doi. org/10.1016/j.tree.2009.06.008
- Zieritz, A., Gallardo, B., Baker, S. J., Britton, J. R., Van Valkenburg, J. L., Verreycken, H., & Aldridge, D. C. (2017). Changes in pathways and vectors of biological invasions in Northwest Europe. *Biological Invasions*, 19, 269–282. https://doi.org/10.1007/s10530-016-1278-z

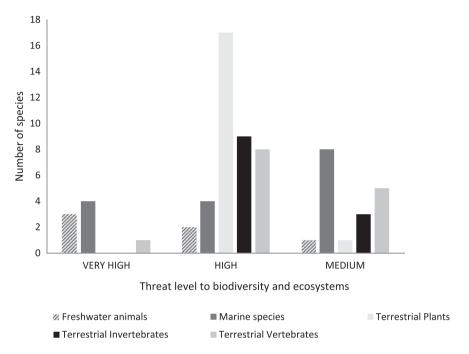
SUPPORTING INFORMATION

Additional supporting information may be found online in the Supporting Information section at the end of the article.

How to cite this article: Roy HE, Bacher S, Essl F, et al. Developing a list of invasive alien species likely to threaten biodiversity and ecosystems in the European Union. *Glob Change Biol.* 2018;00:1–17. https://doi.org/10.1111/gcb.14527

Graphical Abstract

The contents of this page will be used as part of the graphical abstract of html only. It will not be published as part of main article.



We identified 66 species, that are currently absent from the EU, which pose a very high, high or medium threat to biodiversity and ecosystems. The species span a range of functional groups, with primary producers being numerically dominant. Escape from confinement is the pathway considered to be the most likely route of introduction for many species, particularly among plants and vertebrates.