Elsevier Editorial System(tm) for European

Neuropsychopharmacology

Manuscript Draft

Manuscript Number: ENP-16-121R1

Title: A systematic review and meta-analysis of randomised controlled trials of treatments for clozapine-induced obesity and metabolic syndrome

Article Type: Research article

Section/Category: CTHP - Clinical Trials and Human Pharmacology

Keywords: schizophrenia, clozapine, metabolic syndrome, treatment, metaanalysis

Corresponding Author: Dr. Jorge Zimbron, MBBS BSc (hons)

Corresponding Author's Institution: University of Cambridge

First Author: Jorge Zimbron, MBBS BSc(hons)

Order of Authors: Jorge Zimbron, MBBS BSc(hons); Golam M Khandaker, MBBS PhD; Chiara Toschi, BSc; Peter B Jones, MBBS, PhD; Emilio Fernandez-Egea, MD, PhD

Abstract: Metabolic complications are commonly found in people treated with clozapine. Reviews on the management of this problem have generally drawn conclusions by grouping different types of studies involving patients treated with various different antipsychotics. We carried out a systematic review and meta-analysis of pharmacological and nonpharmacological treatments for clozapine-induced obesity or metabolic syndrome. Two researchers independently searched PubMed and Embase for randomised controlled trials (RCTs) of treatments for clozapine-induced obesity or metabolic syndrome. All other types of studies were excluded. We only included RCTs where more than 50% of participants were taking clozapine.

We identified 15 RCTs. Effective pharmacological treatments for clozapine-induced obesity and metabolic syndrome include metformin, aripiprazole, and Orlistat (in men only). Meta-analysis of three studies showed a robust effect of metformin in reducing body mass index and waist circumference but no effects on blood glucose, triglyceride levels, or HDL levels. In addition, there is limited evidence for combined calorie restriction and exercise as a non-pharmacological alternative for the treatment of clozapine-induced obesity, but only in an in-patient setting. Rosiglitazone, topiramate, sibutramine, phenylpropanolamine, modafinil, and atomoxetine have not shown to be beneficial, despite reports of efficacy in other populations treated with different antipsychotics.

We conclude that randomised-controlled trial data support the use of metformin, aripiprazole, and Orlistat (in men only) for treating clozapine-induced obesity. Calorie restriction in combination with an exercise programme may be effective as a non-pharmacological alternative. Findings from trials in different populations should not be extrapolated to people being treated with clozapine.

Dr. Jorge Zimbron Springbank Ward Fulbourn Hospital Cambridge, CB21 5EF jz308@cam.ac.uk

Prof. Andreas Meyer-Lindenberg Editor-in-Chief European Neuropsychopharmacology

Manuscript title:

A systematic review and meta-analysis of randomised controlled trials of treatments for clozapineinduced obesity and metabolic syndrome

Authors: Jorge Zimbron,^{a,b} Golam M Khandaker,^{a,b} Chiara Toschi,^c Peter B Jones,^a Emilio Fernandez-Egea^{a,b,d}

a Department of Psychiatry, University of Cambridge, UK.

b Elizabeth House, Fulbourn Hospital, Fulbourn, Cambridge, CB21 5EF, UK.

c Department of Neuropsychiatry, University College London, Gower Street, London, WC1E 6BT, UK.

d Behavioural and Clinical Neuroscience Institute (BCNI), University of Cambridge.

Cambridge, 29th June, 2016

Dear Prof. Meyer-Lindenberg,

RE: Ms. Ref. No.: ENP-16-121

Thank you for taking the time to review this article and the opportunity of submitting a revision. Attached please find a revised version of the article for your consideration.

Please convey our gratitude to the reviewers, as the comments made have helped improve the quality of our work. We hope you find the article suitable for its publication in European Neuropsychopharmacology.

Yours Sincerely,

Dr. Jorge Zimbron BSc, MBBS, MRCPsych, MPhil Corresponding Author

Dr. Jorge Zimbron Springbank Ward Fulbourn Hospital Cambridge, CB21 5EF jz308@cam.ac.uk

Manuscript title:

A systematic review and meta-analysis of randomised controlled trials of treatments for clozapineinduced obesity and metabolic syndrome

Authors: Jorge Zimbron,^{a,b} Golam M Khandaker,^{a,b} Chiara Toschi,^c Peter B Jones,^a Emilio Fernandez-Egea^{a,b,d}

a Department of Psychiatry, University of Cambridge, UK.

b Elizabeth House, Fulbourn Hospital, Fulbourn, Cambridge, CB21 5EF, UK.

c Department of Neuropsychiatry, University College London, Gower Street, London, WC1E 6BT, UK.

d Behavioural and Clinical Neuroscience Institute (BCNI), University of Cambridge.

Cambridge, 29th June, 2016

Dear Colleagues,

RE: Ms. Ref. No.: ENP-16-121

Thank you for taking the time to review this article. Below is a 'point-by-point' reply to the helpful comments you have made in revising this work.

Reviewer #1: The authors propose a systematic review and meta-analysis of randomized-controlled articles studying different treatment approaches to clozapine-induced obesity and metabolic syndrome.

The issue is extremely important nowadays for several reasons; the current need of research in clozapine, as our gold-standard treatment of resistant schizophrenia, mostly after many trials involving new molecules in the field have been withdrawn due to side-effects or lack of efficacy and the increased burden of mortality and morbidity in patients diagnosed with schizophrenia. As stated by the authors, there is a recent systematic review with a similar approach (Whitney et al., 2015), so the current manuscript must have an important add-on value. Its strength relies on the meta-analytic approach regarding metformin and metabolic parameters plus the specific effects of the treatment on the metabolic parameters.

However several points should be clarified for a better understanding.

The overall approach fits fine for a meta-analysis however as also a systematic review, **some further** information regarding the mechanisms of clozapine-induced weight gain is required at the introduction.

We have included new paragraphs in the introduction discussing the mechanisms of clozapineinduced metabolic syndrome.

Again in the discussion some further information for the possible mechanisms of the suggested interventions is required.

We have added possible mechanisms to the discussion with reference to relevant literature.

In figure 1 specific keywords used in the search and final date would clarify the figure.

We have added keywords and a final date to the legend for Figure 1.

Reviewer #2: The manuscript addresses a topic that is very relevant for the life expectancy of patients

on clozapine. The authors did performed a thorough analysis of the literature. I have some comments on several aspects.

Literature on topiramate. I do not find the studies by Muscatello MR et al (Bruno A, Pandolfo G, Micò U, Bellinghieri PM, Scimeca G, Cacciola M, Campolo D, Settineri S, Zoccali R. Topiramate augmentation of clozapine in schizophrenia: a double-blind, placebo-controlled study. J Psychopharmacol 2011; 25:667-674.) and Behdani F et al (Hebrani P, Rezaei Ardani A, Rafee E. Effect of topiramarate augmentation in chronic schizophrenia: a placebo-controlled trial. Arch Iran Med. 2011 Jul;14(4):270-5) in the literature nor the reason not to include these RCT's.

We have included the trials by Muscatello (2011) and Behdani (2011). We are grateful for highlighting this omission. As a result of adding new studies to the paper, we have made changes to the abstract, results, discussion, and the figures and tables in the article.

Drop-out rate: in the discussion the authors mention for the first time the completers rate 990% in the Wu-study, 24% on the combination study by Ball et al). For an analysis to have potential value for clinicians, both the size of weight reduction and the completion rates are important. I think the authors should add this variable in the analysis, discussion and conclusion. Attention should also be paid on which population the endresults are reported: completers, late drop-out, early drop out, whole included population?

We have added the completion rates and analysis type (eg. intention-to-treat, last observation carried forward, etc.) to the results of each study and discussed their significance.

The authors are advised not only to pay attention to the percentages but also the number of patietns involved. In the Ball study, for instance, 24% completed the exercise programme. With an original number of included patients of 37, this suggests that the analysis on weight loss is based on 9 patients. Is that is correct, it should be mentioned. If it is incorrect, the reader needs guidance on how to read the percentages in a correct way.

We have added numbers with percentages where needed.

Clinical relevance. A paragraph (or two) on the clinical relevance of the outcome of their analysis is missing. I do not think it needs arguing that this needs to be remedied.

We discuss clinical relevance in the second, third, fourth, fifth, and eighth paragraphs of the discussion.

Once again, thank you for taking the time to review this paper and we hope that all your comments have been addressed to your satisfaction.

Yours Sincerely,

Dr. Jorge Zimbron BSc, MBBS, MRCPsych, MPhil Corresponding Author

A systematic review and meta-analysis of randomised controlled trials of treatments for clozapine-induced obesity and metabolic syndrome

Jorge Zimbron,^{a,b*} Golam M Khandaker,^{a,b*} Chiara Toschi,^c Peter B Jones,^a Emilio Fernandez-Egea ^{a,b,d}

^a Department of Psychiatry, University of Cambridge, UK.

^b Elizabeth House, Fulbourn Hospital, Fulbourn, Cambridge, CB21 5EF, UK.

^c Department of Neuropsychiatry, University College London, Gower Street, London, WC1E 6BT, UK.

d Behavioural and Clinical Neuroscience Institute (BCNI), University of Cambridge.

* Joint first authors

Corresponding author: Dr. Jorge Zimbron

Elizabeth House, Fulbourn Hospital, Fulbourn, Cambridge, CB21 5EF

Tel: +44(0)1223 218832; E-mail: jz308@cam.ac.uk

Abstract:

Objective: To carry out a systematic review and meta-analysis of pharmacological and nonpharmacological treatments for clozapine-induced obesity or metabolic syndrome.

Methods: Two researchers independently searched PubMed and Embase for randomised controlled trials (RCTs) of treatments for clozapine-induced obesity or metabolic syndrome. All other types of studies were excluded. We only included RCTs where more than 50% of participants were taking clozapine.

Results: We identified 15 RCTs. Effective pharmacological treatments for clozapine-induced obesity and metabolic syndrome include metformin, aripiprazole, and Orlistat (in men only). Meta-analysis of three studies showed a robust effect of metformin in reducing body mass index and waist circumference but no effects on blood glucose, triglyceride levels, or HDL levels. In addition, there is limited evidence for combined calorie restriction and exercise as a non-pharmacological alternative for the treatment of clozapine-induced obesity, but only in an in-patient setting. Rosiglitazone, topiramate, sibutramine, phenylpropanolamine, modafinil, and atomoxetine have not shown to be beneficial, despite reports of efficacy in other populations.

Conclusion: Randomised-controlled trial data support the use of metformin, aripiprazole, and Orlistat (in men only) for treating clozapine-induced obesity. Calorie restriction in combination with an exercise programme may be effective as a non-pharmacological alternative. Findings from trials in different populations should not be extrapolated to people being treated with clozapine. Further trials focusing on clozapine-induced obesity and metabolic syndrome are needed.

Keywords: schizophrenia, clozapine, metabolic syndrome, treatment, meta-analysis

Abbreviations: BMI: Body mass index; CHAOS: Coronary artery disease, hypertension, atherosclerosis, obesity, and stroke; HbA1c: Glycosylated haemoglobin; HDL: High-density lipoprotein; Kg: kilogram; LDL: Low-density lipoprotein; RCT: Randomised controlled trial; VLDL: Very-low-density lipoprotein.

1 Introduction

Average life expectancy in people with schizophrenia is about 20 years shorter than the general population – this difference is largely attributed to increased mortality from chronic physical conditions such as heart disease and diabetes mellitus (Saha et al., 2007). Cardiometabolic complications such as weight gain, obesity, metabolic syndrome and diabetes mellitus are well recognized side effects of antipsychotics particularly the atypicals which are widely used today (De Hert et al., 2011).

Clozapine is generally regarded as the most efficacious antipsychotic drug (Leucht et al., 2013), but has been associated with the highest risk for developing obesity and metabolic complications compared with other atypical antipsychotics (Allison et al., 1999; Bodén et al., 2013; Gianfrancesco et al., 2002). It is estimated that the prevalence of metabolic syndrome in long-term clozapine users ranges from 28 to 45% (Bai et al., 2011; Bodén et al., 2013).

Clozapine has affinities for many receptors from multiple neurotransmitter systems. These include the dopamine (D1 – D5), serotonin (5-HT1A/1D, 5-HT2A/2C, 5-HT3, 5-HT6, and 5-HT7), histaminergic (H1 – H3), muscarinic (M1 – 5), adrenergic (α 1-2 and β 1-3), and GABAA receptors (Meltzer, 1994). The difference in the receptor binding profiles of different antipsychotics is thought to account for the different weight gain liabilities associated with them (Reynolds and Kirk, 2010). The weight gain induced by clozapine is highly variable and a twin study by Theisen and colleagues has shown that it is more highly correlated in monozygotic twins than in siblings, suggesting that genetic factors may play a major role (Theisen et al., 2005). More than 200 genes or markers have been linked to human obesity and many of them could be important in clozapine-induced obesity (Basile et al., 2001).

It has been hypothesised that clozapine causes obesity via its actions on the serotonergic and histaminergic systems. Rat studies have shown that 5-HT1A agonists and 5-HT2C/2A antagonists cause a marked increase in feeding (Yamada et al., 1996). Clozapine is a potent 5-HT2C/2A antagonist and a 5-HT1A partial agonist. H1 antagonism is known to be associated with increased feeding and weight gain, and antipsychotics with a high propensity for weight gain, like clozapine, have strong affinities for the H1 receptor (Wirshing et al., 1999). Two meta-analyses (De Luca et al., 2007; Sicard et al., 2010) have linked polymorphisms in the serotonergic system to clozapine-induced obesity, making it the most robust pharmacogenetic mechanism to date that could explain some of the variation in weight gain amongst these patients. Despite the evidence, it must be noted that some studies have not found such association(Basile et al., 2001; Rietschel et al., 1997; Yevtushenko et al., 2007). Results in studies looking at the histaminergic system have shown positive (Vehof et al., 2011) and negative (Hong et al., 2002) findings. Reviews of the literature (Basile et al., 2001; Lett et al., 2012; Müller et al., 2004; Reynolds, 2012) highlight many other targets that have been investigated in order to try to explain the variation in weight gain seen in people taking clozapine. The results of this research provide clues to the mechanisms behind clozapineinduced weight gain, but our understanding of this complex phenomenon is still limited and further research is warranted.

Clozapine is the gold standard for managing treatment-resistant schizophrenia, which comprises approximately 25% of all patients with this condition (Brenner et al., 1990). Clozapine is the only antipsychotic approved by the US Food and Drug Administration (FDA) for treatment-resistant schizophrenia (Novartis, 2002). Similarly, the UK national institute for health and care excellence (NICE) recommends clozapine as the treatment of choice for patients who do not respond to two antipsychotics (NICE, 2014). Clinicians, therefore, are faced with a difficult choice between efficacy and long-term cardiometabolic complications when choosing clozapine.

We present a systematic review and meta-analysis of pharmacological and nonpharmacological treatments for clozapine-induced obesity and metabolic syndrome. Previous reviews have considered the effect of weight loss treatments for patients who take antipsychotics (Faulkner et al., 2007, 2003; Maayan et al., 2010), but these have included studies of various different antipsychotics. Different antipsychotics have very different effects on weight gain and metabolic risk (Leucht et al., 2013), so there is a need to focus on particular antipsychotics in order to reduce heterogeneity. Given the different mechanisms of action of different antipsychotics, and their different metabolic effects, it is reasonable to suggest that treatments that may work with one antipsychotic, may not work with another. Whitney and colleagues have focused on clozapine (Whitney et al., 2015), but the review presented here is distinct in two ways. We report an up-to-date, systematic review and a meta-analysis (for metformin) of randomised controlled trials (RCTs) of pharmacological and other treatments for clozapine induced obesity and metabolic syndrome.

2 METHODS

2.1 Search Strategy

The PubMed and Embase electronic databases were searched from their inception until the 30th July, 2015 for all studies (without any filters) involving the management of obesity or metabolic syndrome in people taking clozapine using the following search terms: (clozapine OR norclozapine OR clozaril OR gen-clozapine OR analeptic OR leponex OR fazaclo OR froidir OR denzapine OR zaponex OR klozapol OR clopine) AND (obesity OR (weight AND gain) OR (high AND BMI) OR overweight OR obese OR (metabolic AND syndrome) OR (syndrome AND X) OR (cardiometabolic AND syndrome) OR (Reaven's AND syndrome)

OR CHAOS) AND (treatment OR programme OR management OR manage OR managing OR therapy OR diet OR regimen OR intervention OR trial OR (randomised AND controlled)). An automated search alerted the authors (JZ & CT) by email with any new articles published matching the search terms, which was in use up until December 2015. No further suitable articles were identified in this way. Reference lists of included studies and relevant review articles were hand searched. Two studies were added from this process (Fan et al., 2013; Henderson et al., 2011).

2.2 Study selection

Double-blind RCTs of interventions to address clozapine-induced obesity or metabolic syndrome were selected. Additionally, RCTs where blinding was not possible due to the nature of the treatment involved were also included. Studies where some participants were on other antipsychotics were included, provided that clozapine was prescribed to the majority (>50%) of the study participants and that separate analyses by antipsychotic type were conducted. Case reports, case series, and non-randomised trials were excluded.

2.3 Data extraction

Two researchers (JZ, CT) carried out the literature search, examined search results, applied selection criteria, and selected suitable articles independently by going through all titles and abstracts. A list was compiled after discussing potential articles for the review and the full text for each article was obtained. Any exclusion after this point was discussed on a case-by-case basis.

2.4 Quality assessment of selected studies:

All the studies included in this review were assessed for quality using the "Consolidated Standards of Reporting Trials (CONSORT) statement" checklist (Schulz et al., 2010). There are 25 items on the checklist, but some are subdivided into further items, giving a total

maximum of 37 standards (not all of which are applicable to every study). We calculated a quality score for each study, which is the percentage of total applicable standards met by each study.

2.5 Data Synthesis for Meta-Analysis

Quantitative meta-analysis combined the outcomes of body mass index (BMI), waist circumference, serum glucose, high density lipoprotein (HDL) cholesterol, and triglycerides from three available trials of metformin as the active treatment (Carrizo et al., 2009; Chen et al., 2013; Hebrani et al., 2015). For each outcome, first we calculated mean change-frombaseline and its standard deviation (SD) for metformin and placebo groups at the end of follow-up. Then we calculated mean difference and 95% confidence intervals of mean change-from-baseline between groups, which were combined using fixed effect metaanalysis. Studies were weighted using inverse variance method. Heterogeneity between study samples was assessed using Chi-squared test. The I^2 statistic was calculated to express the fraction of variation between studies that was due to heterogeneity (Higgins et al., 2003). Because the length of follow-up varied between trials, we used measurements that were taken sufficiently close to each other between studies (Carrizo et al at 14 weeks; Chen et al and Hebrani et al at 16 weeks). When SD for mean change-from-baseline was not reported we used the values for the same outcome measure from other studies in the review. This approach is appropriate because the methods for measuring the main outcomes (BMI and waist circumference) were similar between studies, and so was the duration of follow-up. Meta-analysis was carried out using the software RevMan, version 5.3, freely available from the Cochrane collaboration database (Cochrane Informatics & Knowledge Management Department, 2015).

3 RESULTS

Figure 1 summarises the study selection process for this systematic review. The electronic database search yielded 2,370 articles. Twelve other articles were identified from a manual search. Screening of titles and abstracts identified 44 potentially suitable articles for the review, of which 29 were subsequently discarded after examination of full text versions (see online supplementary table for excluded studies).

[figure 1 here]

Fifteen studies met the selection criteria. These can be broadly divided into research looking at pharmacological, non-pharmacological, and combination of both pharmacological and non-pharmacological treatments. The key interventions and findings of these studies are summarised in Table 1.

3.1 Pharmacological Treatments

3.1.1 Meta-analysis of RCTs of Metformin

Three RCTs examined metformin as a sole treatment for clozapine-induced obesity and metabolic syndrome (Carrizo et al., 2009; Chen et al., 2013; Hebrani et al., 2015). These studies carried out a completer analysis of the data. Chen and colleagues did not report any participants failing to complete the study (Chen et al., 2013). Carrizo and colleagues reported that 7 participants (23%) in the treatment group did not complete the trial (Carrizo et al., 2009). Hebrani and colleagues had a large drop-out rate with 11 participants (37%) stopping the intervention, although 12 participants (40%) in the placebo group also failed to complete the study (Hebrani et al., 2015).

Metformin is an effective and widely used treatment for diabetes mellitus. It is a biguanide with antihyperglycaemic effects and is the most studied pharmacological agent for treating obesity and metabolic syndrome caused by antipsychotics in general (Fiedorowicz et al.,

2012). It lowers both basal and postprandial plasma glucose, but it does not stimulate insulin secretion and, hence, does not produce hypoglycaemia.

3.1.1.1 Effect on BMI and Waist Circumference

Data on BMI and waist circumference were available from all three RCTs, totalling 71 participants in the metformin group and 75 participants in the placebo group. Metformin treatment was associated significant reductions in BMI and waist circumference (Figure 2, panels A & B). At the end of follow-up average BMI was about 1-point lower in the metformin group compared with the placebo group; mean difference -0.89 (95% CI, -1.20, - 0.58); P<0.0001. There was no evidence for significant heterogeneity between studies (P=0.42; I^2 =0%). Similarly, at the end of follow-up average waist circumference was about 2cms lower in the metformin group compared with the placebo group; mean difference -1.69 (95% CI, -2.84, -0.54); P=0.004. Again, no evidence for significant heterogeneity was found between studies (P=0.57; I^2 =0%).

[Figure 2, Panels A-B]

3.1.1.2 Effect on Blood Glucose and Lipids

No significant difference between metformin and placebo groups was observed for blood glucose, HDL cholesterol and triglyceride levels (Figure 2, panels C-E).

[Figure 2, Panels C-E]

3.1.2 Rosiglitazone

Rosiglitazone is used in monotherapy or combination therapy in patients with diabetes mellitus. It works at the transcription factor level in cells that metabolise glucose and fat, with the net effect of lowering fasting and post-prandial blood glucose levels and HbA1c levels, without causing hypoglycaemia (Yki-Järvinen, 2004). Henderson and colleagues (Henderson

et al., 2009) looked at the effect of rosiglitazone in a small group of participants (n=18) who were treated for 8 weeks. They found no difference in weight, BMI, waist circumference, waist-hip ratio, or body fat percentage between groups, but there was some evidence of a reduction in low-density lipoprotein (LDL) (effect size = 0.30; p = 0.04) in the treatment group.

3.1.3 Modafinil

Henderson and colleagues (Henderson et al., 2011) conducted a secondary analysis of a study (Freudenreich et al., 2009) looking at the effect of modafinil treatment for 8 weeks on weight gain, glucose, lipid metabolism, and diet. They found no significant differences between groups in terms of blood pressure, weight, BMI, glucose, insulin resistance, or lipid metabolism at the end of follow up.

3.1.4 Orlistat

Orlistat, a lipase inhibitor that reduces fat absorption from the intestines (Lucas and Kaplan-Machlis, 2001), is the only pharmacological treatment available that is not absorbed into the central nervous system.

Joffe and colleagues (Joffe et al., 2008) conducted a RCT looking at the effects of Orlistat on weight, fasting glucose, and blood lipids in a group of 63 patients being treated with clozapine (n = 50 [79%]) or olanzapine (n = 13 [11%]). The drop-out rates in this study were considerable with 7 patients in the treatment group (23%) and 7 in the placebo group (22%) failing to complete the study, but the researchers used intention-to-treat analyses to interpret the data. After 16 weeks, the only difference they found was a 2.3kg mean weight loss in men treated with Orlistat, but not in women. Five people (16.1%) were classified as 'responders' (>5% weight loss) in the treatment group vs. 2 (6.3%) in the placebo group, but the differences were not statistically significant (Fisher exact test, p = 0.26). The amount of

weight loss seen is similar to that in trials of Orlistat in the non-psychiatric population (Padwal et al., 2004). Diarrhoea was the main reason for discontinuation of Orlistat (4 patients). In a subsequent publication of the same trial (Tchoukhine et al., 2011), they analysed the effects of administering Orlistat for a further 16 weeks to participants who completed the initial trial, but no additional benefit was found.

3.1.5 Topiramate

We found three trials looking at the effects on psychotic symptoms of adding the anticonvulsant topiramate to clozapine treatment (Afshar et al., 2009; Behdani et al., 2011; Muscatello et al., 2011). Weight loss was not the primary outcome and was simply highlighted as a side effect, hence only limited data is available and meta-analysis was not possible. Afshar and colleagues (Afshar et al., 2009) conducted an 8 week, double-blind, placebo controlled, randomised trial (n=32) where there was no effect of topiramate (300mg/day) on BMI observed. A significantly greater proportion of people in the topiramate group reported "weight loss" when compared with those given placebo (37.5% vs. 6.2% [p \leq 0.05]), although the amount of weight loss was not defined. No further information is available from the study.

The study of Muscatello and colleagues (Muscatello et al., 2011) mentions a 1kg difference in the topiramate group (200mg/day) after 24 weeks of treatment. The weight difference in the placebo group is not reported and the weight loss observed was not found to be statistically significant (p = 0.236).

Finally, Behdani and colleagues (Behdani et al., 2011) conducted a 17 week trial of augmenting clozapine with topiramate (200 - 300mg/day). They report that 15% (n= 6) of the topiramate group experienced 'weight loss' in comparison with 0% of the placebo group. Statistical analyses were not carried out and 'weight loss' is not defined.

3.1.6 Sibutramine

Sibutramine was introduced to the US in 1997 as a weight loss agent. It affects serotonin and noradrenaline re-uptake, and its hypophagic effect is thought to be mediated by activation of the 5-HT2C receptor. It has been withdrawn following evidence that it increases the risk of cardiovascular complications (European Medicines Agency, 2010). Following a trial showing sibutramine is effective for weight loss in olanzapine treated patients (Henderson et al., 2005), Henderson and colleagues carried out a 12 week, double-blind, placebo-controlled, randomised trial in 21 patients on clozapine (Henderson et al., 2007). They looked at changes from baseline in body weight, BMI, waist circumference, glucose, HbA1c, blood lipids, Positive and Negative Syndrome Scale (PANSS) scores, blood pressure, and heart rate, but found no significant difference on any these measures between groups.

3.1.7 Phenylpropanolamine

Phenylpropanolamine is an α 1-agonist thought to act as an appetite suppressant by augmenting noradrenergic neurotransmission, which used to be sold over-the-counter as a treatment for obesity until it was discovered that it increases the risk of haemorrhagic stroke in women (Kernan et al., 2000). Borovicka and colleagues (Borovicka et al., 2002) carried out the only double-blind, RCT with this agent in 16 people taking clozapine. After 12 weeks, no difference was found between the treatment and the placebo group in terms of weight, glucose, HbA1c, or cholesterol levels.

3.1.8 Aripiprazole

We identified two studies of Aripiprazole, which were not meta-analysed due to differences in methods and duration of follow up. Fleischhacker and colleagues conducted a large, multicentre study (n=207), to evaluate the effects of adding aripiprazole to clozapine (Fleischhacker et al., 2010). In a last observation carried forward analysis, they found that aripiprazole reduced weight (mean treatment difference of -2.15 kg), BMI (-0.8 kg/m²), LDL cholesterol (-10.3 mg/dL), and waist circumference (-2.0 cm) after a treatment period of 16 weeks. There was no difference in PANSS scores between the treatment group and controls, but there were some improvements in the Clinical Global Impression (CGI) scale and in the Impressions and Investigator's Assessment questionnaire in the treatment group. In the placebo group 6 (6%) patients failed to complete the study and there were 11 (10%) dropouts in those receiving aripiprazole, with 5 (5%) due to adverse events. Some of their results are supported by a more recent trial (n = 30) by Fan and colleagues (Fan et al., 2013). They looked at the effects of adding 15mg of aripiprazole to patients on clozapine for a period of 8 weeks. The treatment group showed significant reductions in plasma LDL levels, improved glucose effectiveness as measured by the frequently sampled intravenous glucose tolerance test, as well as a significant reduction in lean mass (-1.1 \pm 1.6kg vs 0.6 \pm 1.6kg in placebo) as measured by whole-body dual-energy X-ray absorptiometry. There were similar proportions of drop-outs in both arms of the study (4 in the placebo (22%) and 4 (20%) in the treatment group). It is not specified whether some of their data was used in the analysis or not.

3.2 Non-Pharmacological treatments

3.2.1 Calorie restriction and exercise

Wu and colleagues (Wu et al., 2007) carried out a 6 month RCT of exercise and calorie restriction versus treatment as usual in 53 inpatients with schizophrenia taking clozapine. The exercise component was designed to fit the hospital environment, and it consisted of three days per week of level walking (1.62km or ~40 minutes) together with walking up 231 stairs and down 330 stairs for 20 minutes under supervision (exercise energy expenditure per week = 600 - 750kcal). Dietary control consisted of 1300 - 1500kcal/day for women and 1600-1800kcal/day for men. The treatment group had reductions in BMI (- 1.59kg/m2), body weight (-4.2kg), hip (-3.3cm) and waist circumference (-3.3cm) after 6 months. They also had lower levels of triglycerides, insulin, and cortisol. No group differences were found in

glucose and cholesterol levels. There were no drop-outs in the treatment group and only 3 (11%) in the control group.

3.3 Combination treatments

3.3.1 Atomoxetine and Weight Watcher's Programme

Atomoxetine is a selective norepinephrine reuptake inhibitor used in attention deficit hyperactivity disorder, which has been found to have appetite suppressant properties (Spencer et al., 1998). It has been postulated to improve cognitive impairments in schizophrenia, although scientific evidence for this idea is lacking (Friedman et al., 2008). In a 24 week double-blind randomised controlled trial (n=37), Ball and colleagues (Ball et al., 2011) tested whether atomoxetine could help achieve weight loss in clozapine (52% of sample) and olanzapine treated patients. All participants also undertook a 10 week 'Weight Watchers' programme (a weight loss programme mainly used in the US, UK, Ireland and Australia) which involved diet and exercise. No significant differences were found with regards to weight loss, LDL, HDL, triglycerides, very-low-density lipoprotein (VLDL), cognitive measures, or symptomatology between groups. Of interest, only 9 (24%) participants (6 on placebo and 3 on atomoxetine) who completed the study were adherent to the exercise programme, but the amount of weight loss they experienced ranged from <3% to 14% of their study baseline weight.

[Table 1 about here]

4 Discussion

Few RCTs looking at treatments for obesity and metabolic syndrome caused by clozapine are available. Our results suggest that adjuvant treatment with metformin, aripiprazole or Orlistat might be effective pharmacological strategies, albeit with limited clinical impact. The evidence on metformin in clozapine-treated patients suggests that its use is likely to have a small beneficial effect with regards to body weight, blood lipids, and insulin levels. This is thought to be caused by its effects in enhancing the glycaemic control effects of insulin, antagonising glucagon, and suppressing gluconeogenesis and glycogenolysis (Wiernsperger and Bailey, 1999). Given the short duration of the follow-ups (6 months or less), it is not clear as to whether these changes eventually translate to clinically significant effects. One of the problems is that benefits seem to stop once metformin is withdrawn (Chen et al., 2013), therefore, treatment is likely to be required for life. Adverse effects can also occur and these resulted in 6 (20%) of the participants from one study discontinuing the drug (Hebrani et al., 2015). Metformin is also contraindicated in patients with ketosis-prone diabetes and underlying renal, hepatic, or cardiopulmonary disease (Wang et al., 2012).

Aripiprazole appears to be the only other agent with good evidence against obesity and metabolic syndrome induced by clozapine (Fan et al., 2013; Fleischhacker et al., 2010). Its effects on weight and cholesterol reduction are thought to be due to its partial agonist effects on 5-HT1A receptors and agonist effects on 5-HT2C receptors (Fan et al., 2013). Potential candidates need to be warned about the possibility of side effects, such as akathisia, which were observed in some study participants and accounted for nearly half of the drop-outs. It is still unclear whether any benefits continue after 7 months.

The results on rosiglitazone (Henderson et al., 2009), topiramate (Afshar et al., 2009), modafinil (Henderson et al., 2011), sibutramine (Henderson et al., 2007), phenylpropanolamine (Borovicka et al., 2002), and atomoxetine (Ball et al., 2011) are disappointing. The effects of Orlistat in body weight appear to be small, limited to men, with no further benefit after 16 weeks of use. Some participants also developed diarrhoea, which led to discontinuation of the treatment (Joffe et al., 2008). Some studies argue that the lack of effect in these agents may be due to a small sample size; however, even if larger samples managed to show statistical significance, the magnitude of the effects of these drugs in body weight and features of metabolic syndrome would still be small and unlikely to be of much clinical significance.

The effects of calorie restriction and exercise appear to be at least as good, if not better, than those of metformin and aripiprazole (Ball et al., 2011; Wu et al., 2007). The study by Wu and colleagues produced the best results, but the Chinese participants were all long-term inpatients under close scrutiny. They achieved a 90% completion rate in their six-month exercise programme without any significant incentives. In the UK, the median length of admission is 15 days and only 9.2% of patients are admitted for longer than 90 days (Thompson et al., 2004). Achieving that level of commitment in the community would be difficult, as can be seen in the US-based study by Ball and colleagues, where only 9 (24%) of participants completed the exercise programme, despite provision of free transport to the exercise sessions and incentives in the form of tokens that could be used to buy prizes at the end of the study. Nevertheless, every participant that finished the programme lost a substantial (\sim 3 – 15.9kg) amount of weight (Ball et al., 2011).

This review shows that treatments that have been successful in 'atypical' antipsychotics can fail when tested in people taking clozapine. Positive weight loss trials with topiramate in people taking atypical antipsychotics (Ko et al., 2005) were not replicated in people treated with clozapine (Afshar et al., 2009). A positive trial of sibutramine in people taking olanzapine (Henderson et al., 2005) did not translate to clozapine (Henderson et al., 2007). A trial suggestive of modafinil having an impact in cholesterol levels of people treated with 'atypical antipsychotics' (Sudhakar et al., 2008) was not replicated in clozapine-treated patients (Henderson et al., 2011). The same applies for medication found to be helpful in the general population, as can be seen in the failure of phenylpropanolamine (Borovicka et al., 2002) and sibutramine (Henderson et al., 2007) in clozapine patients. The lack of an effect of these agents on clozapine-treated individuals may be due to different weight gain mechanisms given the different receptor affinities of clozapine.

Limiting the inclusion criteria of this review to randomised controlled trials favoured the inclusion of a small number of studies with a low risk of bias over a greater number of studies that would have been available, had other types of studies been considered. Given that clozapine has been continuously used for over 25 years, it was expected that a larger number of randomised controlled trials would have been carried out, but, unfortunately, this was not the case. The exclusion of all other types of evidence such as case reports and observational studies was done to try to eliminate bias. The limited information available on the topic, however, means that useful information may still be obtained from lower levels of evidence and the reader should consider looking at those studies that were excluded, as well as looking at more general reviews (Faulkner et al., 2007, 2003; Maayan et al., 2010; Whitney et al., 2015), in order to obtain a broader view of the evidence.

We conclude that there is evidence for pharmacological and non-pharmacological interventions that can help with the metabolic complications of clozapine treatment. The benefits of pharmacological interventions have to be weighed against potential side-effects and non-pharmacological alternatives can be effective but difficult to implement in community settings. The limited impact of all these interventions on clozapine-induced metabolic syndrome highlights the need for further research in this field.

5 Author Disclosure

5.1 Funding body agreements and policies

5.2 Contributors

JZ & EF designed the study and its protocol. JZ and CT carried out the literature search and data extraction. JZ, CT, and GK carried out the quality assessment of selected studies. GK carried out the meta-analysis. JZ wrote the first manuscript draft and all authors contributed to and have approved the final manuscript.

5.3 Conflict of interest

PBJ declares that, pro bono, he chaired an expert advisory group on early psychosis convened by the Otsuka-Lundbeck Alliance in December 2015. All other authors declare that they have no conflicts of interest.

5.4 Acknowledgements

6 References

- Afshar, H., Roohafza, H., Mousavi, G., Golchin, S., Toghianifar, N., Sadeghi, M., Talaei, M., 2009. Topiramate add-on treatment in schizophrenia: a randomised, double-blind, placebo-controlled clinical trial. J. Psychopharmacol. (Oxford) 23, 157–162. doi:10.1177/0269881108089816
- Allison, D.B., Mentore, J.L., Heo, M., Chandler, L.P., Cappelleri, J.C., Infante, M.C., Weiden, P.J., 1999. Antipsychotic-induced weight gain: a comprehensive research synthesis. Am J Psychiatry 156, 1686– 1696.
- Bai, Y.M., Lin, C.-C., Chen, J.-Y., Chen, T.T., Su, T.-P., Chou, P., 2011. Association of weight gain and metabolic syndrome in patients taking clozapine: an 8-year cohort study. J Clin Psychiatry 72, 751–756. doi:10.4088/JCP.09m05402yel
- Ball, M.P., Warren, K.R., Feldman, S., McMahon, R.P., Kelly, D.L., Buchanan, R.W., 2011. Placebo-controlled trial of atomoxetine for weight reduction in people with schizophrenia treated with clozapine or olanzapine. Clin Schizophr Relat Psychoses 5, 17–25. doi:10.3371/CSRP.5.1.3
- Basile, V.S., Masellis, M., McIntyre, R.S., Meltzer, H.Y., Lieberman, J.A., Kennedy, J.L., 2001. Genetic dissection of atypical antipsychotic-induced weight gain: novel preliminary data on the pharmacogenetic puzzle. J Clin Psychiatry 62 Suppl 23, 45–66.
- Behdani, F., Hebrani, P., Rezaei Ardani, A., Rafee, E., 2011. Effect of topiramate augmentation in chronic schizophrenia: a placebo-controlled trial. Arch Iran Med 14, 270–275. doi:0011144/AIM.009
- Bodén, R., Edman, G., Reutfors, J., Ostenson, C.-G., Osby, U., 2013. A comparison of cardiovascular risk factors for ten antipsychotic drugs in clinical practice. Neuropsychiatr Dis Treat 9, 371–377. doi:10.2147/NDT.S40554
- Borovicka, M.C., Fuller, M.A., Konicki, P.E., White, J.C., Steele, V.M., Jaskiw, G.E., 2002. Phenylpropanolamine appears not to promote weight loss in patients with schizophrenia who have gained weight during clozapine treatment. J Clin Psychiatry 63, 345–348.
- Brenner, H.D., Dencker, S.J., Goldstein, M.J., Hubbard, J.W., Keegan, D.L., Kruger, G., Kulhanek, F., Liberman, R.P., Malm, U., Midha, K.K., 1990. At Issue: Defining Treatment Refractoriness in Schizophrenia. Schizophr Bull 16, 551–561. doi:10.1093/schbul/16.4.551
- Carrizo, E., Fernández, V., Connell, L., Sandia, I., Prieto, D., Mogollón, J., Valbuena, D., Fernández, I., de Baptista, E.A., Baptista, T., 2009. Extended release metformin for metabolic control assistance during prolonged clozapine administration: a 14 week, double-blind, parallel group, placebo-controlled study. Schizophr. Res. 113, 19–26. doi:10.1016/j.schres.2009.05.007
- Chen, C.-H., Huang, M.-C., Kao, C.-F., Lin, S.-K., Kuo, P.-H., Chiu, C.-C., Lu, M.-L., 2013. Effects of adjunctive metformin on metabolic traits in nondiabetic clozapine-treated patients with schizophrenia and the effect of metformin discontinuation on body weight: a 24-week, randomized, double-blind, placebocontrolled study. J Clin Psychiatry 74, e424–430. doi:10.4088/JCP.12m08186
- Cochrane Informatics & Knowledge Management Department, 2015. RevMan.
- De Hert, M., Detraux, J., van Winkel, R., Yu, W., Correll, C.U., 2011. Metabolic and cardiovascular adverse effects associated with antipsychotic drugs. Nat Rev Endocrinol 8, 114–126. doi:10.1038/nrendo.2011.156
- De Luca, V., Mueller, D.J., de Bartolomeis, A., Kennedy, J.L., 2007. Association of the HTR2C gene and antipsychotic induced weight gain: a meta-analysis. Int. J. Neuropsychopharmacol. 10, 697–704. doi:10.1017/S1461145707007547
- European Medicines Agency, 2010. Questions and answers on the suspension of medicines containing sibutramine.
- Fan, X., Borba, C.P.C., Copeland, P., Hayden, D., Freudenreich, O., Goff, D.C., Henderson, D.C., 2013. Metabolic effects of adjunctive aripiprazole in clozapine-treated patients with schizophrenia. Acta Psychiatr Scand 127, 217–226. doi:10.1111/acps.12009
- Faulkner, G., Cohn, T., Remington, G., 2007. Interventions to reduce weight gain in schizophrenia, in: Cochrane Database of Systematic Reviews. John Wiley & Sons, Ltd.
- Faulkner, G., Soundy, A.A., Lloyd, K., 2003. Schizophrenia and weight management: a systematic review of interventions to control weight. Acta Psychiatr Scand 108, 324–332.

- Fiedorowicz, J.G., Miller, D.D., Bishop, J.R., Calarge, C.A., Ellingrod, V.L., Haynes, W.G., 2012. Systematic Review and Meta-analysis of Pharmacological Interventions for Weight Gain from Antipsychotics and Mood Stabilizers. Curr Psychiatry Rev 8, 25–36. doi:10.2174/157340012798994867
- Fleischhacker, W.W., Heikkinen, M.E., Olié, J.-P., Landsberg, W., Dewaele, P., McQuade, R.D., Loze, J.-Y., Hennicken, D., Kerselaers, W., 2010. Effects of adjunctive treatment with aripiprazole on body weight and clinical efficacy in schizophrenia patients treated with clozapine: a randomized, double-blind, placebo-controlled trial. Int. J. Neuropsychopharmacol. 13, 1115–1125. doi:10.1017/S1461145710000490
- Freudenreich, O., Henderson, D.C., Macklin, E.A., Evins, A.E., Fan, X., Cather, C., Walsh, J.P., Goff, D.C., 2009. Modafinil for clozapine-treated schizophrenia patients: a double-blind, placebo-controlled pilot trial. J Clin Psychiatry 70, 1674–1680. doi:10.4088/JCP.08m04683
- Friedman, J.I., Carpenter, D., Lu, J., Fan, J., Tang, C.Y., White, L., Parrella, M., Bowler, S., Elbaz, Z., Flanagan, L., Harvey, P.D., 2008. A pilot study of adjunctive atomoxetine treatment to second-generation antipsychotics for cognitive impairment in schizophrenia. J Clin Psychopharmacol 28, 59–63. doi:10.1097/jcp.0b013e318161318f
- Gianfrancesco, F.D., Grogg, A.L., Mahmoud, R.A., Wang, R., Nasrallah, H.A., 2002. Differential effects of risperidone, olanzapine, clozapine, and conventional antipsychotics on type 2 diabetes: findings from a large health plan database. J Clin Psychiatry 63, 920–930.
- Hebrani, P., Manteghi, A.A., Behdani, F., Hessami, E., 2015. Double-blind, randomized, clinical trial of metformin as add-on treatment with clozapine in treatment of schizophrenia disorder. Journal of Research in Medical Sciences 20, 364–71.
- Henderson, D.C., Copeland, P.M., Daley, T.B., Borba, C.P., Cather, C., Nguyen, D.D., Louie, P.M., Evins, A.E., Freudenreich, O., Hayden, D., Goff, D.C., 2005. A double-blind, placebo-controlled trial of sibutramine for olanzapine-associated weight gain. Am J Psychiatry 162, 954–962. doi:10.1176/appi.ajp.162.5.954
- Henderson, D.C., Fan, X., Copeland, P.M., Borba, C.P., Daley, T.B., Nguyen, D.D., Zhang, H., Hayden, D., Freudenreich, O., Cather, C., Evins, A.E., Goff, D.C., 2007. A double-blind, placebo-controlled trial of sibutramine for clozapine-associated weight gain. Acta Psychiatr Scand 115, 101–105. doi:10.1111/j.1600-0447.2006.00855.x
- Henderson, D.C., Fan, X., Sharma, B., Copeland, P.M., Borba, C.P., Boxill, R., Freudenreich, O., Cather, C., Eden Evins, A., Goff, D.C., 2009. A double-blind, placebo-controlled trial of rosiglitazone for clozapineinduced glucose metabolism impairment in patients with schizophrenia. Acta Psychiatr Scand 119, 457–465. doi:10.1111/j.1600-0447.2008.01325.x
- Henderson, D.C., Freudenreich, O., Borba, C.P.C., Wang, X., Copeland, P.M., Macklin, E., Fan, X., Cather, C., Goff, D.C., 2011. Effects of modafinil on weight, glucose and lipid metabolism in clozapine-treated patients with schizophrenia. Schizophr. Res. 130, 53–56. doi:10.1016/j.schres.2011.04.009
- Higgins, J.P.T., Thompson, S.G., Deeks, J.J., Altman, D.G., 2003. Measuring inconsistency in meta-analyses. BMJ 327, 557–560. doi:10.1136/bmj.327.7414.557
- Hong, C.-J., Lin, C.-H., Yu, Y.W.-Y., Chang, S.-C., Wang, S.-Y., Tsai, S.-J., 2002. Genetic variant of the histamine-1 receptor (glu349asp) and body weight change during clozapine treatment. Psychiatr. Genet. 12, 169– 171.
- Joffe, G., Takala, P., Tchoukhine, E., Hakko, H., Raidma, M., Putkonen, H., Eronen, M., Räsänen, P., 2008. Orlistat in clozapine- or olanzapine-treated patients with overweight or obesity: a 16-week randomized, double-blind, placebo-controlled trial. J Clin Psychiatry 69, 706–711.
- Kernan, W.N., Viscoli, C.M., Brass, L.M., Broderick, J.P., Brott, T., Feldmann, E., Morgenstern, L.B., Wilterdink, J.L., Horwitz, R.I., 2000. Phenylpropanolamine and the Risk of Hemorrhagic Stroke. New England Journal of Medicine 343, 1826–1832. doi:10.1056/NEJM200012213432501
- Ko, Y.-H., Joe, S.-H., Jung, I.-K., Kim, S.-H., 2005. Topiramate as an adjuvant treatment with atypical antipsychotics in schizophrenic patients experiencing weight gain. Clin Neuropharmacol 28, 169–175.
- Lett, T.A.P., Wallace, T.J.M., Chowdhury, N.I., Tiwari, A.K., Kennedy, J.L., Müller, D.J., 2012. Pharmacogenetics of antipsychotic-induced weight gain: review and clinical implications. Mol. Psychiatry 17, 242–266. doi:10.1038/mp.2011.109
- Leucht, S., Cipriani, A., Spineli, L., Mavridis, D., Orey, D., Richter, F., Samara, M., Barbui, C., Engel, R.R., Geddes, J.R., Kissling, W., Stapf, M.P., Lässig, B., Salanti, G., Davis, J.M., 2013. Comparative efficacy and tolerability of 15 antipsychotic drugs in schizophrenia: a multiple-treatments meta-analysis. Lancet 382, 951–962. doi:10.1016/S0140-6736(13)60733-3
- Lucas, K.H., Kaplan-Machlis, B., 2001. Orlistat--a novel weight loss therapy. Ann Pharmacother 35, 314–328.

- Maayan, L., Vakhrusheva, J., Correll, C.U., 2010. Effectiveness of medications used to attenuate antipsychoticrelated weight gain and metabolic abnormalities: a systematic review and meta-analysis. Neuropsychopharmacology 35, 1520–1530. doi:10.1038/npp.2010.21
- Müller, D.J., Muglia, P., Fortune, T., Kennedy, J.L., 2004. Pharmacogenetics of antipsychotic-induced weight gain. Pharmacological Research, Trends in pharmacogenomics 49, 309–329. doi:10.1016/j.phrs.2003.05.001
- Muscatello, M.R.A., Bruno, A., Pandolfo, G., Micò, U., Bellinghieri, P.M., Scimeca, G., Cacciola, M., Campolo, D., Settineri, S., Zoccali, R., 2011. Topiramate augmentation of clozapine in schizophrenia: a double-blind, placebo-controlled study. J. Psychopharmacol. (Oxford) 25, 667–674. doi:10.1177/0269881110372548
- NICE, 2014. CG178 Psychosis and schizophrenia in adults: NICE guideline [WWW Document]. NICE. URL http://www.nice.org.uk/ (accessed 6.12.14).
- Novartis, 2002. Clozaril. Summary of product characteristics for the FDA.
- Padwal, R., Li, S.K., Lau, D.C.W., 2004. Long-term pharmacotherapy for obesity and overweight. Cochrane Database Syst Rev CD004094. doi:10.1002/14651858.CD004094.pub2
- Reynolds, G.P., 2012. Pharmacogenetic Aspects of Antipsychotic Drug-induced Weight Gain A Critical Review. Clin Psychopharmacol Neurosci 10, 71–77. doi:10.9758/cpn.2012.10.2.71
- Reynolds, G.P., Kirk, S.L., 2010. Metabolic side effects of antipsychotic drug treatment--pharmacological mechanisms. Pharmacol. Ther. 125, 169–179. doi:10.1016/j.pharmthera.2009.10.010
- Rietschel, M., Naber, D., Fimmers, R., Möller, H.J., Propping, P., Nöthen, M.M., 1997. Efficacy and side-effects of clozapine not associated with variation in the 5-HT2C receptor. Neuroreport 8, 1999–2003.
- Saha, S., Chant, D., McGrath, J., 2007. A systematic review of mortality in schizophrenia: is the differential mortality gap worsening over time? Arch. Gen. Psychiatry 64, 1123–1131. doi:10.1001/archpsyc.64.10.1123
- Schulz, K.F., Altman, D.G., Moher, D., for the CONSORT Group, 2010. CONSORT 2010 Statement: Updated Guidelines for Reporting Parallel Group Randomised Trials. PLoS Med 7, e1000251. doi:10.1371/journal.pmed.1000251
- Sicard, M.N., Zai, C.C., Tiwari, A.K., Souza, R.P., Meltzer, H.Y., Lieberman, J.A., Kennedy, J.L., Müller, D.J., 2010. Polymorphisms of the HTR2C gene and antipsychotic-induced weight gain: an update and metaanalysis. Pharmacogenomics 11, 1561–1571. doi:10.2217/pgs.10.123
- Spencer, T., Biederman, J., Wilens, T., Prince, J., Hatch, M., Jones, J., Harding, M., Faraone, S.V., Seidman, L., 1998. Effectiveness and tolerability of tomoxetine in adults with attention deficit hyperactivity disorder. Am J Psychiatry 155, 693–695.
- Sudhakar, T., Rao, Gp., Prasuna, Pl., Vijay Sagar, Kj., 2008. Study of effects of modafinil add-on therapy on excessive day time drowsiness and weight gain in patients on atypical antipsychotics. Indian Journal of Psychological Medicine 30, 24. doi:10.4103/0253-7176.43131
- Tchoukhine, E., Takala, P., Hakko, H., Raidma, M., Putkonen, H., Rasanen, P., Terevnikov, V., Stenberg, J.H., Eronen, M., Joffe, G., 2011. Orlistat in Clozapine- or Olanzapine-Treated Patients With Overweight or Obesity: A 16-Week Open-Label Extension Phase and Both Phases of a Randomized Controlled Trial. Journal of Clinical Psychiatry 72, 326–330. doi:Article
- Theisen, F.M., Gebhardt, S., Haberhausen, M., Heinzel-Gutenbrunner, M., Wehmeier, P.M., Krieg, J.-C., Kühnau, W., Schmidtke, J., Remschmidt, H., Hebebrand, J., 2005. Clozapine-induced weight gain: a study in monozygotic twins and same-sex sib pairs. Psychiatr. Genet. 15, 285–289.
- Thompson, A., Shaw, M., Harrison, G., Ho, D., Gunnell, D., Verne, J., 2004. Patterns of hospital admission for adult psychiatric illness in England: analysis of Hospital Episode Statistics data. The British Journal of Psychiatry 185, 334–341. doi:10.1192/bjp.185.4.334
- Vehof, J., Risselada, A.J., Al Hadithy, A.F.Y., Burger, H., Snieder, H., Wilffert, B., Arends, J., Wunderink, L., Knegtering, H., Wiersma, D., Cohen, D., Mulder, H., Bruggeman, R., 2011. Association of genetic variants of the histamine H1 and muscarinic M3 receptors with BMI and HbA1c values in patients on antipsychotic medication. Psychopharmacology (Berl.) 216, 257–265. doi:10.1007/s00213-011-2211-x
- Wang, M., Tong, J., Zhu, G., Liang, G., Yan, H., Wang, X., 2012. Metformin for treatment of antipsychoticinduced weight gain: a randomized, placebo-controlled study. Schizophr. Res. 138, 54–57. doi:10.1016/j.schres.2012.02.021
- Whitney, Z., Procyshyn, R.M., Fredrikson, D.H., Barr, A.M., 2015. Treatment of clozapine-associated weight gain: a systematic review. Eur. J. Clin. Pharmacol. 71, 389–401. doi:10.1007/s00228-015-1807-1
- Wiernsperger, N.F., Bailey, C.J., 1999. The antihyperglycaemic effect of metformin: therapeutic and cellular mechanisms. Drugs 58 Suppl 1, 31–39; discussion 75–82.

- Wirshing, D.A., Wirshing, W.C., Kysar, L., Berisford, M.A., Goldstein, D., Pashdag, J., Mintz, J., Marder, S.R., 1999. Novel antipsychotics: comparison of weight gain liabilities. J Clin Psychiatry 60, 358–363.
- Wu, M.-K., Wang, C.-K., Bai, Y.-M., Huang, C.-Y., Lee, S.-D., 2007. Outcomes of obese, clozapine-treated inpatients with schizophrenia placed on a six-month diet and physical activity program. Psychiatr Serv 58, 544–550. doi:10.1176/appi.ps.58.4.544
- Yamada, J., Sugimoto, Y., Yoshikawa, T., Noma, T., Horisaka, K., 1996. The effects of peripheral serotonin2 receptor agonist on food intake of rats. Adv. Exp. Med. Biol. 398, 555–557.
- Yevtushenko, O., Lafferty, C., Aziz, V., Tyson, A., Jamil, N., Reynolds, G.P., 2007. Pharmacogenetics of weight gain and obesity following clozapine treatment. European Psychiatry, 15th AEP Congress Abstract book 15th AEP Congress 22, Supplement 1, S318. doi:10.1016/j.eurpsy.2007.01.1058
- Yki-Järvinen, H., 2004. Thiazolidinediones. New England Journal of Medicine 351, 1106–1118. doi:10.1056/NEJMra041001

Figure legend

Figure 1. Study flow diagram for systematic review. PubMed and Embase were searched from their inception until 1st December, 2015. The key search terms used included 'randomised controlled trial', intervention, treatment, BMI, obesity, metabolic syndrome, and generic and proprietary terms for clozapine (see Methods).

Figure 2.

- A: Meta-analysis of metformin on BMI.
- B: Meta-analysis of metformin on waist circumference.
- C: Meta-analysis of metformin on fasting blood glucose levels.
- D: Meta-analysis of metformin on HDL cholesterol levels.
- E Meta-analysis of metformin on triglyceride levels.

Study	Country	Treatment	n	% on clozapi ne	Population	Follow- up	Effects on weight (kg) and central obesity	Effects on Body Mass Index (kg/m2)	Effects on lipids	Effects on glucose	Effects on symptom s	CONSOR T Score*
					<u>Pharmacolog</u>	ical Stud	ies_					
Carrizo (2009)	Venezue la	Metformin 500mg/day for 2 weeks, then 1000mg/day	61	100%	Out-patients	14 weeks	-1.87kg metformin vs. +0.16kg in placebo.	N/A	Increased HDL in treatment group.	Reduced insulin levels in treatment group.	No significan t changes in BPRS scores.	75%
Chen (2013)	China	Metformin 1500mg/day	55	100%	Out- patients. BMI >24 or metabolic abnormalitie s	24 weeks on treatme nt + 24 weeks without.	-3.2kg at 24 weeks (effect lost when metformin stopped).	-1.2 at 24 weeks (effect lost when metformin stopped)	Reduction in triglyceride s in metformin group.	Reduced fasting glucose in treatment group.	No significan t changes in PANSS scores.	80%
Hebrani (2015)	Iran	Metformin 500mg/day for 1 week, then 1000mg/day	37	100%	In-patients with a BMI >25	16 weeks on treatme nt + 4 weeks without.	- 1.7cm waist circumferenc e metformin vs. +1.0cm placebo.	-1.23 metformin vs. +0.01 placebo.	Reduced HDL	No difference s in fasting glucose levels.	No significan t changes in BPRS scores.	69%
Henderson (2009)	USA	Rosiglitazone 4mg/day	18	100%	Out-patients Insulin resistance or impaired glucose metabolism.	8 weeks	No significant difference in weight, weight circumferenc e or waist- hip ratio.	No significant difference s	Reduced small LDL particle in treatment group.	No significant changes.	No significan t changes in PANSS scores.	53%

Joffe (2008)	Finland	Orlistat 360mg/day	63	79%	90% inpatients, 10% outpatients receiving clozapine or olanzapine. BMI 28 - 43.	16 weeks	-2.36 kg Orlistat vs. +0.62kg placebo in men. Women did not benefit.	N/A	Reduced LDL in placebo.	No significant changes.	N/A	69%
Afshar (2009)	Iran	Topiramate 300mg/day with 25mg increments as required every 4 days	32	100%	Out-patients	8 weeks	Weight loss in 37.5% topiramate vs. 6.2% placebo. Exact figures N/A.	-0.91 topiramat e +0.21 placebo	N/A	N/A	Reductio n in all 3 categorie s of the PANSS in topiramat e group.	64%
Behdani (2011)	Iran	Topiramate (200 – 300mg/day)	80	100%	In-patients	17 weeks	Weight loss in 15% topiramate vs. 0% placebo.	N/A	N/A	N/A	No significan t changes in PANSS scores.	63%
Muscatello (2011)	Italy	Topiramate (200mg/day)	60	100%	Out-patients	24 weeks	-1.0 kg in topiramate group (placebo not reported)	N/A	N/A	N/A	No differenc es in BPRS. Bizarre behaviou r reduction in topiramat e group	63%

Henderson (2011)	USA	Modafinil 300mg/day	35	100%	Out-patients	8 weeks	No significant differences in weight	No significant difference s	No significant differences	No significant difference s in glucose levels or insulin resistance	No significan t differenc es in negative symptom s or cognition	64%
Henderson (2007)	USA	Sibutramine 5-15mg/day	21	100%	Out- patients. BMI >30 or >27 with cardiovascul ar risk factors.	12 weeks	No significant differences in weight or waist circumferenc e.	No significant difference s	No significant changes.	No significant changes.	No significan t changes in PANSS scores.	59%
Borovicka (2002)	USA	Phenylpropanolam ine 75mg/day	16	100%	Out- patients. Gained >10% of baseline body weight	12 weeks	No significant differences in weight	N/A	No significant changes.	No significant changes.	No significan t changes in PANSS scores.	55%
Fleischhack er (2010)	Multi- centre (10 Europea n countries and South Africa)	Aripiprazole 5-15mg/day	20 7	100%	Out- patients. >2.5kg weight gain.	16 weeks + 12 weeks open- label extensio n	-2.53kg aripiprazole vs0.38kg placebo 2cm waist circumferenc e aripiprazole vs. 0cm placebo.	-0.8 aripiprazo le vs. 0.0 placebo.	Reduced LDL and cholesterol in treatment group. No difference in triglyceride s or HDL levels.	No significant changes.	No significan t changes in PANSS scores.	81%

Fan (2013)	USA	Aripiprazole 15mg/day	30	100%	Out-patients	8 weeks	No difference in weight or waist circumferenc e. Reduced lean mass in treatment group -1.1 ± 1.6 kg aripiprazole vs $0.6 \pm$ 1.6kg in placebo.	No significant difference s	Reduced LDL plasma levels and LDL particle numbers in treatment group. No differences in cholesterol, HDL, or triglyceride s.	Increased insulin- independe nt glucose clearance rate in treatment group.	No significan t change in PANSS scores.	64%
				No	n-Pharmacol	logical St	<u>udies</u>					
Wu (2007)	China	Calorie restriction (1300- 1500kcal/day for women and 1600- 1800 kcal/day for men) and exercise 3 times per week (600-750kcal of exercise per week)	53	100%	In-patients. BMI > 27.	6 months	-4.2kg treatment group vs. +1kg controls. -3.3cm hip and -3.3cm waist circumferenc e treatment group vs. +0.3cm & +0.01cm controls.	-1.59 treatment group vs. +0.35 controls	Reduced triglyceride s in treatment group.	Reduced insulin levels in treatment group.	N/A	58%
					<u>Combinatio</u>	on Studie:	<u>s</u>					

Ball (2011)	USA	Atomoxetine 40- 120mg/day + 10 week Weight Watchers Programme vs. Weight Watchers Programme alone.	37	52%	Gained 7% or more of baseline body weight.	24 weeks	No significant differences in weight.	No significant changes.	No significant changes.	No significan t changes in BPRS scores.	62%
-------------	-----	--	----	-----	--	-------------	--	-------------------------------	-------------------------------	---	-----

Table 1. Randomised controlled trials for obesity and metabolic syndrome in patients treated with clozapine. *The CONSORT score reflects the

 proportion of applicable standards according to the CONSORT checklist (Schulz et al., 2010). Higher scores reflect higher quality of trial reporting.

Figure 1

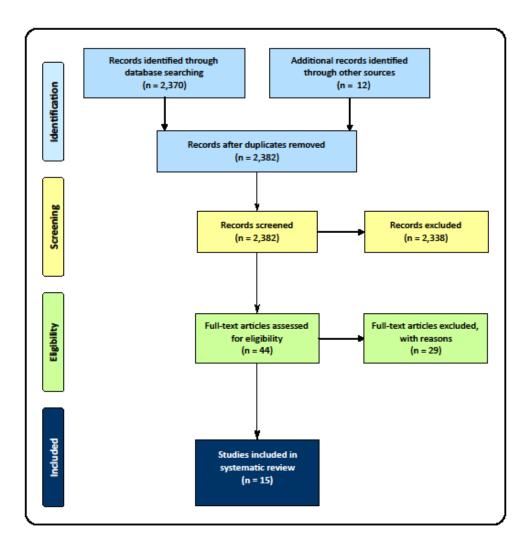


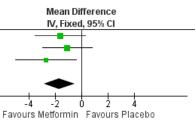
Figure 2

Α

	Met	form	in	Pla	icebo	D		Mean Difference	Mean Difference
Study or Subgroup	Mean	SD	Total	Mean	SD	Total	Weight	IV, Fixed, 95% Cl	IV, Fixed, 95% Cl
Carrizo 2009	-0.68	1	24	0.05	0.9	30	36.4%	-0.73 [-1.24, -0.22]	— — —
Chen 2013	-0.8	1	28	0	0.9	27	38.0%	-0.80 [-1.30, -0.30]	_ _
Hebrani 2015	-1.23	1	19	0.01	0.9	18	25.6%	-1.24 [-1.85, -0.63]	-
Total (95% CI)			71			75	100.0%	-0.89 [-1.20, -0.58]	◆
Heterogeneity: Chi² =	= 1.75, df	= 2 (F	° = 0.42	2); I ² = 0	%				
Test for overall effect	: Z = 5.61	(P <	0.0000	1)					Favours Metformin Favours Placebo

B

	Met	form	in	Pla	iceb	0		Mean Difference	
Study or Subgroup	Mean	SD	Total	Mean	SD	Total	Weight	IV, Fixed, 95% CI	
Carrizo 2009	-1.4	3.5	24	0.2	3.6	30	36.8%	-1.60 [-3.50, 0.30]	
Chen 2013	-1.2	3.5	28	-0.1	3.6	27	37.8%	-1.10 [-2.98, 0.78]	
Hebrani 2015	-1.7	3.5	19	1	3.6	18	25.4%	-2.70 [-4.99, -0.41]	
Total (95% CI)			71			75	100.0%	-1.69 [-2.84, -0.54]	
Heterogeneity: Chi ² :	= 1.14, df	= 2 (F	P = 0.57	7); I ² = 0	%				
Test for overall effect	t: Z = 2.87	(P =	0.004)						F



С

	Me	tformi	n	Pl	acebo			Mean Difference	Mean Difference
Study or Subgroup	Mean	SD	Total	Mean	SD	Total	Weight	IV, Fixed, 95% CI	IV, Fixed, 95% Cl
Carrizo 2009	-0.1	18.4	24	2.2	18.3	30	36.7%	-2.30 [-12.15, 7.55]	
Chen 2013	-13.1	18.4	28	-1.2	18.3	27	37.9%	-11.90 [-21.60, -2.20]	_
Hebrani 2015	-0.7	18.4	19	-0.9	18.3	18	25.5%	0.20 [-11.63, 12.03]	_
Total (95% CI)			71			75	100.0%	-5.30 [-11.27, 0.67]	-
Heterogeneity: Chi ² =	2.96, df	= 2 (P	= 0.23)); I² = 33	%				
Test for overall effect:	Z=1.74	4 (P = ().08)						-20 -10 0 10 20 Favours Metformin Favours Placebo

D

	Metformin		in	Pla	icebo	0		Mean Difference	Mean Difference
Study or Subgroup	Mean	SD	Total	Mean	SD	Total	Weight	IV, Fixed, 95% Cl	IV, Fixed, 95% Cl
Carrizo 2009	-3.8	7.5	24	1.8	3.7	30	34.9%	-5.60 [-8.88, -2.32]	B
Chen 2013	3.1	7.5	28	1.9	3.7	27	38.8%	1.20 [-1.91, 4.31]	
Hebrani 2015	12.8	7.5	19	13.18	3.7	18	26.3%	-0.38 [-4.16, 3.40]	
Total (95% CI)			71			75	100.0%	-1.59 [-3.53, 0.35]	◆
Heterogeneity: Chi² = Test for overall effect	•	•		10); I² =	78%				-10 -5 0 5 10 Favours Metformin Favours Placebo

Е

	Met	formi	n	Pl	acebo			Mean Difference	Mean Difference
Study or Subgroup	Mean	SD	Total	Mean	SD	Total	Weight	IV, Fixed, 95% Cl	IV, Fixed, 95% Cl
Carrizo 2009	-4.1	80	24	2.9	82.4	30	37.0%	-7.00 [-50.52, 36.52]	
Chen 2013	-16.5	80	28	9.8	82.4	27	38.0%	-26.30 [-69.24, 16.64]	
Hebrani 2015	-15.77	80	19	22.83	84.2	18	25.0%	-38.60 [-91.58, 14.38]	
Total (95% CI)			71			75	100.0%	-22.23 [-48.70, 4.25]	-
Heterogeneity: Chi² = Test for overall effect); i² = 09	6				-100 -50 0 50 100 Favours Metformin Favours Placebo

Supplementary Table

Studies excluded from	the systematic review
Study reference	Reason for exclusion
Henderson et al., 2005b; Kaye, 2003; Lin et al., 2005; Masopust et al., 2008; Ozenoglu et al., 2007; Pavlovic, 2005; Pigato et al., 2009; Schaefer et al., 2007; Weaver et al., 2010	Only provided data from case reports
Aquila and Emanuel, 2000; Cole et al., 2010; Hinze-Selch et al., 2000; Kalarchian et al., 2005; Kelly et al., 2006; Li et al., 2013; Reinstein et al., 1999; Schorr et al., 2008	Not randomised controlled trials
Daumit et al., 2013; Ghanizadeh et al., 2013; Khazaal et al., 2007; Ko et al., 2005; Wang et al., 2012; Wu et al., 2008	Patient populations taking multiple antipsychotics and the proportion of those taking clozapine was less than 50%
Fernández et al., 2012; Tchoukhine et al., 2011	Data was obtained from studies already included in this review
Chukhin et al., 2013; Fernández et al., 2010	Did not provide useful data on weight or metabolic abnormalities
Lu et al., 2004	Not blinded
Englisch and Zink, 2008	Review article

A systematic review and meta-analysis of randomised controlled trials of treatments for clozapine-induced obesity and metabolic syndrome

Jorge Zimbron,^{a,b*} Golam M Khandaker,^{a,b*} Chiara Toschi,^c Peter B Jones,^a Emilio Fernandez-Egea ^{a,b,d}

^a Department of Psychiatry, University of Cambridge, UK.

^b Elizabeth House, Fulbourn Hospital, Fulbourn, Cambridge, CB21 5EF, UK.

^c Department of Neuropsychiatry, University College London, Gower Street, London, WC1E 6BT, UK.

d Behavioural and Clinical Neuroscience Institute (BCNI), University of Cambridge.

* Joint first authors

Corresponding author: Dr. Jorge Zimbron

Elizabeth House, Fulbourn Hospital, Fulbourn, Cambridge, CB21 5EF

Tel: +44(0)1223 218832; E-mail: jz308@cam.ac.uk

Abstract:

Objective: To carry out a systematic review and meta-analysis of pharmacological and nonpharmacological treatments for clozapine-induced obesity or metabolic syndrome.

Methods: Two researchers independently searched PubMed and Embase for randomised controlled trials (RCTs) of treatments for clozapine-induced obesity or metabolic syndrome. All other types of studies were excluded. We only included RCTs where more than 50% of participants were taking clozapine.

Results: We identified 153 RCTs. Effective pharmacological treatments for clozapineinduced obesity and metabolic syndrome include metformin, aripiprazole, and Orlistat (in men only). Meta-analysis of three studies showed a robust effect of metformin in reducing body mass index and waist circumference but no effects on blood glucose, triglyceride levels, or HDL levels. In addition, there is limited evidence for combined calorie restriction and exercise as a non-pharmacological alternative for the treatment of clozapine-induced obesity, but only in an in-patient setting. Rosiglitazone, topiramate, sibutramine, phenylpropanolamine, modafinil, and atomoxetine have not shown to be beneficial, despite reports of efficacy in other populations.

Conclusion: Randomised-controlled trial data support the use of metformin, aripiprazole, and Orlistat (in men only) for treating clozapine-induced obesity. Calorie restriction in combination with an exercise programme may be effective as a non-pharmacological alternative. Findings from trials in different populations should not be extrapolated to people being treated with clozapine. Further trials focusing on clozapine-induced obesity and metabolic syndrome are needed.

Keywords: schizophrenia, clozapine, metabolic syndrome, treatment, meta-analysis

Abbreviations: BMI: Body mass index; CHAOS: Coronary artery disease, hypertension, atherosclerosis, obesity, and stroke; HbA1c: Glycosylated haemoglobin; HDL: High-density lipoprotein; Kg: kilogram; LDL: Low-density lipoprotein; RCT: Randomised controlled trial; VLDL: Very-low-density lipoprotein.

1 Introduction

Average life expectancy in people with schizophrenia is about 20 years shorter than the general population – this difference is largely attributed to increased mortality from chronic physical conditions such as heart disease and diabetes mellitus (Saha et al., 2007). Cardiometabolic complications such as weight gain, obesity, metabolic syndrome and diabetes mellitus are well recognized side effects of antipsychotics particularly the atypicals which are widely used today (De Hert et al., 2011).

Clozapine is generally regarded as the most efficacious antipsychotic drug (Leucht et al., 2013), but has been associated with the highest risk for developing obesity and metabolic complications compared with other atypical antipsychotics (Allison et al., 1999; Bodén et al., 2013; Gianfrancesco et al., 2002). It is estimated that the prevalence of metabolic syndrome in long-term clozapine users ranges from 28 to 45% (Bai et al., 2011; Bodén et al., 2013).

Clozapine has affinities for many receptors from multiple neurotransmitter systems. These include the dopamine (D1 – D5), serotonin (5-HT1A/1D, 5-HT2A/2C, 5-HT3, 5-HT6, and 5-HT7), histaminergic (H1 – H3), muscarinic (M1 – 5), adrenergic (α 1-2 and β 1-3), and GABAA receptors (Meltzer, 1994). The difference in the receptor binding profiles of different antipsychotics is thought to account for the different weight gain liabilities associated with them (Reynolds and Kirk, 2010). The weight gain induced by clozapine is highly variable and a twin study by Theisen and colleagues has shown that it is more highly correlated in monozygotic twins than in siblings, suggesting that genetic factors may play a major role (Theisen et al., 2005). More than 200 genes or markers have been linked to human obesity and many of them could be important in clozapine-induced obesity (Basile et al., 2001).

Formatted: Font: Times New Roman, 12 pt

Formatted: Font: Times New Roman, 12 pt Formatted: Font: Times New Roman, 12 pt It has been hypothesised that clozapine causes obesity via its actions on the serotonergic and histaminergic systems. Rat studies have shown that 5-HT1A agonists and 5-HT2C/2A antagonists cause a marked increase in feeding (Yamada et al., 1996). Clozapine is a potent 5-HT2C/2A antagonist and a 5-HT1A partial agonist. H1 antagonism is known to be associated with increased feeding and weight gain, and antipsychotics with a high propensity for weight gain, like clozapine, have strong affinities for the H1 receptor (Wirshing et al., 1999). Two meta-analyses (De Luca et al., 2007; Sicard et al., 2010) have linked polymorphisms in the serotonergic system to clozapine-induced obesity, making it the most robust pharmacogenetic mechanism to date that could explain some of the variation in weight gain amongst these patients. Despite the evidence, it must be noted that some studies have not found such association (Basile et al., 2001; Rietschel et al., 1997; Yevtushenko et al., 2007). Results in studies looking at the histaminergic system have shown positive (Vehof et al., 2011) and negative (Hong et al., 2002) findings. Reviews of the literature (Basile et al., 2001; Lett et al., 2012; Müller et al., 2004; Reynolds, 2012) highlight many other targets that have been investigated in order to try to explain the variation in weight gain seen in people taking clozapine. The results of this research provide clues to the mechanisms behind clozapineinduced weight gain, but our understanding of this complex phenomenon is still limited and further research is warranted.

Clozapine is the gold standard for managing treatment-resistant schizophrenia, which comprises approximately 25% of all patients with this condition (Brenner et al., 1990). Clozapine is the only antipsychotic approved by the US Food and Drug Administration (FDA) for treatment-resistant schizophrenia (Novartis, 2002). Similarly, the UK national institute for health and care excellence (NICE) recommends clozapine as the treatment of

Formatted: F	ont:	Times	New	Roman,
12 pt				

Formatted: Font: Times New Roman, 12 pt Formatted: Font: Times New Roman, 12 pt

Field Code Changed Formatted: Font: Times New Roman, 12 pt Formatted: Font: Times New Roman, 12 pt Formatted: Font: Times New Roman, 12 pt choice for patients who do not respond to two antipsychotics (NICE, 2014). Clinicians, therefore, are faced with a difficult choice between efficacy and long-term cardiometabolic complications when choosing clozapine.

We present a systematic review and meta-analysis of pharmacological and nonpharmacological treatments for clozapine-induced obesity and metabolic syndrome. Previous reviews have considered the effect of weight loss treatments for patients who take antipsychotics (Faulkner et al., 2007, 2003; Maayan et al., 2010), but these have included studies of various different antipsychotics. Different antipsychotics have very different effects on weight gain and metabolic risk (Leucht et al., 2013), so there is a need to focus on particular antipsychotics in order to reduce heterogeneity. Given the different mechanisms of action of different antipsychotics, and their different metabolic effects, it is reasonable to suggest that treatments that may work with one antipsychotic, may not work with another. Whitney and colleagues have focused on clozapine (Whitney et al., 2015), but the review presented here is distinct in two ways. We report an up-to-date, systematic review and a meta-analysis (for metformin) of randomised controlled trials (RCTs) of pharmacological and other treatments for clozapine induced obesity and metabolic syndrome.

2 METHODS

2.1 Search Strategy

The PubMed and Embase electronic databases were searched from their inception until the 30th July, 2015 for all studies (without any filters) involving the management of obesity or metabolic syndrome in people taking clozapine using the following search terms: (clozapine OR norclozapine OR clozaril OR gen-clozapine OR analeptic OR leponex OR fazaclo OR froidir OR denzapine OR zaponex OR klozapol OR clopine) AND (obesity OR (weight AND gain) OR (high AND BMI) OR overweight OR obese OR (metabolic AND syndrome) OR

(syndrome AND X) OR (cardiometabolic AND syndrome) OR (Reaven's AND syndrome) OR CHAOS) AND (treatment OR programme OR management OR manage OR managing OR therapy OR diet OR regimen OR intervention OR trial OR (randomised AND controlled)). An automated search alerted the authors (JZ & CT) by email with any new articles published matching the search terms, which was in use up until December 2015. No further suitable articles were identified in this way. Reference lists of included studies and relevant review articles were hand searched. Two studies were added from this process (Fan et al., 2013; Henderson et al., 2011).

2.2 Study selection

Double-blind RCTs of interventions to address clozapine-induced obesity or metabolic syndrome were selected. Additionally, RCTs where blinding was not possible due to the nature of the treatment involved were also included. Studies where some participants were on other antipsychotics were included, provided that clozapine was prescribed to the majority (>50%) of the study participants and that separate analyses by antipsychotic type were conducted. Case reports, case series, and non-randomised trials were excluded.

2.3 Data extraction

Two researchers (JZ, CT) carried out the literature search, examined search results, applied selection criteria, and selected suitable articles independently by going through all titles and abstracts. A list was compiled after discussing potential articles for the review and the full text for each article was obtained. Any exclusion after this point was discussed on a case-by-case basis.

2.4 Quality assessment of selected studies:

All the studies included in this review were assessed for quality using the "Consolidated Standards of Reporting Trials (CONSORT) statement" checklist (Schulz et al., 2010). There

are 25 items on the checklist, but some are subdivided into further items, giving a total maximum of 37 standards (not all of which are applicable to every study). We calculated a quality score for each study, which is the percentage of total applicable standards met by each study.

2.5 Data Synthesis for Meta-Analysis

Quantitative meta-analysis combined the outcomes of body mass index (BMI), waist circumference, serum glucose, high density lipoprotein (HDL) cholesterol, and triglycerides from three available trials of metformin as the active treatment (Carrizo et al., 2009; Chen et al., 2013; Hebrani et al., 2015). For each outcome, first we calculated mean change-frombaseline and its standard deviation (SD) for metformin and placebo groups at the end of follow-up. Then we calculated mean difference and 95% confidence intervals of mean change-from-baseline between groups, which were combined using fixed effect metaanalysis. Studies were weighted using inverse variance method. Heterogeneity between study samples was assessed using Chi-squared test. The I^2 statistic was calculated to express the fraction of variation between studies that was due to heterogeneity (Higgins et al., 2003). Because the length of follow-up varied between trials, we used measurements that were taken sufficiently close to each other between studies (Carrizo et al at 14 weeks; Chen et al and Hebrani et al at 16 weeks). When SD for mean change-from-baseline was not reported we used the values for the same outcome measure from other studies in the review. This approach is appropriate because the methods for measuring the main outcomes (BMI and waist circumference) were similar between studies, and so was the duration of follow-up. Meta-analysis was carried out using the software RevMan, version 5.3, freely available from the Cochrane collaboration database (Cochrane Informatics & Knowledge Management Department, 2015).

3 **RESULTS**

Figure 1 summarises the study selection process for this systematic review. The electronic database search yielded 2,370 articles. Twelve other articles were identified from a manual search. Screening of titles and abstracts identified 44 potentially suitable articles for the review, of which 29 were subsequently discarded after examination of full text versions (see online supplementary table for excluded studies).

[figure 1 here]

Fifteen studies met the selection criteria. These can be broadly divided into research looking at pharmacological, non-pharmacological, and combination of both pharmacological and non-pharmacological treatments. The key interventions and findings of these studies are summarised in Table 1.

3.1 Pharmacological Treatments

3.1.1 Meta-analysis of RCTs of Metformin

Three RCTs examined metformin as a sole treatment for clozapine-induced obesity and metabolic syndrome (Carrizo et al., 2009; Chen et al., 2013; Hebrani et al., 2015). <u>These</u> studies carried out a completer analysis of the data. Chen and colleagues did not report any participants failing to complete the study (Chen et al., 2013). Carrizo and colleagues reported that 7 participants (23%) in the treatment group did not complete the trial (Carrizo et al., 2009). Hebrani and colleagues had a large drop-out rate with 11 participants (37%) stopping the intervention, although 12 participants (40%) in the placebo group also failed to complete the study (Hebrani et al., 2015).

Metformin is an effective and widely used treatment for diabetes mellitus. It is a biguanide with antihyperglycaemic effects and is the most studied pharmacological agent for treating obesity and metabolic syndrome caused by antipsychotics in general (Fiedorowicz et al.,

Formatted: Font: Times New Roman, 12 pt Formatted: Font: Times New Roman, 12 pt

Formatted: Font: Times New Roman, 12 pt

2012). It lowers both basal and postprandial plasma glucose, but it does not stimulate insulin secretion and, hence, does not produce hypoglycaemia.

3.1.1.1 Effect on BMI and Waist Circumference

Data on BMI and waist circumference were available from all three RCTs, totalling 71 participants in the metformin group and 75 participants in the placebo group. Metformin treatment was associated significant reductions in BMI and waist circumference (Figure 2, panels A & B). At the end of follow-up average BMI was about 1-point lower in the metformin group compared with the placebo group; mean difference -0.89 (95% CI, -1.20, - 0.58); P<0.0001. There was no evidence for significant heterogeneity between studies (P=0.42; I^2 =0%). Similarly, at the end of follow-up average waist circumference was about 2cms lower in the metformin group compared with the placebo group; mean difference -1.69 (95% CI, -2.84, -0.54); P=0.004. Again, no evidence for significant heterogeneity was found between studies (P=0.57; I^2 =0%).

[Figure 2, Panels A-B]

3.1.1.2 Effect on Blood Glucose and Lipids

No significant difference between metformin and placebo groups was observed for blood glucose, HDL cholesterol and triglyceride levels (Figure 2, panels C-E).

[Figure 2, Panels C-E]

3.1.2 Rosiglitazone

Rosiglitazone is used in monotherapy or combination therapy in patients with diabetes mellitus. It works at the transcription factor level in cells that metabolise glucose and fat, with the net effect of lowering fasting and post-prandial blood glucose levels and HbA1c levels, without causing hypoglycaemia (Yki-Järvinen, 2004). Henderson and colleagues (Henderson et al., 2009) looked at the effect of rosiglitazone in a small group of participants (n=18) who were treated for 8 weeks. They found no difference in weight, BMI, waist circumference, waist-hip ratio, or body fat percentage between groups, but there was some evidence of a reduction in low-density lipoprotein (LDL) (effect size = 0.30; p = 0.04) in the treatment group.

3.1.3 Modafinil

Henderson and colleagues (Henderson et al., 2011) conducted a secondary analysis of a study (Freudenreich et al., 2009) looking at the effect of modafinil treatment for 8 weeks on weight gain, glucose, lipid metabolism, and diet. They found no significant differences between groups in terms of blood pressure, weight, BMI, glucose, insulin resistance, or lipid metabolism at the end of follow up.

3.1.4 Orlistat

Orlistat, a lipase inhibitor that reduces fat absorption from the intestines (Lucas and Kaplan-Machlis, 2001), is the only pharmacological treatment available that is not absorbed into the central nervous system.

Joffe and colleagues (Joffe et al., 2008) conducted a RCT looking at the effects of Orlistat on weight, fasting glucose, and blood lipids in a group of 63 patients being treated with clozapine (n = 50 [79%]) or olanzapine (n = 13 [11%]). The drop-out rates in this study were considerable with 7 patients in the treatment group (23%) and 7 in the placebo group (22%) failing to complete the study, but the researchers used intention-to-treat analyses to interpret the data. After 16 weeks, the only difference they found was a 2.3kg mean weight loss in men treated with Orlistat, but not in women. Five people (16.1%) were classified as 'responders' (>5% weight loss) in the treatment group vs. 2 (6.3%) in the placebo group, but the differences were not statistically significant (Fisher exact test, p = 0.26). The amount of

weight loss seen is similar to that in trials of Orlistat in the non-psychiatric population (Padwal et al., 2004). Diarrhoea was the main reason for discontinuation of Orlistat (4 patients). In a subsequent publication of the same trial (Tchoukhine et al., 2011), they analysed the effects of administering Orlistat for a further 16 weeks to participants who completed the initial trial, but no additional benefit was found.

3.1.5 Topiramate

There is one trial looking at the effects on psychotic symptoms of adding the anticonvulsant topiramate to clozapine treatment, where weight loss is mentioned (Afshar et al., 2009). In this 8 week, double-blind, placebo controlled, randomised trial (n=32) there was no effect of topiramate on BMI. A significantly greater proportion of people in the topiramate group reported "weight loss" when compared with those given placebo (37.5% vs. 6.2% [$p \le 0.05$]), although the amount of weight loss was not defined. No further information is available from the study. We found three trials looking at the effects on psychotic symptoms of adding the anticonvulsant topiramate to clozapine treatment (Afshar et al., 2009; Behdani et al., 2011; Muscatello et al., 2011). Weight loss was not the primary outcome and was simply highlighted as a side effect, hence only limited data is available and meta-analysis was not possible. Afshar and colleagues (Afshar et al., 2009) conducted an 8 week, double-blind, placebo controlled, randomised trial (n=32) where there was no effect of topiramate (300mg/day) on BMI observed. A significantly greater proportion of people in the topiramate group reported "weight loss" when compared with those given placebo (37.5% vs. 6.2% [p \leq 0.05]), although the amount of weight loss was not defined. No further information is available from the study.

The study of Muscatello and colleagues (Muscatello et al., 2011) mentions a 1kg difference in the topiramate group (200mg/day) after 24 weeks of treatment. The weight difference in Formatted: Font: Times New Roman, 12 pt, Spanish (Mexico) Field Code Changed Formatted: Spanish (Mexico)

Formatted: Font: Times New Roman, 12 pt

Formatted: Font: Times New Roman, 12 pt

the placebo group is not reported and the weight loss observed was not found to be statistically significant (p = 0.236).

Finally, Behdani and colleagues (Behdani et al., 2011) conducted a 17 week trial of augmenting clozapine with topiramate (200 - 300mg/day). They report that 15% (n= 6) of the topiramate group experienced 'weight loss' in comparison with 0% of the placebo group. Statistical analyses were not carried out and 'weight loss' is not defined.

3.1.6 Sibutramine

Sibutramine was introduced to the US in 1997 as a weight loss agent. It affects serotonin and noradrenaline re-uptake, and its hypophagic effect is thought to be mediated by activation of the 5-HT2C receptor. It has been withdrawn following evidence that it increases the risk of cardiovascular complications (European Medicines Agency, 2010). Following a trial showing sibutramine is effective for weight loss in olanzapine treated patients (Henderson et al., 2005), Henderson and colleagues carried out a 12 week, double-blind, placebo-controlled, randomised trial in 21 patients on clozapine (Henderson et al., 2007). They looked at changes from baseline in body weight, BMI, waist circumference, glucose, HbA1c, blood lipids, Positive and Negative Syndrome Scale (PANSS) scores, blood pressure, and heart rate, but found no significant difference on any these measures between groups.

3.1.7 Phenylpropanolamine

Phenylpropanolamine is an α 1-agonist thought to act as an appetite suppressant by augmenting noradrenergic neurotransmission, which used to be sold over-the-counter as a treatment for obesity until it was discovered that it increases the risk of haemorrhagic stroke in women (Kernan et al., 2000). Borovicka and colleagues (Borovicka et al., 2002) carried out the only double-blind, RCT with this agent in 16 people taking clozapine. After 12 weeks, Formatted: Font: Times New Roman, 12 pt

no difference was found between the treatment and the placebo group in terms of weight, glucose, HbA1c, or cholesterol levels.

3.1.8 Aripiprazole

We identified two studies of Aripiprazole, which were not meta-analysed due to differences in methods and duration of follow up. Fleischhacker and colleagues conducted a large, multicentre study (n=207), to evaluate the effects of adding aripiprazole to clozapine (Fleischhacker et al., 2010). In a last observation carried forward analysis, tThey found that aripiprazole reduced weight (mean treatment difference of -2.15 kg), BMI (-0.8 kg/m²), LDL cholesterol (-10.3 mg/dL), and waist circumference (-2.0 cm) after a treatment period of 16 weeks. There was no difference in PANSS scores between the treatment group and controls, but there were some improvements in the Clinical Global Impression (CGI) scale and in the Impressions and Investigator's Assessment questionnaire in the treatment group. In the placebo group 6 (6%) patients failed to complete the study and there were 11 (10%) dropouts in those receiving aripiprazole, with 5 (5%) due to adverse events. Some of their results are supported by a more recent trial (n = 30) by Fan and colleagues (Fan et al., 2013). They looked at the effects of adding 15mg of aripiprazole to patients on clozapine for a period of 8 weeks. The treatment group showed significant reductions in plasma LDL levels, improved glucose effectiveness as measured by the frequently sampled intravenous glucose tolerance test, as well as a significant reduction in lean mass $(-1.1 \pm 1.6 \text{kg vs } 0.6 \pm 1.6 \text{kg in placebo})$ as measured by whole-body dual-energy X-ray absorptiometry. There were similar proportions of drop-outs in both arms of the study (4 in the placebo (22%) and 4 (20%) in the treatment group). It is not specified whether some of their data was used in the analysis or not.

3.2 Non-Pharmacological treatments

3.2.1 Calorie restriction and exercise

Wu and colleagues (Wu et al., 2007) carried out a 6 month RCT of exercise and calorie restriction versus treatment as usual in 53 inpatients with schizophrenia taking clozapine. The exercise component was designed to fit the hospital environment, and it consisted of three days per week of level walking (1.62km or ~40 minutes) together with walking up 231 stairs and down 330 stairs for 20 minutes under supervision (exercise energy expenditure per week = 600 – 750kcal). Dietary control consisted of 1300 – 1500kcal/day for women and 1600-1800kcal/day for men. The treatment group had reductions in BMI (- 1.59kg/m2), body weight (-4.2kg), hip (-3.3cm) and waist circumference (-3.3cm) after 6 months. They also had lower levels of triglycerides, insulin, and cortisol. No group differences were found in glucose and cholesterol levels. There were no drop-outs in the treatment group and only 3 (11%) in the control group.

3.3 Combination treatments

3.3.1 Atomoxetine and Weight Watcher's Programme

Atomoxetine is a selective norepinephrine reuptake inhibitor used in attention deficit hyperactivity disorder, which has been found to have appetite suppressant properties (Spencer et al., 1998). It has been postulated to improve cognitive impairments in schizophrenia, although scientific evidence for this idea is lacking (Friedman et al., 2008). In a 24 week double-blind randomised controlled trial (n=37), Ball and colleagues (Ball et al., 2011) tested whether atomoxetine could help achieve weight loss in clozapine (52% of sample) and olanzapine treated patients. All participants also undertook a 10 week 'Weight Watchers' programme (a weight loss programme mainly used in the US, UK, Ireland and Australia) which involved diet and exercise. No significant differences were found with regards to weight loss, LDL, HDL, triglycerides, very-low-density lipoprotein (VLDL), cognitive measures, or symptomatology between groups. Of interest, only 9 (24%) participants (6 on placebo and 3 on atomoxetine) who completed the study were adherent to the exercise

programme, but the amount of weight loss they experienced ranged from <3% to 14% of their study baseline weight.

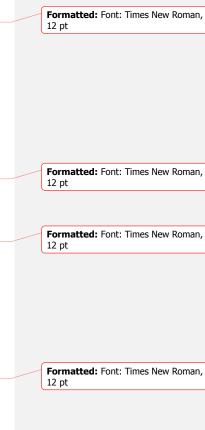
[Table 1 about here]

4 Discussion

Few RCTs looking at treatments for obesity and metabolic syndrome caused by clozapine are available. Our results suggest that adjuvant treatment with metformin, aripiprazole or Orlistat might be effective pharmacological strategies, albeit with limited clinical impact.

The evidence on metformin in clozapine-treated patients suggests that its use is likely to have a small beneficial effect with regards to body weight, blood lipids, and insulin levels. <u>This is</u> thought to be caused by its effects in enhancing the glycaemic control effects of insulin, antagonising glucagon, and suppressing gluconeogenesis and glycogenolysis (Wiernsperger and Bailey, 1999). Given the short duration of the follow-ups (6 months or less), it is not clear as to whether these changes eventually translate to clinically significant effects. One of the problems is that benefits seem to stop once metformin is withdrawn (Chen et al., 2013), therefore, treatment is likely to be required for life. <u>Adverse effects can also occur and these</u> resulted in 6 (20%) of the participants from one study discontinuing the drug (Hebrani et al., 2015). Metformin is also contraindicated in patients with ketosis-prone diabetes and underlying renal, hepatic, or cardiopulmonary disease (Wang et al., 2012).

Aripiprazole appears to be the only other agent with good evidence against obesity and metabolic syndrome induced by clozapine (Fan et al., 2013; Fleischhacker et al., 2010). <u>Its</u> <u>effects on weight and cholesterol reduction are thought to be due to its partial agonist effects</u> <u>on 5-HT1A receptors and agonist effects on 5-HT2C receptors (Fan et al., 2013).</u> Potential candidates need to be warned about the possibility of side effects, such as akathisia, which



were observed in some study participants <u>and accounted for nearly half of the drop-outs</u>. It is still unclear whether <u>anythe</u> benefits continue after 7 months.

The results on rosiglitazone (Henderson et al., 2009), topiramate (Afshar et al., 2009), modafinil (Henderson et al., 2011), sibutramine (Henderson et al., 2007), phenylpropanolamine (Borovicka et al., 2002), and atomoxetine (Ball et al., 2011) are disappointing. The effects of Orlistat in body weight appear to be small, limited to men, with no further benefit after 16 weeks of use. Some participants also developed diarrhoea, which led to discontinuation of the treatment (Joffe et al., 2008). Some studies argue that the lack of effect in these agents may be due to a small sample size; however, even if larger samples managed to show statistical significance, the magnitude of the effects of these drugs in body weight and features of metabolic syndrome would still be small and unlikely to be of much clinical significance.

The effects of calorie restriction and exercise appear to be at least as good, if not better, than those of metformin and aripiprazole (Ball et al., 2011; Wu et al., 2007). The study by Wu and colleagues produced the best results, but the Chinese participants were all long-term inpatients under close scrutiny. They achieved a 90% completion rate in their six-month exercise programme without any significant incentives. In the UK, the median length of admission is 15 days and only 9.2% of patients are admitted for longer than 90 days (Thompson et al., 2004). Achieving that level of commitment in the community would be difficult, as can be seen in the US-based study by Ball and colleagues, where only 9 (24%) of participants completed the exercise programme, despite provision of free transport to the exercise sessions and incentives in the form of tokens that could be used to buy prizes at the end of the study. Nevertheless, every participant that finished the programme lost a substantial (~3 – 15.9kg) amount of weight (Ball et al., 2011).

This review shows that treatments that have been successful in 'atypical' antipsychotics can fail when tested in people taking clozapine. Positive weight loss trials with topiramate in people taking atypical antipsychotics (Ko et al., 2005) were not replicated in people treated with clozapine (Afshar et al., 2009). A positive trial of sibutramine in people taking olanzapine (Henderson et al., 2005) did not translate to clozapine (Henderson et al., 2007). A trial suggestive of modafinil having an impact in cholesterol levels of people treated with 'atypical antipsychotics' (Sudhakar et al., 2008) was not replicated in clozapine-treated patients (Henderson et al., 2011). The same applies for medication found to be helpful in the general population, as can be seen in the failure of phenylpropanolamine (Borovicka et al., 2002) and sibutramine (Henderson et al., 2007) in clozapine patients. The lack of an effect of these agents on clozapine-treated individuals may be due to different weight gain mechanisms given the different receptor affinities of clozapine.

Limiting the inclusion criteria of this review to randomised controlled trials favoured the inclusion of a small number of studies with a low risk of bias over a greater number of studies that would have been available, had other types of studies been considered. Given that clozapine has been continuously used for over 25 years, it was expected that a larger number of randomised controlled trials would have been carried out, but, unfortunately, this was not the case. The exclusion of all other types of evidence such as case reports and observational studies was done to try to eliminate bias. The limited information available on the topic, however, means that useful information may still be obtained from lower levels of evidence and the reader should consider looking at those studies that were excluded, as well as looking at more general reviews (Faulkner et al., 2007, 2003; Maayan et al., 2010; Whitney et al., 2015) is a basic to try to be a studie of the topic.

2015), in order to obtain a broader view of the evidence.

We conclude that there is evidence for pharmacological and non-pharmacological interventions that can help with the metabolic complications of clozapine treatment. The benefits of pharmacological interventions have to be weighed against potential side-effects and non-pharmacological alternatives can be effective but difficult to implement in community settings. The limited impact of all these interventions on clozapine-induced metabolic syndrome highlights the need for further research in this field.

5 Author Disclosure

5.1 Funding body agreements and policies

5.2 Contributors

JZ & EF designed the study and its protocol. JZ and CT carried out the literature search and data extraction. JZ, CT, and GK carried out the quality assessment of selected studies. GK carried out the meta-analysis. JZ wrote the first manuscript draft and all authors contributed to and have approved the final manuscript.

5.3 Conflict of interest

PBJ declares that, pro bono, he chaired an expert advisory group on early psychosis convenedby the Otsuka-Lundbeck Alliance in December 2015. All other authors declare that they have no conflicts of interest.

5.4 Acknowledgements

Formatted: Indent: Left: 0 cm

6 **References**

Afshar, H., Roohafza, H., Mousavi, G., Golchin, S., Toghianifar, N., Sadeghi, M., Talaei, M., 2009. Topiramate	 Formatted: Bibliography,
add-on treatment in schizophrenia: a randomised, double-blind, placebo-controlled clinical trial. J.	Widow/Orphan control, Adjust space
<u>Psychopharmacol. (Oxford) 23, 157–162. doi:10.1177/0269881108089816</u>	between Latin and Asian text, Adjust space between Asian text and numbers
Allison, D.B., Mentore, J.L., Heo, M., Chandler, L.P., Cappelleri, J.C., Infante, M.C., Weiden, P.J., 1999.	
Antipsychotic-induced weight gain: a comprehensive research synthesis. Am J Psychiatry 156, 1686-	Field Code Changed
<u>1696.</u>	
Bai, Y.M., Lin, CC., Chen, JY., Chen, T.T., Su, TP., Chou, P., 2011. Association of weight gain and metabolic	
syndrome in patients taking clozapine: an 8-year cohort study. J Clin Psychiatry 72, 751–756.	
<u>doi:10.4088/JCP.09m05402yel</u>	
Ball, M.P., Warren, K.R., Feldman, S., McMahon, R.P., Kelly, D.L., Buchanan, R.W., 2011. Placebo-controlled	
trial of atomoxetine for weight reduction in people with schizophrenia treated with clozapine or	
<u>olanzapine. Clin Schizophr Relat Psychoses 5, 17–25. doi:10.3371/CSRP.5.1.3</u>	
Basile, V.S., Masellis, M., McIntyre, R.S., Meltzer, H.Y., Lieberman, J.A., Kennedy, J.L., 2001. Genetic dissection	
of atypical antipsychotic-induced weight gain: novel preliminary data on the pharmacogenetic puzzle.	
J Clin Psychiatry 62 Suppl 23, 45–66.	
Behdani, F., Hebrani, P., Rezaei Ardani, A., Rafee, E., 2011. Effect of topiramate augmentation in chronic	
schizophrenia: a placebo-controlled trial. Arch Iran Med 14, 270–275. doi:0011144/AIM.009	
Bodén, R., Edman, G., Reutfors, J., Ostenson, CG., Osby, U., 2013. A comparison of cardiovascular risk factors	
for ten antipsychotic drugs in clinical practice. Neuropsychiatr Dis Treat 9, 371–377.	
doi:10.2147/NDT.S40554	
Borovicka, M.C., Fuller, M.A., Konicki, P.E., White, J.C., Steele, V.M., Jaskiw, G.E., 2002. Phenylpropanolamine	
appears not to promote weight loss in patients with schizophrenia who have gained weight during	
clozapine treatment. J Clin Psychiatry 63, 345–348.	
Brenner, H.D., Dencker, S.J., Goldstein, M.J., Hubbard, J.W., Keegan, D.L., Kruger, G., Kulhanek, F., Liberman,	
R.P., Malm, U., Midha, K.K., 1990. At Issue: Defining Treatment Refractoriness in Schizophrenia.	
Schizophr Bull 16, 551–561. doi:10.1093/schbul/16.4.551	
Carrizo, E., Fernández, V., Connell, L., Sandia, I., Prieto, D., Mogollón, J., Valbuena, D., Fernández, I., de	 Formatted: Spanish (Mexico)
Baptista, E.A., Baptista, T., 2009. Extended release metformin for metabolic control assistance during	
prolonged clozapine administration: a 14 week, double-blind, parallel group, placebo-controlled	
study. Schizophr. Res. 113, 19–26. doi:10.1016/j.schres.2009.05.007	
Chen, CH., Huang, MC., Kao, CF., Lin, SK., Kuo, PH., Chiu, CC., Lu, ML., 2013. Effects of adjunctive	
metformin on metabolic traits in nondiabetic clozapine-treated patients with schizophrenia and the	
effect of metformin discontinuation on body weight: a 24-week, randomized, double-blind, placebo-	
controlled study. J Clin Psychiatry 74, e424–430. doi:10.4088/JCP.12m08186	
<u>Cochrane Informatics & Knowledge Management Department, 2015. RevMan.</u> De Hert, M., Detraux, J., van Winkel, R., Yu, W., Correll, C.U., 2011. Metabolic and cardiovascular adverse	
effects associated with antipsychotic drugs. Nat Rev Endocrinol 8, 114–126.	Formettada Coonich (Marriso)
doi:10.1038/nrendo.2011.156	 Formatted: Spanish (Mexico)
De Luca, V., Mueller, D.J., de Bartolomeis, A., Kennedy, J.L., 2007. Association of the HTR2C gene and	
antipsychotic induced weight gain: a meta-analysis. Int. J. Neuropsychopharmacol. 10, 697–704.	
doi:10.1017/S1461145707007547	
European Medicines Agency, 2010. Questions and answers on the suspension of medicines containing	
sibutramine.	
Fan, X., Borba, C.P.C., Copeland, P., Hayden, D., Freudenreich, O., Goff, D.C., Henderson, D.C., 2013. Metabolic	
effects of adjunctive aripiprazole in clozapine-treated patients with schizophrenia. Acta Psychiatr	
Scand 127, 217–226. doi:10.1111/acps.12009	
Faulkner, G., Cohn, T., Remington, G., 2007. Interventions to reduce weight gain in schizophrenia, in: Cochrane	
Database of Systematic Reviews. John Wiley & Sons, Ltd.	
Faulkner, G., Soundy, A.A., Lloyd, K., 2003. Schizophrenia and weight management: a systematic review of	
interventions to control weight. Acta Psychiatr Scand 108, 324–332.	
interventions to control weight. Acta i sychiati scana 100, 524–552.	

- And Meta-analysis of Pharmacological Interventions for Weight Gain from Antipsychotics and Mood

 Stabilizers. Curr Psychiatry Rev 8, 25–36. doi:10.2174/157340012798994867
- Fleischhacker, W.W., Heikkinen, M.E., Olié, J.-P., Landsberg, W., Dewaele, P., McQuade, R.D., Loze, J.-Y.,

 Hennicken, D., Kerselaers, W., 2010. Effects of adjunctive treatment with aripiprazole on body weight

 and clinical efficacy in schizophrenia patients treated with clozapine: a randomized, double-blind,

 placebo-controlled
 trial.

 Int.
 J.

 Neuropsychopharmacol.
 13,

 1115–1125.

 doi:10.1017/S1461145710000490
- Freudenreich, O., Henderson, D.C., Macklin, E.A., Evins, A.E., Fan, X., Cather, C., Walsh, J.P., Goff, D.C., 2009. Modafinil for clozapine-treated schizophrenia patients: a double-blind, placebo-controlled pilot trial. J Clin Psychiatry 70, 1674–1680. doi:10.4088/JCP.08m04683
- Friedman, J.I., Carpenter, D., Lu, J., Fan, J., Tang, C.Y., White, L., Parrella, M., Bowler, S., Elbaz, Z., Flanagan, L., Harvey, P.D., 2008. A pilot study of adjunctive atomoxetine treatment to second-generation antipsychotics for cognitive impairment in schizophrenia. J Clin Psychopharmacol 28, 59–63. doi:10.1097/jcp.0b013e318161318f
- Gianfrancesco, F.D., Grogg, A.L., Mahmoud, R.A., Wang, R., Nasrallah, H.A., 2002. Differential effects of risperidone, olanzapine, clozapine, and conventional antipsychotics on type 2 diabetes: findings from a large health plan database. J Clin Psychiatry 63, 920–930.
- Hebrani, P., Manteghi, A.A., Behdani, F., Hessami, E., 2015. Double-blind, randomized, clinical trial of metformin as add-on treatment with clozapine in treatment of schizophrenia disorder. Journal of <u>Research in Medical Sciences 20, 364–71.</u>
- Henderson, D.C., Copeland, P.M., Daley, T.B., Borba, C.P., Cather, C., Nguyen, D.D., Louie, P.M., Evins, A.E., <u>Freudenreich, O., Hayden, D., Goff, D.C., 2005. A double-blind, placebo-controlled trial of sibutramine</u> <u>for olanzapine-associated weight gain. Am J Psychiatry 162, 954–962. doi:10.1176/appi.ajp.162.5.954</u>
- Henderson, D.C., Fan, X., Copeland, P.M., Borba, C.P., Daley, T.B., Nguyen, D.D., Zhang, H., Hayden, D.,

 Freudenreich, O., Cather, C., Evins, A.E., Goff, D.C., 2007. A double-blind, placebo-controlled trial of

 sibutramine
 for
 clozapine-associated
 weight
 gain.
 Acta
 Psychiatr
 Scand
 115,
 101–105.

 doi:10.1111/j.1600-0447.2006.00855.x
 Acta
 Psychiatr
 Scand
 115,
 101–105.
- Henderson, D.C., Fan, X., Sharma, B., Copeland, P.M., Borba, C.P., Boxill, R., Freudenreich, O., Cather, C., Eden Evins, A., Goff, D.C., 2009. A double-blind, placebo-controlled trial of rosiglitazone for clozapineinduced glucose metabolism impairment in patients with schizophrenia. Acta Psychiatr Scand 119, 457–465. doi:10.1111/j.1600-0447.2008.01325.x
- Henderson, D.C., Freudenreich, O., Borba, C.P.C., Wang, X., Copeland, P.M., Macklin, E., Fan, X., Cather, C., Goff, D.C., 2011. Effects of modafinil on weight, glucose and lipid metabolism in clozapine-treated patients with schizophrenia. Schizophr. Res. 130, 53–56. doi:10.1016/j.schres.2011.04.009
- Higgins, J.P.T., Thompson, S.G., Deeks, J.J., Altman, D.G., 2003. Measuring inconsistency in meta-analyses. BMJ 327, 557–560. doi:10.1136/bmj.327.7414.557
- Hong, C.-J., Lin, C.-H., Yu, Y.W.-Y., Chang, S.-C., Wang, S.-Y., Tsai, S.-J., 2002. Genetic variant of the histamine-1 receptor (glu349asp) and body weight change during clozapine treatment. Psychiatr. Genet. 12, 169– 171.
- Joffe, G., Takala, P., Tchoukhine, E., Hakko, H., Raidma, M., Putkonen, H., Eronen, M., Räsänen, P., 2008. Orlistat in clozapine- or olanzapine-treated patients with overweight or obesity: a 16-week randomized, double-blind, placebo-controlled trial. J Clin Psychiatry 69, 706–711.
- Kernan, W.N., Viscoli, C.M., Brass, L.M., Broderick, J.P., Brott, T., Feldmann, E., Morgenstern, L.B., Wilterdink, J.L., Horwitz, R.I., 2000. Phenylpropanolamine and the Risk of Hemorrhagic Stroke. New England Journal of Medicine 343, 1826–1832. doi:10.1056/NEJM200012213432501
- Ko, Y.-H., Joe, S.-H., Jung, I.-K., Kim, S.-H., 2005. Topiramate as an adjuvant treatment with atypical antipsychotics in schizophrenic patients experiencing weight gain. Clin Neuropharmacol 28, 169–175.
- Lett, T.A.P., Wallace, T.J.M., Chowdhury, N.I., Tiwari, A.K., Kennedy, J.L., Müller, D.J., 2012. Pharmacogenetics of antipsychotic-induced weight gain: review and clinical implications. Mol. Psychiatry 17, 242–266. doi:10.1038/mp.2011.109
- Leucht, S., Cipriani, A., Spineli, L., Mavridis, D., Orey, D., Richter, F., Samara, M., Barbui, C., Engel, R.R., Geddes, J.R., Kissling, W., Stapf, M.P., Lässig, B., Salanti, G., Davis, J.M., 2013. Comparative efficacy and tolerability of 15 antipsychotic drugs in schizophrenia: a multiple-treatments meta-analysis. Lancet 382, 951–962. doi:10.1016/S0140-6736(13)60733-3
- Lucas, K.H., Kaplan-Machlis, B., 2001. Orlistat--a novel weight loss therapy. Ann Pharmacother 35, 314–328.

- Maayan, L., Vakhrusheva, J., Correll, C.U., 2010. Effectiveness of medications used to attenuate antipsychoticrelated weight gain and metabolic abnormalities: a systematic review and meta-analysis. Neuropsychopharmacology 35, 1520–1530. doi:10.1038/npp.2010.21
- Müller, D.J., Muglia, P., Fortune, T., Kennedy, J.L., 2004. Pharmacogenetics of antipsychotic-induced weight gain. Pharmacological Research, Trends in pharmacogenomics 49, 309–329. doi:10.1016/j.phrs.2003.05.001
- Muscatello, M.R.A., Bruno, A., Pandolfo, G., Micò, U., Bellinghieri, P.M., Scimeca, G., Cacciola, M., Campolo, D.,

 Settineri, S., Zoccali, R., 2011. Topiramate augmentation of clozapine in schizophrenia: a double-blind,

 placebo-controlled
 study.
 J.
 Psychopharmacol.
 (Oxford)
 25,
 667–674.

 doi:10.1177/0269881110372548

 </t
- NICE, 2014. CG178 Psychosis and schizophrenia in adults: NICE guideline [WWW Document]. NICE. URL http://www.nice.org.uk/ (accessed 6.12.14).

Novartis, 2002. Clozaril. Summary of product characteristics for the FDA.

- Padwal, R., Li, S.K., Lau, D.C.W., 2004. Long-term pharmacotherapy for obesity and overweight. Cochrane Database Syst Rev CD004094. doi:10.1002/14651858.CD004094.pub2
- Reynolds, G.P., 2012. Pharmacogenetic Aspects of Antipsychotic Drug-induced Weight Gain A Critical Review. Clin Psychopharmacol Neurosci 10, 71–77. doi:10.9758/cpn.2012.10.2.71
- Reynolds, G.P., Kirk, S.L., 2010. Metabolic side effects of antipsychotic drug treatment--pharmacological mechanisms. Pharmacol. Ther. 125, 169–179. doi:10.1016/j.pharmthera.2009.10.010
- Rietschel, M., Naber, D., Fimmers, R., Möller, H.J., Propping, P., Nöthen, M.M., 1997. Efficacy and side-effects of clozapine not associated with variation in the 5-HT2C receptor. Neuroreport 8, 1999–2003.
- Saha, S., Chant, D., McGrath, J., 2007. A systematic review of mortality in schizophrenia: is the differential mortality gap worsening over time? Arch. Gen. Psychiatry 64, 1123–1131. doi:10.1001/archpsyc.64.10.1123
- Schulz, K.F., Altman, D.G., Moher, D., for the CONSORT Group, 2010. CONSORT 2010 Statement: Updated Guidelines for Reporting Parallel Group Randomised Trials. PLoS Med 7, e1000251. doi:10.1371/journal.pmed.1000251
- Sicard, M.N., Zai, C.C., Tiwari, A.K., Souza, R.P., Meltzer, H.Y., Lieberman, J.A., Kennedy, J.L., Müller, D.J., 2010. Polymorphisms of the HTR2C gene and antipsychotic-induced weight gain: an update and metaanalysis. Pharmacogenomics 11, 1561–1571. doi:10.2217/pgs.10.123
- Spencer, T., Biederman, J., Wilens, T., Prince, J., Hatch, M., Jones, J., Harding, M., Faraone, S.V., Seidman, L., 1998. Effectiveness and tolerability of tomoxetine in adults with attention deficit hyperactivity disorder. Am J Psychiatry 155, 693–695.
- Sudhakar, T., Rao, Gp., Prasuna, Pl., Vijay Sagar, Kj., 2008. Study of effects of modafinil add-on therapy on excessive day time drowsiness and weight gain in patients on atypical antipsychotics. Indian Journal of Psychological Medicine 30, 24. doi:10.4103/0253-7176.43131
- Tchoukhine, E., Takala, P., Hakko, H., Raidma, M., Putkonen, H., Rasanen, P., Terevnikov, V., Stenberg, J.H.,

 Eronen, M., Joffe, G., 2011. Orlistat in Clozapine- or Olanzapine-Treated Patients With Overweight or

 Obesity: A 16-Week Open-Label Extension Phase and Both Phases of a Randomized Controlled Trial.

 Journal of Clinical Psychiatry 72, 326–330. doi:Article
- Kühnau, W., Schmidtke, J., Remschmidt, H., Hebebrand, J., 2005. Clozapine-induced weight gain: a study in monozygotic twins and same-sex sib pairs. Psychiatr. Genet. 15, 285–289.
- Thompson, A., Shaw, M., Harrison, G., Ho, D., Gunnell, D., Verne, J., 2004. Patterns of hospital admission for adult psychiatric illness in England: analysis of Hospital Episode Statistics data. The British Journal of Psychiatry 185, 334–341. doi:10.1192/bjp.185.4.334
- Vehof, J., Risselada, A.J., Al Hadithy, A.F.Y., Burger, H., Snieder, H., Wilffert, B., Arends, J., Wunderink, L., Knegtering, H., Wiersma, D., Cohen, D., Mulder, H., Bruggeman, R., 2011. Association of genetic variants of the histamine H1 and muscarinic M3 receptors with BMI and HbA1c values in patients on antipsychotic medication. Psychopharmacology (Berl.) 216, 257–265. doi:10.1007/s00213-011-2211-x
- Wang, M., Tong, J., Zhu, G., Liang, G., Yan, H., Wang, X., 2012. Metformin for treatment of antipsychoticinduced weight gain: a randomized, placebo-controlled study. Schizophr. Res. 138, 54–57. doi:10.1016/j.schres.2012.02.021
- Whitney, Z., Procyshyn, R.M., Fredrikson, D.H., Barr, A.M., 2015. Treatment of clozapine-associated weight gain: a systematic review. Eur. J. Clin. Pharmacol. 71, 389–401. doi:10.1007/s00228-015-1807-1
- Wiernsperger, N.F., Bailey, C.J., 1999. The antihyperglycaemic effect of metformin: therapeutic and cellular mechanisms. Drugs 58 Suppl 1, 31–39; discussion 75–82.

Wirshing, D.A., Wirshing, W.C., Kysar, L., Berisford, M.A., Goldstein, D., Pashdag, J., Mintz, J., Marder, S.R., 1999. Novel antipsychotics: comparison of weight gain liabilities. J Clin Psychiatry 60, 358–363.

- Wu, M.-K., Wang, C.-K., Bai, Y.-M., Huang, C.-Y., Lee, S.-D., 2007. Outcomes of obese, clozapine-treated

 inpatients with schizophrenia placed on a six-month diet and physical activity program. Psychiatr Serv

 58, 544–550. doi:10.1176/appi.ps.58.4.544
- Yamada, J., Sugimoto, Y., Yoshikawa, T., Noma, T., Horisaka, K., 1996. The effects of peripheral serotonin2 receptor agonist on food intake of rats. Adv. Exp. Med. Biol. 398, 555–557.
- Yevtushenko, O., Lafferty, C., Aziz, V., Tyson, A., Jamil, N., Reynolds, G.P., 2007. Pharmacogenetics of weight gain and obesity following clozapine treatment. European Psychiatry, 15th AEP Congress Abstract book 15th AEP Congress 22, Supplement 1, S318. doi:10.1016/j.eurpsy.2007.01.1058
- <u>Yki-Järvinen, H., 2004. Thiazolidinediones. New England Journal of Medicine 351, 1106–1118.</u> <u>doi:10.1056/NEJMra041001</u>
- Afshar, H., Roohafza, H., Mousavi, G., Golchin, S., Toghianifar, N., Sadeghi, M., Talaei, M., 2009. Topiramate add-on treatment in schizophrenia: a randomised, double-blind, placebo-controlled-clinical trial. J. Psychopharmacol. (Oxford) 23, 157–162. doi:10.1177/0269881108089816
- Allison, D.B., Mentore, J.L., Heo, M., Chandler, L.P., Cappelleri, J.C., Infante, M.C., Weiden, P.J., 1999. Antipsychotic induced weight gain: a comprehensive research synthesis. Am J Psychiatry 156, 1686– 1696.
- Bai, Y.M., Lin, C. C., Chen, J. Y., Chen, T.T., Su, T. P., Chou, P., 2011. Association of weight gain and metabolic syndrome in patients taking clozapine: an 8 year cohort study. J Clin Psychiatry 72, 751 756. doi:10.4088/JCP.09m05402yel
- Ball, M.P., Warren, K.R., Feldman, S., McMahon, R.P., Kelly, D.L., Buchanan, R.W., 2011. Placebo-controlled trial of atomoxetine for weight reduction in people with schizophrenia treated with clozapine or olanzapine. Clin Schizophr Relat Psychoses 5, 17–25. doi:10.3371/CSRP.5.1.3
- Bodén, R., Edman, G., Reutfors, J., Ostenson, C. G., Osby, U., 2013. A comparison of cardiovascular risk factors for ten antipsychotic drugs in clinical practice. Neuropsychiatr Dis Treat 9, 371–377. doi:10.2147/NDT.S40554
- Borovicka, M.C., Fuller, M.A., Konicki, P.E., White, J.C., Steele, V.M., Jaskiw, G.E., 2002. Phenylpropanolamine appears not to promote weight loss in patients with schizophrenia who have gained weight during clozapine treatment. J Clin Psychiatry 63, 345–348.
- Brenner, H.D., Dencker, S.J., Goldstein, M.J., Hubbard, J.W., Keegan, D.L., Kruger, G., Kulhanek, F., Liberman, R.P., Malm, U., Midha, K.K., 1990. At Issue: Defining Treatment Refractoriness in Schizophrenia. Schizophr Bull 16, 551–561. doi:10.1093/schbul/16.4.551
- Carrizo, E., Fernández, V., Connell, L., Sandia, I., Prieto, D., Mogollón, J., Valbuena, D., Fernández, I., de Baptista, E.A., Baptista, T., 2009. Extended release metformin for metabolic control assistance during prolonged clozapine administration: a 14 week, double-blind, parallel group, placebo-controlled study. Schizophr. Res. 113, 19–26. doi:10.1016/j.schres.2009.05.007
- Chen, C.-H., Huang, M.-C., Kao, C.-F., Lin, S.-K., Kuo, P.-H., Chiu, C.-C., Lu, M.-L., 2013. Effects of adjunctive metformin on metabolic traits in nondiabetic clozapine-treated patients with schizophrenia and the effect of metformin discontinuation on body weight: a 24-week, randomized, double-blind, placebo-controlled study. J Clin Psychiatry 74, e424–430. doi:10.4088/JCP.12m08186
- Cochrane Informatics & Knowledge Management Department, 2015. RevMan.
- De Hert, M., Detraux, J., van Winkel, R., Yu, W., Correll, C.U., 2011. Metabolic and cardiovascular adverse effects associated with antipsychotic drugs. Nat Rev Endocrinol 8, 114–126. doi:10.1038/nrendo.2011.156
- European Medicines Agency, 2010. Questions and answers on the suspension of medicines containing sibutramine.
- Fan, X., Borba, C.P.C., Copeland, P., Hayden, D., Freudenreich, O., Goff, D.C., Henderson, D.C., 2013. Metabolic effects of adjunctive aripiprazole in clozapine treated patients with schizophrenia. Acta Psychiatr Scand 127, 217–226. doi:10.1111/acps.12009
- Faulkner, G., Cohn, T., Remington, G., 2007. Interventions to reduce weight gain in schizophrenia, in: Cochrane Database of Systematic Reviews. John Wiley & Sons, Ltd.
- Faulkner, G., Soundy, A.A., Lloyd, K., 2003. Schizophrenia and weight management: a systematic review of interventions to control weight. Acta Psychiatr Scand 108, 324–332.
- Fiedorowicz, J.G., Miller, D.D., Bishop, J.R., Calarge, C.A., Ellingrod, V.L., Haynes, W.G., 2012. Systematic Review and Meta-analysis of Pharmacological Interventions for Weight Gain from Antipsychotics and Mood Stabilizers. Curr Psychiatry Rev 8, 25–36. doi:10.2174/157340012798994867

Formatted: Spanish (Mexico)

Formatted: English (United Kingdom)

- Fleischhacker, W.W., Heikkinen, M.E., Olié, J. P., Landsberg, W., Dewaele, P., McQuade, R.D., Loze, J. Y., Hennicken, D., Kerselaers, W., 2010. Effects of adjunctive treatment with aripiprazole on body weight and clinical efficacy in schizophrenia patients treated with clozapine: a randomized, double blind, placebo-controlled trial. Int. J. Neuropsychopharmacol. 13, 1115–1125. doi:10.1017/S1461145710000490
- Freudenreich, O., Henderson, D.C., Macklin, E.A., Evins, A.E., Fan, X., Cather, C., Walsh, J.P., Goff, D.C., 2009. Modafinil for clozapine-treated schizophrenia patients: a double-blind, placebo-controlled pilot trial. J Clin Psychiatry 70, 1674–1680. doi:10.4088/JCP.08m04683
- Friedman, J.I., Carpenter, D., Lu, J., Fan, J., Tang, C.Y., White, L., Parrella, M., Bowler, S., Elbaz, Z., Flanagan, L., Harvey, P.D., 2008. A pilot study of adjunctive atomoxetine treatment to second generation antipsychotics for cognitive impairment in schizophrenia. J Clin Psychopharmacol 28, 59–63. doi:10.1097/icp.0b013e318161318f
- Gianfrancesco, F.D., Grogg, A.L., Mahmoud, R.A., Wang, R., Nasrallah, H.A., 2002. Differential effects of risperidone, olanzapine, clozapine, and conventional antipsychotics on type 2 diabetes: findings from a large health plan database. J Clin Psychiatry 63, 920–930.
- Hebrani, P., Manteghi, A.A., Behdani, F., Hessami, E., 2015. Double-blind, randomized, clinical trial of metformin as add-on treatment with clozapine in treatment of schizophrenia disorder. Journal of Research in Medical Sciences 20, 364–71.
- Henderson, D.C., Copeland, P.M., Daley, T.B., Borba, C.P., Cather, C., Nguyen, D.D., Louie, P.M., Evins, A.E., Freudenreich, O., Hayden, D., Goff, D.C., 2005. A double blind, placebo controlled trial of sibutramine for olanzapine-associated weight gain. Am J Psychiatry 162, 954–962. doi:10.1176/appi.ajp.162.5.954
- Henderson, D.C., Fan, X., Copeland, P.M., Borba, C.P., Daley, T.B., Nguyen, D.D., Zhang, H., Hayden, D., Freudenreich, O., Cather, C., Evins, A.E., Goff, D.C., 2007. A double-blind, placebo-controlled trial of sibutramine for clozapine-associated weight gain. Acta Psychiatr Scand 115, 101–105. doi:10.1111/j.1600-0447.2006.00855.x
- Henderson, D.C., Fan, X., Sharma, B., Copeland, P.M., Borba, C.P., Boxill, R., Freudenreich, O., Cather, C., Eden Evins, A., Goff, D.C., 2009. A double-blind, placebo-controlled trial of rosiglitazone for clozapineinduced glucose metabolism impairment in patients with schizophrenia. Acta Psychiatr Scand 119, 457–465. doi:10.1111/j.1600-0447.2008.01325.x
- Henderson, D.C., Freudenreich, O., Borba, C.P.C., Wang, X., Copeland, P.M., Macklin, E., Fan, X., Cather, C., Goff, D.C., 2011. Effects of modafinil on weight, glucose and lipid metabolism in clozapine-treated patients with schizophrenia. Schizophr. Res. 130, 53–56. doi:10.1016/j.schres.2011.04.009
- Higgins, J.P.T., Thompson, S.G., Deeks, J.J., Altman, D.G., 2003. Measuring inconsistency in meta-analyses. BMJ 327, 557–560. doi:10.1136/bmj.327.7414.557
- Joffe, G., Takala, P., Tchoukhine, E., Hakko, H., Raidma, M., Putkonen, H., Eronen, M., Räsänen, P., 2008. Orlistat in clozapine or olanzapine treated patients with overweight or obesity: a 16-week randomized, double-blind, placebo-controlled trial. J Clin Psychiatry 69, 706–711.
- Kernan, W.N., Viscoli, C.M., Brass, L.M., Broderick, J.P., Brott, T., Feldmann, E., Morgenstern, L.B., Wilterdink, J.L., Horwitz, R.I., 2000. Phenylpropanolamine and the Risk of Hemorrhagic Stroke. New England Journal of Medicine 343, 1826–1832. doi:10.1056/NEJM200012213432501
- Ko, Y.-H., Joe, S.-H., Jung, I.-K., Kim, S.-H., 2005. Topiramate as an adjuvant treatment with atypical antipsychotics in schizophrenic patients experiencing weight gain. Clin Neuropharmacol 28, 169–175.
- Leucht, S., Cipriani, A., Spineli, L., Mavridis, D., Orey, D., Richter, F., Samara, M., Barbui, C., Engel, R.R., Geddes, J.R., Kissling, W., Stapf, M.P., Lässig, B., Salanti, G., Davis, J.M., 2013. Comparative efficacy and tolerability of 15 antipsychotic drugs in schizophrenia: a multiple treatments meta-analysis. Lancet 382, 951–962. doi:10.1016/S0140-6736(13)60733-3

Lucas, K.H., Kaplan-Machlis, B., 2001. Orlistat – a novel weight loss therapy. Ann Pharmacother 35, 314–328.

- Maayan, L., Vakhrusheva, J., Correll, C.U., 2010. Effectiveness of medications used to attenuate antipsychoticrelated weight gain and metabolic abnormalities: a systematic review and meta-analysis. Neuropsychopharmacology 35, 1520–1530. doi:10.1038/npp.2010.21
- NICE, 2014. CG178 Psychosis and schizophrenia in adults: NICE guideline [WWW Document]. NICE. URL http://www.nice.org.uk/ (accessed 6.12.14).

Novartis, 2002. Clozaril. Summary of product characteristics for the FDA.

Padwal, R., Li, S.K., Lau, D.C.W., 2004. Long term pharmacotherapy for obesity and overweight. Cochrane Database Syst Rev CD004094. doi:10.1002/14651858.CD004094.pub2

- Saha, S., Chant, D., McGrath, J., 2007. A systematic review of mortality in schizophrenia: is the differential mortality gap worsening over time? Arch. Gen. Psychiatry 64, 1123–1131. doi:10.1001/archpsyc.64.10.1123
- Schulz, K.F., Altman, D.G., Moher, D., for the CONSORT Group, 2010. CONSORT 2010 Statement: Updated Guidelines for Reporting Parallel Group Randomised Trials. PLoS Med 7, e1000251. doi:10.1371/journal.pmed.1000251
- Spencer, T., Biederman, J., Wilens, T., Prince, J., Hatch, M., Jones, J., Harding, M., Faraone, S.V., Seidman, L., 1998. Effectiveness and tolerability of tomoxetine in adults with attention deficit hyperactivity disorder. Am J Psychiatry 155, 693–695.
- Sudhakar, T., Rao, Gp., Prasuna, Pl., Vijay Sagar, Kj., 2008. Study of effects of modafinil add-on therapy on excessive day time drowsiness and weight gain in patients on atypical antipsychotics. Indian Journal of Psychological Medicine 30, 24. doi:10.4103/0253-7176.43131
- Tchoukhine, E., Takala, P., Hakko, H., Raidma, M., Putkonen, H., Rasanen, P., Terevnikov, V., Stenberg, J.H., Eronen, M., Joffe, G., 2011. Orlistat in Clozapine– or Olanzapine–Treated Patients With Overweight or Obesity: A 16-Week Open-Label Extension Phase and Both Phases of a Randomized Controlled Trial. Journal of Clinical Psychiatry 72, 326–330. doi:Article
- Thompson, A., Shaw, M., Harrison, G., Ho, D., Gunnell, D., Verne, J., 2004. Patterns of hospital admission for adult psychiatric illness in England: analysis of Hospital Episode Statistics data. The British Journal of Psychiatry 185, 334–341. doi:10.1192/bjp.185.4.334
- Whitney, Z., Procyshyn, R.M., Fredrikson, D.H., Barr, A.M., 2015. Treatment of clozapine associated weight gain: a systematic review. Eur. J. Clin. Pharmacol. 71, 389–401. doi:10.1007/s00228-015-1807-1
- Wu, M. K., Wang, C. K., Bai, Y. M., Huang, C. Y., Lee, S. D., 2007. Outcomes of obese, clozapine-treated inpatients with schizophrenia placed on a six month diet and physical activity program. Psychiatr Serv 58, 544–550. doi:10.1176/appi.ps.58.4.544
- Yki Järvinen, H., 2004. Thiazolidinediones. New England Journal of Medicine 351, 1106–1118. doi:10.1056/NEJMra041001

Figure legend

Figure 1. Study flow diagram for systematic review. PubMed and Embase were searched from their inception until 1st December, 2015. The key search terms used included 'randomised controlled trial', intervention, treatment, BMI, obesity, metabolic syndrome, and generic and proprietary terms for clozapine (see Methods). Figure 1. Study flow diagram for systematic review.

Figure 2.

- A: Meta-analysis of metformin on BMI.
- B: Meta-analysis of metformin on waist circumference.
- C: Meta-analysis of metformin on fasting blood glucose levels.
- D: Meta-analysis of metformin on HDL cholesterol levels.
- E Meta-analysis of metformin on triglyceride levels.

Study	Country	Treatment	n	% on clozapi ne	Population	Follow- up	Effects on weight (kg) and central obesity	Effects on Body Mass Index (kg/m2)	Effects on lipids	Effects on glucose	Effects on symptom s	CONSOR T Score*
				1	Pharmacolog	ical Stud	ies					
Carrizo (2009)	Venezue la	Metformin 500mg/day for 2 weeks, then 1000mg/day	61	100%	Out-patients	14 weeks	-1.87kg metformin vs. +0.16kg in placebo.	N/A	Increased HDL in treatment group.	Reduced insulin levels in treatment group.	No significan t changes in BPRS scores.	75%
Chen (2013)	China	Metformin 1500mg/day	55	100%	Out- patients. BMI >24 or metabolic abnormalitie s	24 weeks on treatme nt + 24 weeks without.	-3.2kg at 24 weeks (effect lost when metformin stopped).	-1.2 at 24 weeks (effect lost when metformin stopped)	Reduction in triglyceride s in metformin group.	Reduced fasting glucose in treatment group.	No significan t changes in PANSS scores.	80%
Hebrani (2015)	Iran	Metformin 500mg/day for 1 week, then 1000mg/day	37	100%	In-patients with a BMI >25	16 weeks on treatme nt + 4 weeks without.	- 1.7cm waist circumferenc e metformin vs. +1.0cm placebo.	-1.23 metformin vs. +0.01 placebo.	Reduced HDL	No difference s in fasting glucose levels.	No significan t changes in BPRS scores.	69%
Henderson (2009)	USA	Rosiglitazone 4mg/day	18	100%	Out-patients Insulin resistance or impaired glucose metabolism.	8 weeks	No significant difference in weight, weight circumferenc e or waist- hip ratio.	No significant difference s	Reduced small LDL particle in treatment group.	No significant changes.	No significan t changes in PANSS scores.	53%

Joffe (2008)	Finland	Orlistat 360mg/day	63	79%	90% inpatients, 10% outpatients receiving clozapine or olanzapine. BMI 28 - 43.	16 weeks	-2.36 kg Orlistat vs. +0.62kg placebo in men. Women did not benefit.	N/A	Reduced LDL in placebo.	No significant changes.	N/A	69%
Afshar (2009)	Iran	Topiramate 300mg/day with 25mg increments as required every 4 days	32	100%	Out-patients	8 weeks	Weight loss in 37.5% topiramate vs. 6.2% placebo. Exact figures N/A.	-0.91 topiramat e +0.21 placebo	N/A	N/A	Reductio n in all 3 categorie s of the PANSS in topiramat e group.	64%
Behdani (2011)	Iran	Topiramate (200 – 300mg/day)	80	100%	In-patients	17 weeks	Weight loss in 15% topiramate vs. 0% placebo.	N/A	N/A	N/A	No significan t changes in PANSS scores.	63%
Muscatello (2011)	Italy	Topiramate (200mg/day)	60	100%	Out-patients	24 weeks	-1.0 kg in topiramate group (placebo not reported)	N/A	N/A	N/A	No differenc es in BPRS. Bizarre behaviou r reduction in topiramat e group	63%

Henderson (2011)	USA	Modafinil 300mg/day	35	100%	Out-patients	8 weeks	No significant differences in weight	No significant difference s	No significant differences	No significant difference s in glucose levels or insulin resistance	No significan t differenc es in negative symptom s or cognition	64%
Henderson (2007)	USA	Sibutramine 5-15mg/day	21	100%	Out- patients. BMI >30 or >27 with cardiovascul ar risk factors.	12 weeks	No significant differences in weight or waist circumferenc e.	No significant difference s	No significant changes.	No significant changes.	No significan t changes in PANSS scores.	59%
Borovicka (2002)	USA	Phenylpropanolam ine 75mg/day	16	100%	Out- patients. Gained >10% of baseline body weight	12 weeks	No significant differences in weight	N/A	No significant changes.	No significant changes.	No significan t changes in PANSS scores.	55%
Fleischhack er (2010)	Multi- centre (10 Europea n countries and South Africa)	Aripiprazole 5-15mg/day	20 7	100%	Out- patients. >2.5kg weight gain.	16 weeks + 12 weeks open- label extensio n	-2.53kg aripiprazole vs0.38kg placebo 2cm waist circumferenc e aripiprazole vs. 0cm placebo.	-0.8 aripiprazo le vs. 0.0 placebo.	Reduced LDL and cholesterol in treatment group. No difference in triglyceride s or HDL levels.	No significant changes.	No significan t changes in PANSS scores.	81%

Fan (2013)	USA	Aripiprazole 15mg/day	30	100%	Out-patients	8 weeks	No difference in weight or waist circumferenc e. Reduced lean mass in treatment group -1.1 ± 1.6 kg aripiprazole vs $0.6 \pm$ 1.6kg in placebo.	No significant difference s	Reduced LDL plasma levels and LDL particle numbers in treatment group. No differences in cholesterol, HDL, or triglyceride s.	Increased insulin- independe nt glucose clearance rate in treatment group.	No significan t change in PANSS scores.	64%
				No	n-Pharmacol	logical St	<u>udies</u>					
Wu (2007)	China	Calorie restriction (1300- 1500kcal/day for women and 1600- 1800 kcal/day for men) and exercise 3 times per week (600-750kcal of exercise per week)	53	100%	In-patients. BMI > 27.	6 months	-4.2kg treatment group vs. +1kg controls. -3.3cm hip and -3.3cm waist circumferenc e treatment group vs. +0.3cm & +0.01cm controls.	-1.59 treatment group vs. +0.35 controls	Reduced triglyceride s in treatment group.	Reduced insulin levels in treatment group.	N/A	58%
					<u>Combinatio</u>	n Studies	<u>s</u>					

Table 1. Randomised controlled trials for obesity and metabolic syndrome in patients treated with clozapine. *The CONSORT score reflects the proportion of applicable standards according to the CONSORT checklist (Schulz et al., 2010). Higher scores reflect higher quality of trial reporting.

Figure 1

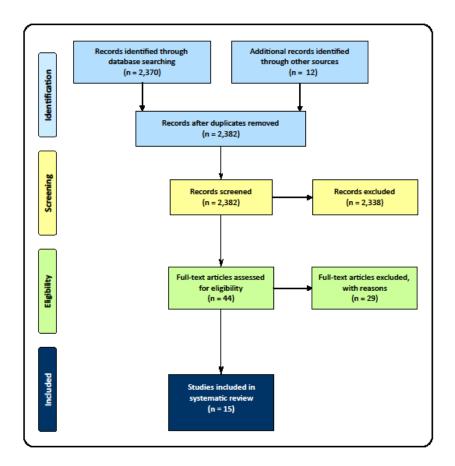


Figure 2

A

	Met	form	in	Pla	acebo	0		Mean Difference	Mean Difference
Study or Subgroup	Mean	SD	Total	Mean	SD	Total	Weight	IV, Fixed, 95% CI	IV, Fixed, 95% Cl
Carrizo 2009	-0.68	1	24	0.05	0.9	30	36.4%	-0.73 [-1.24, -0.22]	
Chen 2013	-0.8	1	28	0	0.9	27	38.0%	-0.80 [-1.30, -0.30]	_
Hebrani 2015	-1.23	1	19	0.01	0.9	18	25.6%	-1.24 [-1.85, -0.63]	
Total (95% CI)			71			75	100.0%	-0.89 [-1.20, -0.58]	◆
Heterogeneity: Chi ² =	= 1.75, df	= 2 (F	P = 0.40	2); I² = 0	%				
Test for overall effect	: Z = 5.61	(P <	0.0000	01)					Favours Metformin Favours Placebo

В

	Met	form	in	Pla	icebo	0		Mean Difference	Mean Difference
Study or Subgroup	Mean	SD	Total	Mean	SD	Total	Weight	IV, Fixed, 95% Cl	IV, Fixed, 95% Cl
Carrizo 2009	-1.4	3.5	24	0.2	3.6	30	36.8%	-1.60 [-3.50, 0.30]	
Chen 2013	-1.2	3.5	28	-0.1	3.6	27	37.8%	-1.10 [-2.98, 0.78]	
Hebrani 2015	-1.7	3.5	19	1	3.6	18	25.4%	-2.70 [-4.99, -0.41]	
Total (95% CI)			71			75	100.0%	-1.69 [-2.84, -0.54]	•
Heterogeneity: Chi ² =	1.14, df	= 2 (F	P = 0.57	7); I 2 = 0	%				
Test for overall effect:	Z = 2.87	(P =	0.004)						-4 -2 U 2 4 Favours Metformin Favours Placebo

Study or Subgroup Mean SD Total Mean SD Total Mean SD Total Weight IV, Fixed, 95% CI Mean Difference IV, Fixed, 95% CI Carrizo 2009 -0.1 18.4 24 2.2 18.3 30 36.7% -2.30 [-12.15, 7.55] IV, Fixed, 95% CI Chen 2013 -13.1 18.4 28 -1.2 18.3 27 37.9% -11.90 [-21.60, -2.20] IV IV

D

С

	Met	form	in	Pla	acebo	0		Mean Difference	Mean Difference
Study or Subgroup	Mean	SD	Total	Mean	SD	Total	Weight	IV, Fixed, 95% Cl	IV, Fixed, 95% CI
Carrizo 2009	-3.8	7.5	24	1.8	3.7	30	34.9%	-5.60 [-8.88, -2.32]	_
Chen 2013	3.1	7.5	28	1.9	3.7	27	38.8%	1.20 [-1.91, 4.31]	
Hebrani 2015	12.8	7.5	19	13.18	3.7	18	26.3%	-0.38 [-4.16, 3.40]	
Total (95% CI)			71			75	100.0%	-1.59 [-3.53, 0.35]	•
Heterogeneity: Chi² = Test for overall effect	•			1 0); I² =	78%				-10 -5 0 5 10 Favours Metformin Favours Placebo

Е

	Met	ormi	n	PI	acebo			Mean Difference	Mean Difference
Study or Subgroup	Mean	SD	Total	Mean	SD	Total	Weight	IV, Fixed, 95% CI	IV, Fixed, 95% Cl
Carrizo 2009	-4.1	80	24	2.9	82.4	30	37.0%	-7.00 [-50.52, 36.52]	
Chen 2013	-16.5	80	28	9.8	82.4	27	38.0%	-26.30 [-69.24, 16.64]	
Hebrani 2015	-15.77	80	19	22.83	84.2	18	25.0%	-38.60 [-91.58, 14.38]	
Total (95% CI)			71			75	100.0%	-22.23 [-48.70, 4.25]	-
Heterogeneity: Chi ² = Test for overall effect); I² = 09	6				-100 -50 0 50 100 Favours Metformin Favours Placebo

Supplementary Table

Studies excluded from the systematic review	
Study reference	Reason for exclusion
Henderson et al., 2005b; Kaye, 2003; Lin et al., 2005; Masopust et al., 2008; Ozenoglu et al., 2007; Pavlovic, 2005; Pigato et al., 2009; Schaefer et al., 2007; Weaver et al., 2010	Only provided data from case reports
Aquila and Emanuel, 2000; Cole et al., 2010; Hinze-Selch et al., 2000; Kalarchian et al., 2005; Kelly et al., 2006; Li et al., 2013; Reinstein et al., 1999; Schorr et al., 2008	Not randomised controlled trials
Daumit et al., 2013; Ghanizadeh et al., 2013; Khazaal et al., 2007; Ko et al., 2005; Wang et al., 2012; Wu et al., 2008	Patient populations taking multiple antipsychotics and the proportion of those taking clozapine was less than 50%
Fernández et al., 2012; Tchoukhine et al., 2011	Data was obtained from studies already included in this review
Chukhin et al., 2013; Fernández et al., 2010	Did not provide useful data on weight or metabolic abnormalities
Lu et al., 2004	Not blinded
Englisch and Zink, 2008	Review article

Role of the funding source

The authors did not receive funding from any research funding body for the preparation of this work.

Contributors

JZ & EF designed the study and its protocol. JZ and CT carried out the literature search and data extraction. JZ, CT, and GK carried out the quality assessment of selected studies. GK carried out the meta-analysis. JZ wrote the first manuscript draft and all authors contributed to and have approved the final manuscript.

Conflict of interest

PBJ declares that, pro bono, he chaired an expert advisory group on early psychosis convened by the Otsuka-Lundbeck Alliance in December 2015. All other authors declare that they have no conflicts of interest.

Acknowledgements

The authors would like to than Professor Thomas Barnes, for some helpful suggestions in the initial stages of the preparation of this work.