Experimental constraints on Mg isotope fractionation during clay formation: Implications for the global biogeochemical cycle of Mg

Ruth S. Hindshaw^{a,1,*}, Rebecca Tosca^b, Nicholas J. Tosca^b, Edward T. Tipper^a

^aDepartment of Earth Sciences, University of Cambridge, Downing Street, Cambridge, CB2 3EQ, UK ^bDepartment of Earth Sciences, University of Oxford, South Parks Road, Oxford, OX1 3AN, UK

Abstract

The direction and magnitude of magnesium (Mg) isotope fractionation attendant to the formation of clay minerals is fundamental to the use of Mg isotopes to decipher the biogeochemical cycling of Mg in the critical zone and for the oceanic Mg budget. This study provides experimental data on the Mg fractionation factor for two smectite-group minerals (stevensite and saponite) at temperatures relevant for Earth surface processes. The resultant solids were characterised by X-ray diffraction (XRD) and Fourier-transform infrared spectroscopy (FT-IR) to confirm the mineralogy and crystallinity of the product. A series of experiments were performed to asses the impact of temperature and pH on isotope fractionation. Bulk solid samples were treated with ammonium chloride to remove exchangeable Mg in order to distinguish the Mg isotopic fractionation between these sites and octahedral sites.

All bulk and residual solids were enriched in ²⁴Mg compared to the initial solution and δ^{26} Mg values of the exchangeable pool were lower than, or within error of, the initial solution. Final solutions were either within error of, or enriched in, ²⁶Mg compared to the initial solution, depending on the fraction of Mg removed from solution (f_{Mg}). For experiments with small or negligible f_{Mg} , increasing the pH resulted in a higher reaction rate and reduced fractionation from the initial solution. This could point to a kinetic effect, but the composition of the residual solid (Mg/(Li+Mg) ratio) was also dependent on pH. The change in the composition was reflected in the wavenumber of the Mg₃-OH stretch in FT-IR data, which is a proxy for bond strength, and suggests an equilibrium control. An equilibrium control is further supported by the observation of reduced fractionation compared to the initial solution with increasing temperature. Rayleigh and batch fractionation models were fitted to the data giving fractionation factors of 0.9991 and 0.9990 respectively.

We compare our results with existing field and experimental data and suggest that the apparent contradictions surrounding the direction of Mg isotope fractionation into phyllosilicate minerals could be due to the similarity of Mg bond lengths between clay octahedral sites and dissolved Mg. Thus small changes in mineral structure or initial solution conditions may result in a change in bond length sufficient to alter the direction of fractionation, implying that the magnitude and direction of Mg isotope fractionation into clay minerals could be dependent on local field conditions. Alternatively, if the precipitation of secondary clay minerals in the field preferentially incorporates light Mg, as observed in this experimental study, this implies the contribution of carbonate weathering to dissolved Mg fluxes has been underestimated, with major implications for the global biogeochemical cycle of Mg.

Keywords:

Mg isotopes, Clay minerals, Clay synthesis, Biogeochemical cycles

1 1. Introduction

² Magnesium (Mg) is the 8th most abundant mineral in the continental crust, 5th most abundant in the mantle and ³ the 4th most abundant species in the hydrosphere (Teng, 2017). Further, Mg is an essential nutrient and plays a ⁴ fundamental role in the carbon cycle via the sequestration of carbon dioxide in carbonate minerals (Berner et al., ⁵ 1983). The global biogeochemical cycle of Mg represents one of the major transfers of mass on Earth between the ⁶ lithosphere and hydrosphere via continental weathering and hydrothermal circulation (e.g. Lee et al., 2008). Clay ⁷ minerals, which form in both the continental and marine realms, contain appreciable amounts of MgO (up to 35 ⁸ wt%, e.g. Eberl et al., 1982) and several recent studies have highlighted the formation of marine clays as being key ⁹ regulators of both the global cycle of Mg and the carbon cycle through reverse weathering processes (e.g. Higgins and ¹⁰ Schrag, 2015; Isson and Planavsky, 2018).

In recent decades measurements of the stable isotope ratios of Mg (26 Mg/ 24 Mg and 25 Mg/ 24 Mg, reported as δ^{26} Mg 11 and δ^{25} Mg in delta notation) have demonstrated that there is a ~6% range in δ^{26} Mg values (Teng, 2017). This range 12 is induced by low temperature dissolution-precipitation reactions that fractionate Mg isotopes such as the formation 13 of secondary minerals e.g. carbonates and clays (Young and Galy, 2004). The distinct δ^{26} Mg values for different 14 sample types has heralded the promise of using Mg isotopes to fingerprint the global biogeochemical cycle of Mg 15 over geological time (e.g. Pogge von Strandmann et al., 2014; Higgins and Schrag, 2015; Dunlea et al., 2017). The 16 key to applying Mg isotopes as a quantitative tracer of processes at scales from a single mineral to the entire planet 17 is knowledge of the fractionation factors associated with the formation of secondary minerals. Studies of carbonates 18 (low-Mg and high-Mg calcite, dolomite and magnesite) have all unambiguously demonstrated that they are enriched 19 in the light isotope of Mg (24 Mg) relative to the starting solution (e.g. Pearce et al., 2012; Mavromatis et al., 2013; 20 Schott et al., 2016; Oelkers et al., 2018). 21

In contrast, the direction of fractionation for clay minerals is not uniform. Whilst many field studies utilising Mg isotopes have suggested that clay minerals are enriched in the heavy isotope of Mg (²⁶Mg), the opposite sense of fractionation compared to carbonates (e.g. Teng et al., 2010; Schuessler et al., 2018), other field studies (e.g. Pogge von Strandmann et al., 2008; Ma et al., 2015; Gao et al., 2018b) have inferred that clays are enriched in the light isotope of Mg. In a clay mineral, there are at least two potential mineralogical sites for Mg, 1) structurally bound in octahedrally coordinated lattice sites and 2) loosely bound adsorbed or exchangeable sites associated with surface or interlayer negative charges (Meunier, 2005). Some field studies have been able to distinguish fractionation attendant

^{*}corresponding author

Email address: ruth.hindshaw@gmail.com (Ruth S. Hindshaw) ¹Present address: Norconsult AS, Kjørboveien 22, Sandvika, NO-1337

to each mineralogical site (Huang et al., 2012; Opfergelt et al., 2014). However, frequently in field studies the identity
 of the clay is not known and there is a fundamental ambiguity because of the potential dissolution and precipitation
 of carbonate minerals and/or atmospheric inputs to rivers and soils (e.g. Tipper et al., 2012).

Experimental studies of Mg isotope fractionation during clay mineral formation have focussed on analogue compounds with similar structure such as primary phyllosilicates and Mg hydroxide. To date, there are a handful of experimental syntheses in controlled laboratory conditions, but as with field studies, examples of preferential incorporation of both ²⁴Mg and ²⁶Mg have been reported (Li et al., 2014; Wimpenny et al., 2014; Ryu et al., 2016). Recent theoretical modelling studies predict that brucite should preferentially incorporate ²⁶Mg (Colla et al., 2018; Gao et al., 2018a; Wang et al., 2019), in agreement with experimental results at high (80°C) temperature (Wimpenny et al., 2014), but in contrast to the experimental results at low (<50°C) temperature (Li et al., 2014). Additional experimental data are required from well constrained laboratory studies to address the directionality and controls on Mg isotope isotope

In the present study, we synthesised Mg-rich smectites common in the Earth surface environment at temperatures relevant to the critical zone and marine realm where reverse weathering and diagenesis occur. Our key finding is that the synthetic clays are enriched in the light isotope of Mg relative to the starting solution and that exchangeable and structurally bound Mg are fractionated to differing degrees. We discuss our data in the context of experimental variables (pH, temperature and solution composition), equilibrium and kinetic fractionation controls and explore the implications of our findings for the global biogeochemical cycle of Mg.

47 **2. Materials and Methods**

48 2.1. Investigated clay minerals

fractionation in clay minerals.

40

⁴⁹ In this study two types of smectite were synthesised experimentally: stevensite and saponite. Smectites

 $_{50}$ ((Na,Ca)_{0.3}(Al,Mg)₂Si₄O₁₀(OH)₂·*n*H₂O) are phyllosilicate minerals comprised of layers of octahedra (Mg/Al bonded Mg/Al bonded

to O or OH) sandwiched between two layers of Si tetrahedra (Si bonded to O or OH), referred to as 'TOT' or '2:1'

⁵² clay minerals. Different clay minerals are defined based on the spacing between each TOT layer and their chemical

⁵³ composition. In some clay minerals, cation substitutions impart enough of a charge imbalance such that cations

⁵⁴ (including Mg) may be incorporated into these readily exchangeable interlayer sites, in addition to octahedral sites.

55 Stevensite is a trioctahedral smectite containing a Mg-rich octahedral sheet with vacancies and a Si-rich tetrahedral

sheet (Guggenheim, 2016). Stevensite has an interlayer spacing (d_{001}) of ~14-15 Å. Octahedral vacancies (~0.08-0.10

⁵⁷ cation sites per unit) are thought to give rise to an overall layer charge which imparts swelling characteristics and inter-

⁵⁸ layer ion accommodation similar to other members of the smectite group (Brindley et al., 1977). Natural stevensite is

⁵⁹ often interstratified with a closely related, non-expandable phase called kerolite (Eberl et al., 1982). Kerolite exhibits

a basal spacing commonly measured by powder X-ray diffraction (uncorrected for polarisation effects) of ~10.1 Å.

In this paper the term "stevensite" refers to this, rather than a pure stevensite end-member. Saponite has a similar structure to stevensite but with Al³⁺ substitution in both octahedral and tetrahedral sites.

These minerals commonly occur in association as direct precipitates from the weathering of ultramafic lithologies and during early diagenesis of marine and lacustrine sediments (e.g. Von Damm and Edmond, 1984). Since they exhibit relatively rapid reaction kinetics yet contain all of the essential structural characteristics of smectite and other TOT layer silicate minerals, the Mg-rich trioctahedral layer silicate minerals offer an ideal starting point for investigating low temperature clay mineral precipitation.

68 2.2. Clay synthesis

⁶⁹ Mg-rich trioctahedral clays forming at low temperature in nature have an effective particle size of hundreds of ⁷⁰ nanometers and a low degree of crystallinity (Meunier, 2006). In order to target similar products we conducted ⁷¹ experiments at low-temperature. Clay minerals were synthesised using two different methods and the two different ⁷² clay minerals (stevensite and saponite) were targeted by adjusting the initial concentrations of Al in solution, as well ⁷³ as pH and temperature.

The first method used 1 L PPE bottles with an electrolyte buffer and the second method used a borosilicate glass 74 reaction vessel coupled to an autotitrator. These two setups are hereafter referred to as 'bottle' and 'reaction vessel' 75 experiments. Further details on the experimental conditions are reported in the Supplementary Information. Fourier 76 Transform Infrared (FT-IR) spectroscopy and powder X-ray diffraction (XRD) were used to characterise the nature of 77 the synthetic materials formed. Clay synthesis was conducted over a range of temperatures from $20 - 50^{\circ}$ C (at constant 78 pH), and a range of pH (at constant temperature) from 9.0 to 10.4 (Table S2). Aliquots of the initial and final solution 79 were collected from all experiments and filtered at $0.22 \,\mu$ m. Solids from all experiments were recovered by filtration 80 through 0.1 μ m nitrocellulose filters. Part of the recovered clay sample was treated with ammonium chloride (1 M 81 NH₄Cl) which will extract the Mg bound in exchangeable sites (Von Breymann and Suess, 1988). Both interlayer and 82 adsorbed Mg are exchangeable and together these are referred to as the 'exchangeable phase'. The residue and an 83 untreated bulk aliquot were digested in a mixture of concentrated HF and HNO₃. 84

⁸⁵ 2.3. Mg concentrations and isotope measurements

Mg concentration and isotope measurements were performed on digested solids (residual and bulk) and solutions (initial, final and supernatant of exchange procedure). Elemental concentrations were measured by inductivelycoupled plasma optical emission spectrometry (ICP-OES, Agilent Technologies 5100, University of Cambridge) against synthetic calibration lines. Concentrations of the residual and exchangeable fractions are reported as mg Mg per kg of bulk sample. Average precision was better than 3% (RSD) as determined by repeat measurements of the Environment Canada certified reference materials TM-25.4 and BATTLE-02.

Mg isotopes were separated from matrix elements using the procedure described in Tipper et al. (2008). Magnesium isotope ratios were measured on a Neptune Plus multi-collector ICP-MS using an APEX IR sample introduction

system. ²⁶Mg/²⁴Mg and ²⁵Mg/²⁴Mg ratios were normalised to DSM3 using standard-sample bracketing (Galy et al., 94 2003). Analyses were performed on 100-200 ppb solutions using a 50 μ L/min ESI PFA nebuliser with a typical beam size of 10 V on ²⁴Mg using medium resolution. Analyses of ²⁶Mg were conducted on a peak shoulder free of interfer-96 ences. Accuracy and precision were monitored using several mono-elemental standards. Long-term reproducibility 97 of DSM3 was 0.01±0.06% (2SD, n=19) and the values of the mono-elemental standards Cambridge-1, Paris-1 and Zürich-1 are in agreement with previously published values (Table S3). To ensure there was no fractionation induced 99 during chemical separation, either seawater, a rock standard or a synthetic water standard (CCS2, Tipper et al., 2008) 100 was processed with every batch of 5 samples (Table S3). The typical 2SD external reproducibility for δ^{26} Mg was 101 0.11%. All of the Mg isotope data show mass dependent behaviour, defining a line with a gradient of 0.513 ± 0.001 102 on a δ^{25} Mg' vs δ^{26} Mg ' plot (not shown). Due to variable δ^{26} Mg in the starting solutions, all data is reported as the 103 difference between sample (x) and initial solution δ^{26} Mg values: Δ^{26} Mg = δ^{26} Mg_x - δ^{26} Mg_{init.-sln}. 104

3. Results 105

3.1. Identity and crystallinity of solids precipitated 106

Transmission FT-IR and XRD spectra of the experiments targeting stevensite were described in Hindshaw et al. 107 (2019). FT-IR spectra of all products were characterised by principal Si-O stretches (~1000-1020 cm⁻¹, Hindshaw 108 et al., 2019) consistent with a 2:1 layer structure and Mg occupancy in trioctahedral sheets (Mg₃-OH stretch at 3680 109 cm^{-1} , Hindshaw et al., 2019). The spectra were also consistent with products which exhibited low crystallinity and 110 small particle size (Figs. S7 and S8). Typical powder XRD peak positions were commonly located at either ~10 Å 111 or ~ 14 Å for products from stevensite (Al-free) experiments (Table S4); samples in general were not responsive to 112 ethylene glycol treatment (discussed in further detail in Hindshaw et al. (2019)). The range of XRD peak positions 113 from 14 Å (stevensite) to 10 Å (kerolite) indicates that stevensite was mixed, and likely interstratified, with kerolite. 114

Powder XRD peak positions for products from saponite experiments indicate the solids were generally less crys-115 talline, likely resulting from the presence of Al in the experiments. These data indicate that basal 001 reflections are 116 not observable or very weak, which suggests that precipitates are largely 2-dimensional in nature and exhibit poor 117 layer stacking order along the crystallographic c-axis. However, the position and relative intensity of powder XRD 118 peaks from saponite experiments is consistent with a poorly crystalline layer silicate with a coherent scattering domain 119 of ~4 nm (Fig. S6). In addition, the composite reflection located at ~1.53 Å indicates the presence of a trioctahedral 120 sheet. FT-IR spectra of saponite products correspond closely with natural and synthetic saponite produced at higher 121 temperatures (Farmer, 1974; Kloprogge and Frost, 2000). Specifically, these data further indicate that both Mg and 122 Al are located in the layer silicate structure: typical FT-IR spectra yield lattice vibrations located at 469 and 755 cm⁻¹ 123 (arising from Al-OH translation and deformation modes, respectively) and 533 and 656 cm⁻¹ (arising from Mg-OH 124 125

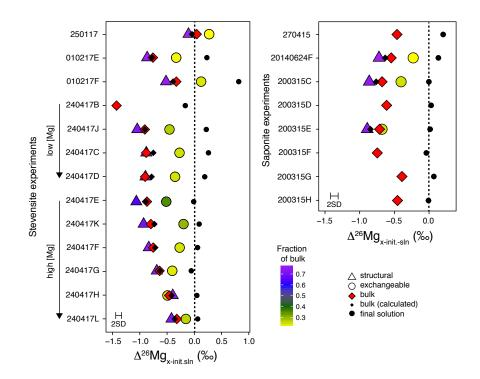


Figure 1: Summary of the Mg isotopic compositions for the exchangeable, residual, bulk and final solution phases for each of the experiments. All Mg isotopic compositions are plotted relative to the initial solution which is at 0% in this plot and highlighted by the dotted line. The calculated Δ^{26} Mg derived from mass balance is shown for comparison. The colour gradient of the exchangeable and residual Mg pools reflects the relative proportion of those pools to the bulk. The arrows for the high and low [Mg] series of experiments indicate increasing pH towards the head of the arrow. Left panel is for the stevensite (Al-free) experiments and the right panel is for the saponite (Al-containing) experiments. The 2SD experimental error (0.11‰) is comparable to the symbol size.

In addition to the targeted layer silicates, gibbsite was detected in experiments conducted at temperatures greater than 20° C (200315-G and 200315-H) and brucite was detected in the reaction vessel experiment 270415 (Fig. S6).

The experiments were not purged of carbon dioxide and therefore there is potential for carbonates to form which would fractionate Mg isotopes. However, the speciation of Mg in solution, calculated using PHREEQC, was >96.9% Mg^{2+} with the remainder Mg(OH)⁺. There was negligible contribution from MgCO₃ in solution. In addition, we do not observe carbonate peaks in XRD or FT-IR spectra despite the analysis techniques employed being sensitive to carbonate (Fig. S8, Farmer, 1974), restricting the potential contribution of any carbonate to <1%.

133 3.2. Initial and final solutions

The Mg concentration of final solutions was lower than that of the initial solutions (Table 1). In the high [Mg] experiments the decrease in concentration was minor and the final solution δ^{26} Mg values were within error of the initial solution δ^{26} Mg values. In contrast, the decrease in [Mg] between the initial and final solution in experiments with low initial [Mg] (< 60 ppm) was marked. In one experiment (250117, Table 1), the [Mg] of the final solution was below the detection limit, consistent with the complete removal of Mg to secondary phases. In these low [Mg] experiments the final solution was enriched in ²⁶Mg compared to the initial solution by ~ 0.2‰ (Table 1, Fig 1).

¹⁴⁰ 3.3. Bulk solids, exchangeable and structural Mg

¹⁴¹ Bulk stevensite and saponite were enriched in ²⁴Mg (with mean δ^{26} Mg values of -0.68‰ for stevensite and -0.58‰ ¹⁴² for saponite, compared to the initial solution), consistent with the final solutions being enriched in ²⁶Mg (Fig. 1, Table ¹⁴³ 1). For a given pH, solids precipitated from experiments with a high initial Mg concentration were less enriched in ¹⁴⁴ ²⁴Mg compared to those with low initial Mg (Fig. 2b).

Mg in bulk stevensite and saponite is a mixture of exchangeable (interlayer and adsorbed) Mg and structural 145 (octahedral Mg). Exchangeable Mg comprised 17-33% of the bulk Mg whilst the residual solid contained 67-83% 146 (Table 1, Fig. 1). Both the exchangeable pool and residual solids were enriched in ²⁴Mg compared to the initial 147 solution, by 0.47 and 0.75% on average, respectively. The δ^{26} Mg values of the residual phases are lower than, or 148 within error of, the bulk solid (Fig. 1, Table 1). The sum of exchangeable and residue mass weighted concentrations 149 were within 8% of the measured bulk concentrations (excluding reaction vessel experiment 250117). Using the 150 residual and exchangeable δ^{26} Mg values combined with the mass fractions of Mg, bulk δ^{26} Mg values were calculated 151 and were within 0.13% of the measured bulk values, demonstrating the robustness and self consistency of the data. 152 For all phases measured, the range of values measured in stevensite experiments overlapped with those measured in 153 saponite experiments (Fig. 1). 154

⁷Li-NMR data demonstrated that the cation exchange fractions contained up to 21% octahedral Li (Hindshaw et al., 2019). Modelling based on mass balance (see Supplementary Information) demonstrates that the exchangeable fraction cannot solely be comprised of octahedral Mg. Hence it is most likely that the enrichment of ²⁴Mg in the exchangeable Mg fraction is not an artefact of sample processing and represents a pool of Mg that is isotopically distinct from octahedral Mg.

¹⁶⁰ 3.4. Relationship between $\delta^{26}Mg$ and temperature

The temperature dependance of Mg isotope fractionation during the precipitation of saponite was investigated by conducting bottle experiments at pH 9 and with solutions of constant composition, but at variable temperatures of 20, 35 and 50°C (Table S2). Note that for these experiments, there was negligible depletion in the Mg content of the solutions (Table 1) meaning that any apparent temperature dependency cannot be the result of a mass balance effect.

There is a relationship between Δ^{26} Mg_{residue-init.soln} and the inverse square of temperature (r²=0.46, Fig. 2a) as would be expected for equilibrium isotope fractionation where apparent fractionation increases at lower temperatures (Schauble, 2004; Colla et al., 2018). The significance of this was further investigated using a Monte-Carlo simulation to take into account uncertainties in the measurements. The synthesised saponites were not treated with ammonium chloride to remove exchangeable Mg, which likely induces noise in the data. Additionally, gibbsite was detected in the experiments conducted at 35 and 50°C. Although gibbsite is not a Mg bearing mineral, it could impact solution δ^{26} Mg values if Mg were to adsorb onto it with isotopic fractionation.

Although the magnitude of fractionation observed in this study is greater than that observed by Li et al. (2014) for brucite precipitates treated to remove exchangeable Mg, the slopes of the two sets of data are indistinguishable

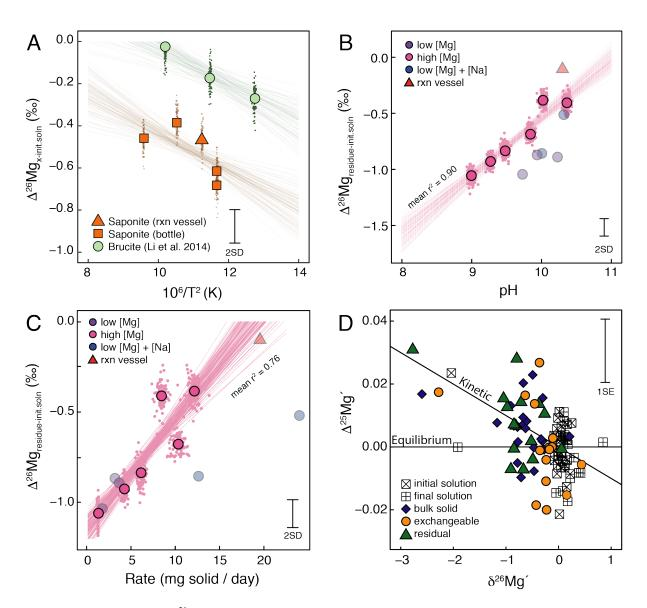


Figure 2: (A) Relationship between Δ^{26} Mg and the inverse of the temperature squared. The saponite samples are bulk solids whereas the brucite solids measured by Li et al. (2014) have been treated to remove exchangeable Mg. Relationship between Δ^{26} Mg and pH (B) and Δ^{26} Mg and reaction rate (C). A linear regression was fitted to the high [Mg] set of experiments red where there was negligible depletion of [Mg] from the initial solution. Data from the other stevensite experiments are shown as faded symbols for information. (D) Δ^{25} Mg' vs δ^{26} Mg'. Δ^{25} Mg' is defined as δ^{25} Mg' – 0.521 δ^{26} Mg' (Young and Galy, 2004) and values greater than zero are indicative of a component of kinetic fractionation. The 1SE error in δ^{26} Mg' is smaller than the symbol size. In panels A-C Monte Carlo methods, which take into account measurement uncertainty, have been used to fit the data (n=1000). The clouds of points surrounding each primary data point represent individual simulations and each line indicates the best fit though one set of synthetic data.

¹⁷⁴ (-0.094±0.027 (1SD), Li et al. (2014); -0.095±0.027 (1SD), this study; Fig. 2).

¹⁷⁵ 3.5. Relationship between $\delta^{26}Mg$ and pH

The pH dependence of Mg isotope fraction during the precipitation of stevensite was investigated by conducting two series of bottle experiments at 20°C but variable pH from 9 to 10.4 (Table S2). One series was conducted at low [Mg] (2 mmol/kg) and the other at high [Mg] (20 mmol/kg) in the initial solution.

For the bottle experiments conducted at 2 mmol/kg Mg, a significant fraction of Mg has been removed from the 179 fluid by precipitation of the solid (Fig. 3) and therefore these experiments are dominated by a mass balance effect. In 180 contrast, the maximum difference in δ^{26} Mg values between final and initial solutions for the experiments conducted 181 at 20 mmol/kg Mg is < 0.10% (less than the analytical uncertainty). Whilst there are no clear relationships between 182 either pH and bulk δ^{26} Mg values or pH and exchangeable δ^{26} Mg values (Fig. S9), there is a strong relationship 183 between pH and residual δ^{26} Mg values (after ammonium chloride extraction, Fig. 2b), where at higher pH there is a 184 smaller difference between the δ^{26} Mg value of the residue and the δ^{26} Mg value of the starting solution. There is also 185 a relationship between the rate of precipitation (determined by the mass of solid recovered normalised to the number 186 of days the experiment was conducted), pH and the δ^{26} Mg value of the residual solid (Fig. 2c). 187

¹⁸⁸ 3.6. Relationship between $\delta^{26}Mg$ and the chemical composition of the residue

For pairs of experiments conducted at similar pH, higher [Mg] is linked to reduced fractionation from the initial solution and lower Li/Mg values in the residual solid (Table 1). Within the high [Mg] series of experiments (constant starting solution but varying pH), higher pH was linked to an increase in the Mg/(Li+Mg) ratio of the residual solid (Fig. 4a).

¹⁹³ 3.7. Distinguishing between kinetic and equilibrium fractionation

Distinguishing between kinetic and equilibrium fractionation mechanisms is non trivial. In principle, it is possible 194 to discriminate kinetic isotope fractionation from equilibrium isotope fractionation in stable isotope systems with 195 more than two isotopes because of small differences in kinetic isotope fractionation between the two ratios; for Mg 196 26 Mg/ 24 Mg and 25 Mg/ 24 Mg (Young and Galy, 2004). These differences are usually expressed as Δ^{25} Mg', defined as 197 δ^{25} Mg' – 0.521 · δ^{26} Mg', which describes the deviation from the equilibrium fractionation line (Table S5). Whilst 19 there is a large uncertainty associated with Δ^{25} Mg' values, there is a significant difference between the Δ^{25} Mg' values 199 of the initial solutions and the bulk solid products at 95% confidence value (Student's paired T-test), with the bulk 200 solids having higher Δ^{25} Mg' values, consistent with at least a component of kinetic isotope fractionation (Fig. 2d). 20

202 **4. Discussion**

The most striking observation of the experimental data set is that the synthesised clay minerals are enriched in ²⁰⁴ ²⁴Mg in both structural and exchangeable Mg and this is in contrast to some field and experimental observations. In

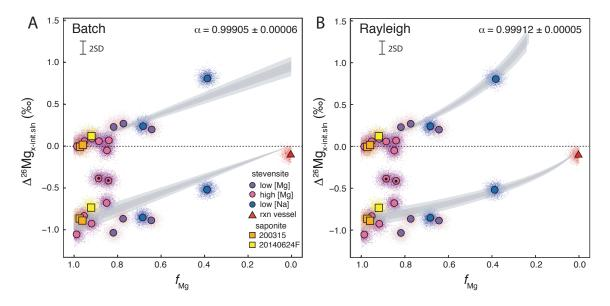


Figure 3: Mg isotope data of final solutions and residual solids (bulk solids treated to remove exchangeable Mg). f_{Mg} is calculated using the initial and final solution Mg concentrations. The data can be fitted by a batch (A) or Rayleigh (B) fractionation model (see Supplementary Information). Two of the high [Mg] bottle experiments (240417H and L, indicated with a black dot) are outliers in both models and this may be because additional factors, in addition to f_{Mg} are controlling the fractionation factor (see Fig. 4).

the following, the controlling factors on the observed Mg isotope fractionation are discussed and their implications for field studies explored.

²⁰⁷ 4.1. Directionality of fractionation: Mg-O bond length

In isotopic equilibrium, the directionality of isotopic fractionation is predominantly set by the relative bond 208 strength between the product and the reactant. The bond strength and frequency scale with bond length with strong 209 bonds (high vibrational frequency), which favour the heavy isotope, being typically shorter (Bigeleisen, 1965). The 210 fractionation in the present study is occurring between octahedrally coordinated Mg in structural sites in the syn-21 thetic clays and octahedrally coordinated Mg in an aquo complex where we assume there are two hydration shells 212 $([Mg(H_2O)_6](H_2O)_{12}^{2+})$. The ²⁴Mg enrichment in the residual solid (treated to remove exchangeable Mg) compared 213 to the starting solution (Fig. 1) implies that the Mg–O bond in structural sites is longer than in aqueous Mg. This is 214 supported by bond-length data indicating the the Mg–O bond in stevensite (2.085 Å, Table S6) is longer than in the 215 aqueous species (2.072 Å, Table S6). 216

The ²⁴Mg enrichment observed in the exchangeable Mg fraction similarly implies longer Mg–O bonds in the exchange complex compared to Mg in solution. This would also be consistent with bond length data. Mg is likely bound in an outer-sphere complex (Meunier, 2005), with one layer of water molecules between the clay surface and the cation $(Mg(H_2O)_6^{2+})$. This species has a longer bond length of 2.08 Å compared to 2.07 Å for two hydration shells (Pavlov et al., 1998).

4.2. Kinetic versus equilibrium fractionation and estimation of fractionation factors

The relationship between the inverse square of temperature and apparent fractionation factor (R^2 =0.46, Fig. 2a) could be indicative of equilibrium fractionation. The slope and hence the direction of fractionation is the same as that reported in Li et al. (2014) where a three-isotope method was employed to infer that equilibrium was reached. This method, however, is not possible when a solid is precipitated directly out of solution as in the present study.

To further evaluate the role of kinetic versus equilibrium fractionation, a batch and Rayleigh model were fitted 227 through the stevensite and saponite data using a Monte-Carlo misfit method to determine the best-fit fractionation 228 factor ($\alpha_{oct-water}$, Supplementary Information). Both the residues and final solutions can be fitted well with both a 229 batch and a Rayleigh model (Fig. 3, Fig. S1) highlighting the difficulty of distinguishing equilibrium from kinetic 230 effects. Most of residuals to the fits are < 0.2%. However, there are two conspicuous outliers (Fig. 3, 240417H 231 and L) to the trends. These two samples may have a different fractionation factor linked to the composition of the 232 residual solid formed (Section 4.3). The best fit $\alpha_{oct-water}$ values were 0.99912 ± 0.00005 and 0.99905 ± 0.00006 for 233 Rayleigh distillation and batch fractionation respectively. A contribution from both kinetic and equilibrium processes 234 is consistent with the fact that the gradient of the best fit line in a plot of δ^{25} Mg' vs δ^{26} Mg' (0.513±0.001) lies between 235 the theoretical slopes for kinetic fractionation (0.511) and equilibrium fractionation (0.521) (Young and Galy, 2004). If 236 fractionation in a controlled laboratory setting can have a component of kinetic fractionation, then kinetic fractionation 237 almost certainly occurs in field settings (Bouchez et al., 2013), and likely depends on fluid residence times and may 238 occur via a diffusive mechanism with ²⁴Mg transported across mineral surfaces more efficiently than ²⁶Mg (Richter 239 et al., 2008). 240

241 4.3. Effect of changing pH: reaction rate and compositional controls on fractionation factor

Although the data set can to a first approximation be fitted by a single fractionation factor (Fig. 3), there is variation in the high [Mg] series of experiments which results in two apparent outliers (240417H and L). The f_{Mg} of the high [Mg] series if experiments exhibits little variation (0.84 to 0.96) and there must therefore be additional, secondary, factors controlling fractionation. In this section we focus on the high [Mg] series of experiments.

An increase in pH can increase nucleation rate, growth rate and promotes better crystallisation. Therefore reaction rates should depend on pH and a kinetic effect on the apparent fractionation of Mg during experimental synthesis of minerals is common (e.g. Pearce et al., 2012; Mavromatis et al., 2013). In our data there is a relationship between reaction rate, pH and δ^{26} Mg for the high [Mg] series of experiments. However, we consider it unlikely that this relationship is caused by kinetic fractionation because the smallest isotopic fractionation is observed at the highest pH and reaction rate (Fig. 2b). This is opposite to that normally observed for kinetic fractionation where fractionation factors increase with increasing rate because of insufficient time for the back reaction (Nielsen et al., 2012).

Reaction rate is not the only variable dependent on pH. In addition, the elemental composition of the residual solids changes with pH. In the high [Mg] '240417' series of experiments the relative proportion of Li in the residual solid increases (Mg/(Li+Mg): 0.999984 to 0.999687) as pH decreases (10.36 to 8.99). Thus a change in composition

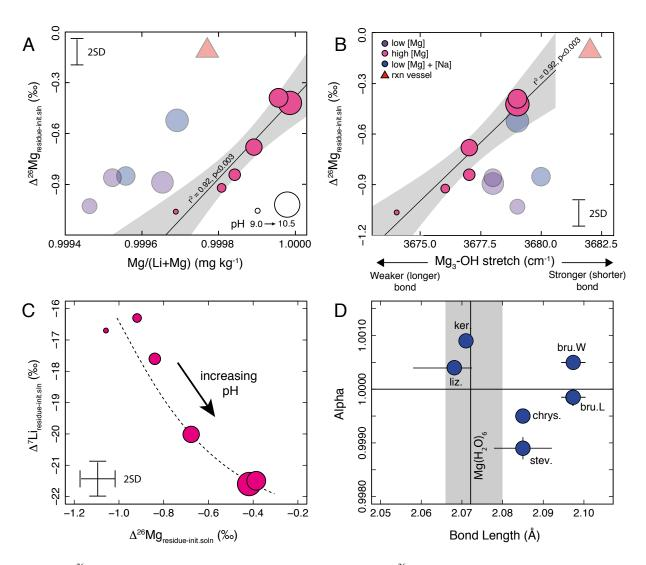


Figure 4: (A) Δ^{26} Mg_{residue-init.sln} versus the Mg/(Li+Mg) ratio of the residual solid. (B) Δ^{26} Mg_{residue-init.sln} versus the wavenumber of the Mg₃-OH stretch in FT-IR spectra. For (A) and (B), a linear regression was fitted to the high [Mg] set of experiments. Data from the other stevensite experiments are shown as faded symbols for information. (C) Within the high [Mg] '240417' series there is an inverse relationship between Δ^{26} Mg_{residue-init.sln} and Δ^7 Li_{residue-init.sln}. In panels A-C, symbol size is scaled to pH. (D) Data on Mg fractionation factor and bond lengths for synthesised phyllosilicate minerals and brucite (Table S6). Literature sources: Kerolite (ker.) and Lizardite (liz.) - Ryu et al. (2016), Chysotile (chrys.) - Wimpenny et al. (2010), Brucite (bru.W) - Wimpenny et al. (2014), Brucite (bru.L) - Li et al. (2014), stevensite (stev.) - this study. When the Mg–O bond in the mineral is shorter than in the Mg-aquo complex, the mineral will be enriched in ²⁴Mg (e.g. brucite (bru.L), chrysotile, stevensite). Conversely, when the Mg–O bond in the mineral is shorter than in the Mg-aquo complex, the mineral will be enriched in ²⁶Mg (e.g. kerolite, lizardite).

may also contribute to the observed decrease in the magnitude of Mg isotope fractionation ($\Delta^{26}Mg_{residue-init.sln}$ -1.06 256 to -0.42) with increasing pH (Fig. 4a). The octahedral Mg bond length is determined by the chemical composition of 25 the octahedral layer. A change in the relative proportion of two or more elements in the octahedral layer is predicted 258 to affect isotope fractionation due to changes in bond lengths and vibrational frequencies (Wang et al., 2017) as the 259 crystal structure distorts to accommodate an ion with a different charge and/or radius (Laurora et al., 2011; Michalski 260 et al., 2015). For example, adding Mg to calcite (CaCO₃ to $(Mg_x, Ca_{1-x})CO_3)$ causes the Mg–O bond length to 261 change, directly impacting the fractionation factor (Wang et al., 2017) and increasing the Fe content of phyllosilicates 262 was shown to increase the octahedral metal-O bond length (Laurora et al., 2011; Michalski et al., 2015). 263

We tested the extent to which the Li content of stevensite controls the Mg–O bond length by measuring the 264 frequency of the Mg₃-OH stretch determined by FT-IR (Fig. 4b, Table S4). The position of the Mg₃-OH stretch is 265 a function of bond length, electronegativity of the Mg-OH bond, the ionic and electric charge of Mg and OH and 266 the coordination number. Within a controlled series of experiments (holding Mg, Na, Si, Al) constant, the latter three 267 factors remain constant and therefore any variation should be solely due to bond length variations. A higher frequency 268 stretch implies a stronger, shorter bond. For the high [Mg] '240417' series of bottle experiments, there is a positive 269 relationship between the frequency of the Mg₃-OH stretch and Δ^{26} Mg values: fractionation increases as the Mg–O 270 bond lengthens (Fig. 4b). The solids are enriched in ²⁴Mg compared to the starting solution (Fig. 1) implying that, in 271 this case, the solid species has a longer bond compared to the aqueous species. Thus if the Mg-O bond in the solid 272 increases in length, the difference between solid and aqueous species bond lengths will also increase, resulting in 273 increased fractionation (Fig. 4d). Therefore the FT-IR data is consistent with an equilibrium control whereby adding 274 Li into the octahedral layer increases the length of the Mg-O bond and increases the magnitude of the apparent 275 fractionation factor (Fig. 4a,b). No such relationship exists for the low [Mg] series of experiments because of the 276 mass balance effects on the data. 277

In a modelling study of the calcite-aragonite system a change from CaCO₃ to $(Mg_{0.5}, Ca_{0.5})CO_3$ increased Ca–O 278 bonds whilst Mg-O bonds decreased (Wang et al., 2017). Therefore we may expect a link between Mg-O and Li-O 279 bond lengths. We do not have a direct measure of the Li-O bond length but this mechanism would be consistent with 280 Li isotope data on the same sample set (Hindshaw et al., 2019). We observe that as the magnitude of Mg isotope 281 fractionation decreases that of Li increases (Fig. 4c). This implies that as octahedral Mg-O bonds shorten (tend 282 towards those in aqueous Mg, Fig. 4), Li-O octahedral bonds lengthen (tend away from those in aqueous Li). An 283 equilibrium isotope fractionation mechanism could also account for the observation that increasing the proportion of 284 Co in kerolite decreased the Mg fractionation factor (Ryu et al., 2016). The addition of Co could have changed the 285 Mg-O bond length and thus the fractionation factor. 286

287 4.4. Comparison with existing experimental data

The clay minerals stevensite and saponite can be compared to existing literature data on primary phyllosilicates and brucite due to their similar structure. Based on recent experimental studies, Mg isotope fractionation into layer silicate ²⁹⁰ minerals and brucite is contradictory. Lizardite and kerolite have been shown to preferentially incorporate ²⁶Mg (Ryu ²⁹¹ et al., 2016), chrysotile ²⁴Mg (Wimpenny et al., 2010) and two experiments focussing on brucite precipitation reached ²⁹² opposite conclusions as to the direction of fractionation (Wimpenny et al., 2010; Li et al., 2014). Li et al. (2014) ²⁹³ interpreted their data in terms of bond length controls on equilibrium isotope fractionation and in this section we ²⁹⁴ interpret our data in the same way.

Literature data suggests that the average Mg–O bond lengths in phyllosilicate minerals kerolite and lizardite are 295 shorter than the Mg–O bonds in the aquo complex (Table S6). These clays are correspondingly enriched in 26 Mg 296 compared to the initial solution (Fig. 4d, Ryu et al., 2016). On the other hand, the average Mg-O bond in hectorite, 297 chrysotile and brucite is longer than the aqueous Mg–O bond (Table S6) and these clays are enriched in ²⁴Mg (Fig. 298 4d, Wimpenny et al., 2010; Li et al., 2014). The one exception to this trend is the brucite experiments conducted by 299 Wimpenny et al. (2014) where they found that ²⁶Mg was preferentially incorporated into the solid. The discrepancy 300 between the direction of fractionation between Li et al. (2014) and Wimpenny et al. (2014) may be due to the different 301 synthesis procedures employed. Li et al. (2014) reacted MgO(s) with 0.20 M HCl(aq) whereas Wimpenny et al. (2014) 302 reacted 0.1 M MgCl_{2(aq)} with 0.1M NaOH_(aq). These differences may have resulted in non-identical Mg speciation in 303 the reactants and products. The similarity in Mg-O bond length between Mg in an octahedral site in a phyllosilicate 304 mineral and Mg in an aquo complex makes the directionality of Mg isotope fractionation sensitive to small changes in 305 the Mg–O bond length and thus sensitive to the chemical structure and composition of the solid formed. The variable 306 directionality of Mg isotope fractionation is worth contrasting with Li isotopes, where clays are always enriched in 307 the light isotope ⁶Li. For Li the hydrated complex is 4-fold coordinated (Li(H₂O)₄) and therefore has a very different 308 bond length to an octahedrally coordinated site (1.9 vs 2.1 Å). 309

The sensitivity of Mg isotope fractionation to changes in phyllosilicate mineral structure is exemplified by com-310 paring chrysotile and lizardite. Chrysotile and lizardite are two serpentine group minerals with the same chemical 311 formula but differing crystal structures: lizardite is a 1:1 continuous layer silicate composed of a Mg-rich octahedral 312 layer coordinated to a Si-rich tetrahedral layer, and chrysotile is a modulated 1:1 layer silicate featuring extensive cur-313 vature of the 1:1 sheets producing cylindrical or scroll-like structures. This affects the interlayer spacing and thickness 314 of the octahedral sheet. These two parameters are greater in chrysotile compared to lizardite (Guggenheim, 2016), 315 resulting in a longer Mg-O bond in chrysotile. In chrysotile the clay Mg-O bond is longer than aqueous Mg whereas 316 in lizardite it is shorter. This results in these two phyllosilicate minerals having an opposite sense of fractionation to 317 each other (Fig. 4d). 318

To date Mg isotope fractionation has only been investigated in trioctahedral phyllosilicate minerals, yet the dioctahedral phyllosilicate minerals such as montmorillonite and beidellite are more common in temperate weathering environments. Dioctahedral phyllosilicates only have 2/3 octahedral sites filled and this results in a smaller unit cell size (Meunier, 2005). Modelling results suggest that the Mg–O bond length in beidellite and dioctahedral smectites is less than 2 Å (Sainz-Díaz et al., 2001, 2002), which would result in the solid phase having a shorter bond length compared to the aqueous phase (Fig. 4d). Based on bond length we would therefore predict that dioctahedral ³²⁵ phyllosilicates would be enriched in ²⁶Mg, consistent with field data from temperate environments.

In summary, there appears to be a broad trend relating Mg–O bond length to the direction of Mg isotope fraction-

ation. Further, the apparent sensitivity to bond length highlights the need to identify which clay minerals are forming
 at a given field site.

329 4.5. Implications for field studies

There are two key results from the present study that are pertinent to the interpretation of natural data. Firstly, 330 the smectite mineral phases stevensite and saponite are enriched in ^{24}Mg , with an average fractionation factor (α) 331 of 0.9990 (Table S6). The same isotopic enrichment has been observed for chrysotile and brucite (Wimpenny et al., 332 2010; Li et al., 2014). Secondly, exchangeable Mg is enriched in ²⁴Mg. The observation that river waters are nearly 333 always enriched ²⁴Mg relative to silicate rocks has been interpreted to result from clays preferentially incorporating 334 ²⁶Mg (Fig. 5, e.g. Tipper et al., 2006a; Bolou-Bi et al., 2012; Schuessler et al., 2018), an observation supported by 335 some, but not all, measurements of bulk soils (Teng et al., 2010; Opfergelt et al., 2012; Schuessler et al., 2018). The 336 direction of isotopic fractionation inferred from field data is opposite to the experimental data in the present study, 337 prompting a series of questions for both experimental and field observations. 338

The inference that clay minerals preferentially incorporate ²⁶Mg in silicate catchments was largely based on the 339 assumption that the chemical composition of natural waters is predominantly controlled by silicate mineral dissolution 340 (e.g. Tipper et al., 2006a), requiring a mineral phase that preferentially retains ²⁶Mg in soil. However, even in silicate 341 dominated catchments, trace carbonate can contribute significantly to riverine Mg (Wimpenny et al., 2011; Kimmig 342 et al., 2018). Since carbonates are significantly enriched in ²⁴Mg relative to silicate rocks (Fig. 5), the preferential 343 incorporation of ²⁴Mg into clay minerals from this source would result in river water enriched in ²⁶Mg relative to 344 carbonate, but this water would appear enriched in ²⁴Mg relative to bulk silicate rock. This mechanism could reconcile 345 the experimental results reported here with field observations. For example, the positive correlation observed between 346 Li and Mg isotopes in river water samples from the Mackenzie Basin would be consistent with a common controlling 347 mechanism: the formation of clay minerals (identity not determined) enriched in both ⁶Li and ²⁴Mg, the light isotopes 348 of Li of Mg. 349

Other processes may be important for specific field sites. The enrichment of ²⁴Mg in rivers compared to silicate 350 rocks could be due to the preferential release of ²⁴Mg from primary minerals (Wimpenny et al., 2010; Maher et al., 351 2016). However, this hypothesis is likely only valid for the initial stages of weathering when the system is far from 352 equilibrium and the enrichment of ²⁴Mg in rivers compared to silicate rocks has been observed in both weathering-353 limited and transport-limited field environments (Tipper et al., 2006b). In some field sites, ²⁶Mg-enriched soils has 354 been attributed to sorption of Mg onto non-clay phases (e.g. gibbsite) and low-Mg clay minerals (e.g. kaolin minerals) 355 rather than preferential uptake of ²⁶Mg into Mg-bearing clay minerals (Huang et al., 2012; Liu et al., 2014). Not all 356 soils are enriched in ²⁶Mg (Fig. 5) and in these settings the enrichment of ²⁴Mg in soils compared to parent rock has 357 been attributed to adsorption-desorption reactions, inputs from the atmosphere, biospheric cycling and the exchange 358

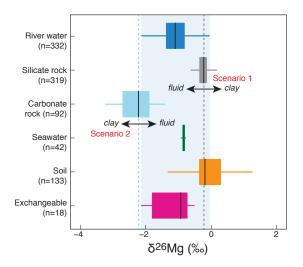


Figure 5: Mg isotope data from river water (n=332), silicate rock (n=319), carbonate rock (n=92), seawater (n=42), soil (n=133) and soil exchangeable Mg (n=18) compiled from field studies (see Supplementary Information for references). River water, seawater and soil exchangeable fluids have Mg isotopic compositions intermediate between carbonate and silicate rocks. The shaded area indicates the δ^{26} Mg range of river waters. The dashed lines indicate the mean δ^{26} Mg values for carbonate (light blue) and silicate (grey) rocks. Two fractionation scenarios are highlighted. In scenario 1, the initial solution is derived from silicate rocks. Secondary clays preferentially incorporate ²⁶Mg resulting in rivers enriched in ²⁴Mg relative to silicate rocks. In scenario 2 the initial solution is derived from carbonate rocks. Secondary clays preferentially incorporate ²⁴Mg resulting in rivers enriched in ²⁶Mg relative to carbonate rocks.

pool (e.g. Pogge von Strandmann et al., 2012; Opfergelt et al., 2014; Ma et al., 2015; Gao et al., 2018b). The presence 359 of organic chelates (Li et al., 2014) and bacteria (Oelkers et al., 2015; Balland-Bolou-Bi et al., 2019) can also affect the 360 magnitude and direction of Mg isotope fractionation. Whilst in natural systems the controls on the exchange pool are 36 myriad (adsorption, sea spray, litter decomposition etc.), and not solely due to secondary mineral formation (Opfergelt 362 et al., 2014), our data supports field evidence that the soil exchange pool has an affinity for ²⁴Mg (Gao et al., 2018b). 363 If the formation of clay minerals in natural settings results in the preferential incorporation of ²⁴Mg as reported in 364 this study, but contrary to previous interpretations based on field data (Tipper et al., 2006a), then it would have major 365 implications for the source of Mg to the hydrosphere in the global biogeochemical cycle of Mg. If this hypothesis is 366 correct, the intermediate δ^{26} Mg of seawater between carbonate and silicate sources (Fig. 5) could reflect a much more 367 significant input of Mg derived from carbonates than was previously considered. The implication is that carbonate 368 weathering may play a much more significant role in the global biogeochemical cycle of Mg with implications for 369 the carbon cycle since carbonate weathering is either CO₂ neutral or releases CO₂ depending on the weathering agent 370 (Calmels et al., 2007). 371 Finally, as alluded to in Section 4.4, the direction of fractionation may be dependent on the clay mineral structure. 372 A simple explanation for the discrepancy between field and experimental data would be that clays in question are dif-

ferent and therefore not directly comparable. Until the direction and magnitude of fractionation attendant to a greater 374 variety of clay types has been determined with greater certainty, interpretations of field data and the global biogeo-375

chemical cycle of Mg will have an inherent ambiguity, highlighting the urgent need for additional field, experimental 376

and modelling studies. 377

373

378 5. Conclusions

³⁷⁹ We have synthesised Mg-rich layer silicate minerals at temperatures relevant for Earth surface processes, characterising the mineralogy, structure and Mg isotopic composition. Both stevensite and saponite were enriched in ²⁴Mg in the bulk and residual phases, relative to the initial solution. The exchangeable phase had δ^{26} Mg values lower than, or within error of, the initial solution. Due to the range in the fraction of Mg removed from the initial solution, a fractionation factor could be calculated using a batch and a Rayleigh model. Both models fit the data well with similar fractionation factors of 0.9990 (batch) and 0.9991 (Rayleigh).

Saponite was synthesised at a range of temperatures from 20-50°C. Fractionation decreased as temperature in-385 creased, in agreement with equilibrium fractionation. Interestingly, although the magnitude of fractionation was 386 different, the direction of fractionation and relationship with temperature was similar to that observed for the frac-387 tionation of brucite over a similar temperature range (Li et al., 2014). Stevensite was synthesised over a range of pH 388 values. Increased pH resulted in decreased fractionation relative to the initial solution. Although the reaction rate 38 increased with pH, suggesting a kinetic effect, we argue this is not the case because 1) smaller fractionations are ob-390 served for greater reaction rates and 2) the composition of the product also changed. The wavenumber of the Mg₃-OH 39 stretch in FT-IR spectra is a proxy for the octahedral Mg-O bond length and this data indicates that the octahedral 392 bond length decreased with increasing pH, suggesting an equilibrium control. 393

To date, experimental studies of Mg isotope fractionation into clay minerals have appeared contradictory, with 39 separate studies indicating that both heavy and light Mg can be incorporated into clay minerals. Unlike other metal 395 cations, such as Li, the octahedral Mg-O bond length is similar to that of Mg in the initial solution (assumed to be 396 an aquo-complex in these laboratory experiments). Small changes in structure between clay types determine whether 397 the octahedral bond is longer or shorter compared to the initial solution, with implications for the directionality of the 398 observed Mg fractionation factor. Our experimental data suggests that two Mg-layer silicate minerals, stevensite and 399 saponite, preferentially incorporate ²⁴Mg. This questions the interpretation of some field studies which have suggested 400 that secondary minerals preferentially incorporate ²⁶Mg. Either carbonate weathering is a more significant source of 401 dissolved Mg than previously assumed or the similarity in bond length between Mg in clay minerals and Mg in an 402 aquo-complex (or other solute Mg species) means that the dominant sense of fractionation in the field is different 403 to that observed in this and other experimental studies. If the direction of fractionation in nature is the same as the 404 present study, then the global biogeochemical cycle of Mg will need to be significantly revised. 405

406 6. Acknowledgments

This project was funded by NERC Standard Grant NE/M001865/1, NERC New Investigators Grants NE/K000705/1
 and NE/K000705/2, Leverhulme Trust grant PLP-2015-286 and a Marie Curie Intra-European Fellowship (PIEF-GA 2012-331501). Three anonymous reviewers are thanked for their constructive reviews.

410 7. References

- Balland-Bolou-Bi, C., Bolou-Bi, E. B., Vigier, N., Mustin, C., Poszwa, A., 2019. Increased Mg release rates and related Mg isotopic signatures
 during bacteria-phlogopite interactions. Chem. Geol. 506, 17–28.
- Berner, R. A., Lasaga, A. C., Garrels, R. M., 1983. The carbonate-silicate geochemical cycle and its effect on atmospheric carbon dioxide over the
 past 100 million years. Am. J. Sci. 283, 641–683.
- ⁴¹⁵ Bigeleisen, J., 1965. Chemistry of isotopes. Science 147, 463–471.
- Bolou-Bi, E. B., Vigier, N., Poszwa, A., Boudot, J.-P., Dambrine, E., 2012. Effects of biogeochemical processes on magnesium isotope variations
 in a forested catchment in the Vosges Mountains (France). Geochim. Cosmochim. Acta 87, 341–355.
- 418 Bouchez, J., von Blanckenburg, F., Schuessler, J. A., 2013. Modeling novel stable isotope ratios in the weathering zone. Am. J. Sci. 313, 267–308.
- 419 Brindley, G. W., Bish, D. L., Wan, H.-M., 1977. The nature of kerolite, its relation to talc and stevensite. Miner. Mag. 41, 443–452.
- Calmels, D., Gaillardet, J., France-Lanord, C., 2007. Sustained sulfide oxidation by physical erosion processes in the Mackenzie River basin:
 Climatic perspectives. Geology 35, 1003–1006.
- 422 Colla, C. A., Casey, W. H., Ohlin, C. A., 2018. Computational prediction of Mg-isotope fractionation between aqueous $[Mg(OH_2)_6]^{2+}$ and brucite. 423 Geochim. Cosmochim. Acta 227, 64–74.
- ⁴²⁴ Dunlea, A. G., Murray, R. W., Santiago Ramos, D. P., Higgins, J. A., 2017. Cenozoic global cooling and increased seawater Mg/Ca via reduced ⁴²⁵ reverse weathering. Nat. Comm. 8, 844.
- 426 Eberl, D. D., Jones, B. F., Khoury, H. N., 1982. Mixed-layer kerolite/stevensite from the Amargosa Desert, Nevada. Clay Clay Miner. 30, 321–326.
- Farmer, V. C., 1974. The layer silicates. In: The Infrared Spectra of Minerals. Vol. 4. Mineralogical Society of Great Britain and Ireland, London,
 UK, pp. 331–363.
- 429 Galy, A., Yoffe, O., Janney, P. E., Williams, R. W., Cloquet, C., Alard, O., Halicz, L., Wadhwa, M., Hutcheon, I. D., Ramon, E., Carignan, J., 2003.
- Magnesium isotope heterogeneity of the isotopic standard SRM980 and new reference materials for magnesium-isotope-ratio measurements. J.
 Anal. At. Spectom. 18, 1352–1356.
- Gao, C., Cao, X., Liu, Q., Yang, Y., Zhang, S., He, Y., Tang, M., Liu, Y., 2018a. Theoretical calculation of equilibrium Mg isotope fractionations
 between minerals and aqueous solutions. Chem. Geol. 488, 62–75.
- 434 Gao, T., Ke, S., Wang, S.-J., Li, F., Liu, C., Lei, J., Liao, C., Wu, F., 2018b. Contrasting Mg isotopic compositions between Fe-Mn nodules and
- surrounding soils: Accumulation of light Mg isotopes by Mg-depleted clay minerals and Fe oxides. Geochim. Cosmochim. Acta 237, 205–222.
- 436 Guggenheim, S., 2016. Introduction to Mg-rich clay minerals: Structure and composition. In: Pozo, M., Galán, E. (Eds.), Magnesian clays:
- 437 Characterization, origins and applications. No. 2 in AIPEA Educational Series. AIPEA, Bari, Italy, pp. 1–62.
- Higgins, J. A., Schrag, D. P., 2015. The Mg isotopic composition of Cenozoic seawater evidence for a link between Mg-clays, seawater Mg/Ca,
 and climate. Earth Planet. Sci. Lett. 416, 73–81.
- Hindshaw, R. S., Tosca, R., Goût, T. L., Farnan, I., Tosca, N. J., Tipper, E. T., 2019. Experimental constraints on Li isotope fractionation during
 clay formation. Geochim. Cosmochim. Acta 250, 219–237.
- Huang, K.-J., Teng, F.-Z., Wei, G.-J., Ma, J.-L., Bao, Z.-Y., 2012. Adsorption- and desorption-controlled magnesium isotope fractionation during
 extreme weathering of basalt in Hainan Island, China. Earth Planet. Sci. Lett. 359-360, 73–83.
- 444 Isson, T. T., Planavsky, N. J., 2018. Reverse weathering as a long-term stabilizer of marine pH and planetary climate. Nature 560, 471–475.
- Kimmig, S. R., Holmden, C., Bélanger, N., 2018. Biogeochemical cycling of Mg and its isotopes in a sugar maple forest in Québec. Geochim.
 Cosmochim. Acta 230, 60–82.
- Kloprogge, J. T., Frost, R. L., 2000. The effect of synthesis temperature on the FT-Raman and FT-IR spectra of saponites. Vib. Spectrosc. 23, 119–127.
- Laurora, A., Brigatti, M. F., Malferrari, D., Galli, E., Rossi, A., 2011. The crystal chemistry of lizardite-1*T* from northern Apennines ophiolites
 near Modena, Italy. The Canad. Mineral. 49, 1045–1054.
- 451 Lee, C.-T. A., Morton, D. M., Little, M. G., Kistler, R., Horodyskyj, U. N., Leeman, W. P., Agranier, A., 2008. Regulating continent growth and
- 452 composition by chemical weathering. P. Natl. Acad. Sci. 105, 4981–4986.

- Li, W., Beard, B. L., Li, C., Johnson, C. M., 2014. Magnesium isotope fractionation between brucite [Mg(OH)₂] and Mg aqueous species: Implications for silicate weathering and biogeochemical processes. Earth Planet. Sci. Lett. 394, 82–93.
- Liu, X.-M., Teng, F.-Z., Rudnick, R. L., McDonough, W. F., Cummings, M. L., 2014. Massive magnesium depletion and isotope fractionation in weathered basalts. Geochim. Cosmochim. Acta 135, 336–349.
- 457 Ma, L., Teng, F.-Z., Jin, L., Ke, S., Yang, W., Gu, H.-O., Brantley, S. L., 2015. Magnesium isotope fractionation during shale weathering in the
- 458 Shale Hills Critical Zone Observatory: accumulation of light Mg isotopes in soils by clay mineral transformation. Chem. Geol. 397, 37–50.
- 459 Maher, K., Johnson, N. C., Jackson, A., Lammers, L. N., Torchinsky, A. B., Weaver, K. L., Bird, D. K., Brown Jr., G. E., 2016. A spatially resolved
- surface kinetic model for forsterite dissolution. Geochim. Cosmochim. Acta 174, 313–334.
- Mavromatis, V., Gautier, Q., Bosc, O., Schott, J., 2013. Kinetics of Mg partition and Mg stable isotope fractionation during its incorporation in
 calcite. Geochim. Cosmochim. Acta 114, 188–203.
- ⁴⁶³ Meunier, A., 2005. Clays. Springer-Verlag, Berlin, Germany.
- 464 Meunier, A., 2006. Why are clay minerals small? Clay Miner. 41, 551–566.
- Michalski, J. R., Cuadros, J., Bishop, J. L., Dyar, M. D., Dekov, V., Fiore, S., 2015. Constraints on the crystal-chemistry of Fe/Mg-rich smectitic
 clays on Mars and links to global alteration trends. Earth Planet. Sci. Lett. 427, 215–225.
- ⁴⁶⁷ Nielsen, L. C., DePaolo, D. J., De Yoreo, J. J., 2012. Self-consistent ion-by-ion growth model for kinetic isotopic fractionation during calcite
 ⁴⁶⁸ precipitation. Geochim. Cosmochim. Acta 86, 166–181.
- 469 Oelkers, E. H., Benning, L. G., Lutz, S., Mavromatis, V., Pearce, C. R., Plümper, O., 2015. The efficient long-term inhibition of forsterite dissolution
- 470 by common soil bacteria and fungi at Earth surface conditions. Geochim. Cosmochim. Acta 168, 222–235.
- ⁴⁷¹ Oelkers, E. H., Berninger, U.-N., Pérez-Fernàndez, A., Chmeleff, J., Mavromatis, V., 2018. The temporal evolution of magnesium isotope fraction ⁴⁷² ation during hydromagnesite dissolution, precipitation, and at equilibrium. Geochim. Cosmochim. Acta 226, 36–49.
- 473 Opfergelt, S., Burton, K. W., Georg, R. B., West, A. J., Guicharnaud, R. A., Sigfusson, B., Siebert, C., Gislason, S. R., Halliday, A. N., 2014.
- 474 Magnesium retention on the soil exchange complex controlling Mg isotope variations in soils, soil solutions and vegetation in volcanic soils,
 475 Iceland. Geochim. Cosmochim. Acta 125, 110–130.
- Opfergelt, S., Georg, R. B., Delvaux, B., Cabidoche, Y.-M., Burton, K. W., Halliday, A. N., 2012. Mechanisms of magnesium isotope fractionation
 in volcanic soil weathering sequences, Guadeloupe. Earth Planet. Sci. Lett. 341-344, 176–185.
- Pavlov, M., Siegbahn, P. E. M., Sandström, M., 1998. Hydration of beryllium, magnesium, calcium, and zinc ions using density functional theory.
 J. Phys. Chem. A 102, 219–228.
- Pearce, C. R., Saldi, G. D., Schott, J., Oelkers, E. H., 2012. Isotopic fractionation during congruent dissolution, precipitation and at equilibrium:
 Evidence from Mg isotopes. Geochim. Cosmochim. Acta 92, 170–183.
- Pogge von Strandmann, P. A. E., Burton, K. W., James, R. H., van Calsteren, P., Gíslason, S. R., Sigfússon, B., 2008. The influence of weathering
 processes on riverine magnesium isotopes in a basaltic terrain. Earth Planet. Sci. Lett. 276, 187–197.
- Pogge von Strandmann, P. A. E., Opfergelt, S., Lai, Y.-J., Sigfússon, B., Gislason, S. R., Burton, K. W., 2012. Lithium, magnesium and silicon
 isotope behaviour accompanying weathering in a basaltic soil and pore water profile in Iceland. Earth Planet. Sci. Lett. 339-340, 11–23.
- Pogge von Strandmann, P. A. E., Porcelli, D., James, R. H., van Calsteren, P., Schaefer, B., Cartwright, I., Reynolds, B. C., Burton, K. W., 2014.
- ⁴⁸⁷ Chemical weathering processes in the Great Artesian Basin: Evidence from lithium and silicon isotopes. Earth Planet. Sci. Lett. 406, 24–36.
- Richter, F. M., Watson, E. B., Mendybaev, R. A., Teng, F.-Z., Janney, P. E., 2008. Magnesium isotope fractionation in silicate melts by chemical
- and thermal diffusion. Geochim. Cosmochim. Acta 72, 206–220.
- Ryu, J.-S., Vigier, N., Decarreau, A., Lee, S.-W., Lee, K.-S., Song, H., Petit, S., 2016. Experimental investigation of Mg isotope fractionation
 during mineral dissolution and clay formation. Chem. Geol. 445, 135–145.
- Sainz-Díaz, C. I., Hernández-Laguna, A., Dove, M. T., 2001. Modeling of dioctahedral 2:1 phyllosilicates by means of transferable empirical
 potentials. Phys. Chem. Minerals 28, 130–141.
- 494 Sainz-Díaz, C. I., Timon, V., Botella, V., Artacho, E., Hernández-Laguna, A., 2002. Quantum mechanical calculations of dioctahedral 2:1 phyl-
- losilicates: Effect of octahedral cation distributions in pyrophyllite, illite, and smectite. Am. Mineral. 87, 958–965.

- 496 Schauble, E. A., 2004. Applying stable isotope fractionation theory to new systems. In: Johnson, C. M., Beard, B. L., Albarède, F. (Eds.), Geochem-
- istry of Non-traditional Stable Isotopes. Vol. 55 of Reviews in Mineralogy & Geochemistry. Mineralogical Society of America, Washington,
 DC, pp. 65–111.
- Schott, J., Mavromatis, V., Fujii, T., Pearce, C. R., Oelkers, E. H., 2016. The control of carbonate mineral Mg isotope composition by aqueous
 speciation: Theoretical and experimental modeling. Chem. Geol. 445, 120–134.
- Schuessler, J. A., von Blanckenburg, F., Bouchez, J., Uhlig, D., Hewawasam, T., 2018. Nutrient cycling in a tropical montane rainforest under a
 supply-limited weathering regime traced by elemental mass balances and Mg stable isotopes. Chem. Geol. 497, 74–87.
- Teng, F.-Z., 2017. Magnesium isotope geochemistry. In: Reviews in Mineralogy & Geochemistry. Vol. 82. Mineralogical Society of America, pp.
 219–287.
- Teng, F.-Z., Li, W.-Y., Rudnick, R. L., Gardner, L. R., 2010. Contrasting lithium and magnesium isotope fractionation during continental weathering. Earth Planet. Sci. Lett. 300, 63–71.
- 507 Tipper, E. T., Calmels, D., Gaillardet, J., Louvat, P., Capmas, F., Dubacq, B., 2012. Positive correlation between Li and Mg isotope ratios in the
- river waters of the Mackenzie Basin challenges the interpretation of apparent isotopic fractionation during weathering. Earth Planet. Sci. Lett.
 333-334, 35-45.
- Tipper, E. T., Galy, A., Bickle, M. J., 2006a. Riverine evidence for a fractionated reservoir of Ca and Mg on the continents: Implications for the oceanic Ca cycle. Earth Planet. Sci. Lett. 247, 267–279.
- Tipper, E. T., Galy, A., Gaillardet, J., Bickle, M. J., Elderfield, H., Carder, E. A., 2006b. The magnesium isotope budget of the modern ocean:
 Constraints from riverine magnesium isotope ratios. Earth Planet. Sci. Lett. 250, 241–253.
- Tipper, E. T., Louvat, P., Capmas, F., Galy, A., Gaillardet, J., 2008. Accuracy of stable Mg and Ca isotope data obtained by MC-ICP-MS using the
 standard addition method. Chem. Geol. 257, 65–75.
- 516 Von Breymann, M. T., Suess, E., 1988. Magnesium in the marine sedimentary environment: Mg-nh₄ ion exchange. Chem. Geol. 70, 359–371.
- 517 Von Damm, K. L., Edmond, J. M., 1984. Reverse weathering in the closed-basin lakes of the Ethiopian Rift. Am. J. Sci. 284, 835–862.
- Wang, W., Qin, T., Zhou, C., Huang, S., Wu, Z., Huang, F., 2017. Concentration effect on equilibrium fractionation of Mg-Ca isotopes in carbonate
 minerals: Insights from first-principles calculations. Geochim. Cosmochim. Acta 208, 185–197.
- Wang, W., Zhou, C., Liu, Y., Wu, Z., Huang, F., 2019. Equilibrium Mg isotope fractionation among aqueous Mg²⁺, carbonates, brucite and lizardite:
 Insights from first-principles molecular dynamics simulations. Geochim. Cosmochim. Acta 250, 117–129.
- Wimpenny, J., Burton, K. W., James, R. H., Gannoun, A., Mokadem, F., Gíslason, S. R., 2011. The behaviour of magnesium and its isotopes during
 glacial weathering in an ancient shield terrain in West Greenland. Earth Planet. Sci. Lett. 304, 260–269.
- Wimpenny, J., Colla, C. A., Yin, Q.-Z., Rustad, J. R., Casey, W. H., 2014. Investigating the behaviour of Mg isotopes during the formation of clay
 minerals. Geochim. Cosmochim. Acta 128, 178–194.
- Wimpenny, J., Gíslason, S. R., James, R. H., Gannoun, A., Pogge von Strandmann, P. A. E., Burton, K. W., 2010. The behaviour of Li and Mg
 isotopes during primary phase dissolution and secondary mineral formation in basalt. Geochim. Cosmochim. Acta 74, 5259–5279.
- Young, E. D., Galy, A., 2004. The isotope geochemistry and cosmochemistry of magnesium. In: Johnson, C. M., Beard, B. L., Albarède, F. (Eds.),
- Reviews in Mineralogy and Geochemistry. Vol. 55. Mineralogical Society of America, Washington D.C., pp. 197–230.

Experiment	Hq	Temperature °C	solid g	[Mg] _i mg/L initial	$egin{array}{llllllllllllllllllllllllllllllllllll$	[Mg] _f mg/L final s	$\begin{array}{cc} [\mathrm{Mg}]_f & \delta^{26}\mathrm{Mg}_f \\ \mathrm{mg/L} & \%_0 \\ \mathrm{final solution} \end{array}$	[Mg] _e g/kg exchang	$[Mg]_e \delta^{26}Mg_e$ $g/kg \qquad \%_0$ exchangeable Li	[Li], mg/kg — resid	$\begin{array}{llllllllllllllllllllllllllllllllllll$	$\delta^{26}\mathrm{Mgr}_{\%0}$ nd Li —	f_e f_r fraction	f, action	[Mg] _b g/kg	[Mg] _b * g/kg bulk	$[g]_{b}^{*} \delta^{26}Mg_{b}$ /kg %00 	$\delta^{26} Mg_b^*$	f_{Mg} Mg loss
Reaction vessel - stevensite 250117 10.30	el - stevens 10.30	site 20.0	0.242	57.7	0.16	0.1		49.8	0.44	56.7	246.6	0.06	0.17	0.83	181.0	296.4	0.21	0.12	0.00
Bottle - stevensite	<i>site</i> 10.00	20.0	0.100	47 3	0.14	32.4	0 38	75.9	-0.18	535	1207	-0.71	0.18	0.87	1455	146.6	-0.61	-0.62	0.68
010217F	10.30	20.0	0.192	46.4	0.03	17.9	0.84	26.9	0.16	33.2	107.3	-0.49	0.20	0.80	144.6	134.2	-0.30	-0.36	0.39
Bottle - stevensite - low Mg series	site - low .	Mg series																	
240417B	9.45	20.0	0.004	41.6	0.25	40.1	0.0								107.2		-1.17		0.96
240417J	9.73	20.0	0.039	44.3	-0.01	36.3	0.22	26.9	-0.45	46.8	87.1	-1.05	0.24	0.76	108.7	114.0	-0.91	-0.91	0.82
240417C	9.94	20.0	0.076	41.7	0.02	31.5	0.29	27.2	-0.24	48.7	101.9	-0.85	0.21	0.79	131.0	129.1	-0.85	-0.72	0.75
240417D	10.23	20.0	0.089	42.2	0.22	26.4	0.42	29.7	-0.12	39.2	113.5	-0.67	0.21	0.79	145.3	143.2	-0.67	-0.55	0.63
Bottle - stevensite - high Mg series	site - high	Mg series																	
240417E	8.99	20.0	0.029	436.0	0.08	418.7	0.08	33.2	-0.43	21.1	67.3	-0.97	0.33	0.67	92.6	100.5	-0.78	-0.79	0.96
240417K	9.27	20.0	0.102	447.9	0.02	411.4	0.11	33.3	-0.17	17.3	90.2	-0.91	0.27	0.73	121.6	123.5	-0.77	-0.71	0.92
240417F	9.48	20.0	0.149	433.5	0.04	404.9	0.10	28.3	-0.23	17.4	109.8	-0.79	0.20	0.80	140.1	138.1	-0.71	-0.68	0.93
240417G	9.84	20.0	0.255	457.2	0.16	383.2	0.11	34.8	-0.24	15.5	142.6	-0.52	0.20	0.80	171.8	177.4	-0.47	-0.46	0.84
240417H	10.02	20.0	0.302	422.7	0.12	374.8	0.18	36.4	-0.36	6.4	147.1	-0.27	0.20	0.80	184.4	183.5	-0.33	-0.29	0.89
240417L	10.36	20.0	0.209	438.4	0.04	368.7	0.11	43.9	-0.11	2.4	147.7	-0.37	0.23	0.77	186.8	191.5	-0.27	-0.31	0.84
Reaction vessel - saponite	il - saponi	ite																	
270415	9.00	25.0	0.134	1385	-0.03	1266	0.17								107.1		-0.49		0.91
Bottle - saponite	ite																		
20140624F	9.50	20.0	0.237	830.8	-2.04	764.9	-1.92	26.3	-2.28	15.7	121.7	-2.77	0.18	0.82	142.9	148.0	-2.60	-2.68	0.92
Bottle - saponite - no Li	ite - no Li																		
200315C	9.00	19.5	0.022	1296	0.05	1261	0.05	16.7	-0.35		59.9	-0.81	0.22	0.78	76.6	76.6	-0.63	-0.71	0.97
200315D	9.00	19.5	0.020	1263	-0.07	1243	-0.05								79.9		-0.69		0.98
200315E	9.60	19.6	0.059	1300	0.04	1249	0.06	33.4	-0.63		122.8	-0.85	0.21	0.79	155.1	156.2	-0.67	-0.80	0.96
200315F	9.60	19.6	0.071	1229	-0.03	1179	-0.07								150.9		-0.78		0.96
200315G	9.10	35.0	0.013	1222	-0.08	1183	-0.01								157.8		-0.47		0.97
200315H	9.10	50.0	0.070	1168	0.16	1135	0.14								185.8		-0.31		0.97

Table 1: Mg concentration and isotope measurements of the analysed solids and solutions. Concentrations of the residual and exchangeable fractions are given as mg Mg per kg of bulk sample.