## **Supplementary Information**

## IonFlow: a Galaxy Tool for the Analysis of Ionomics Data Sets

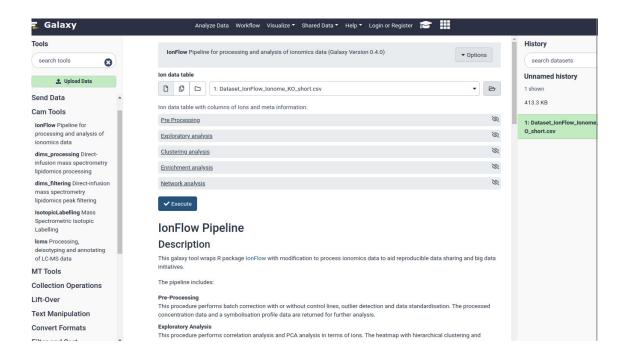


Figure S1. Galaxy tool IonFlow interface. The left pane shows the Galaxy tools including Upload Data and IonFlow. The centre pane indicates IonFlow five sections: Pre Processing, Exploratory Analysis, Clustering Analysis, Enrichment Analysis and Network Analysis. The right pane lists the data loading.

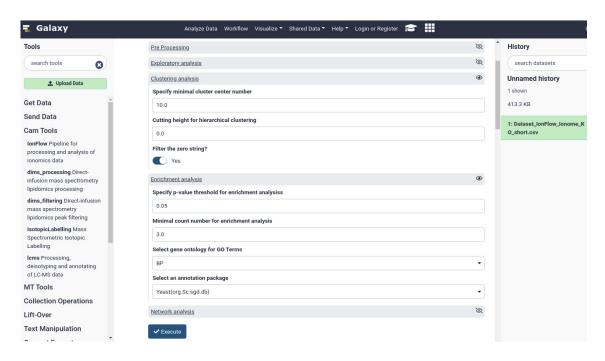


Figure S2: Galaxy tool IonFlow interface. The centre pane shows two collapsed sections: Clustering analysis and Enrichment, with parameters setting. To collapse a section, click the section title.

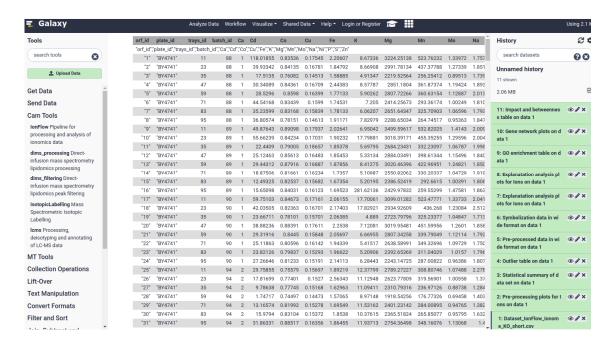


Figure S3: Galaxy IonFlow tool data loading. This figures shows the contents of an ionomics data. Currently supported data format is comma-separated values (CSV).

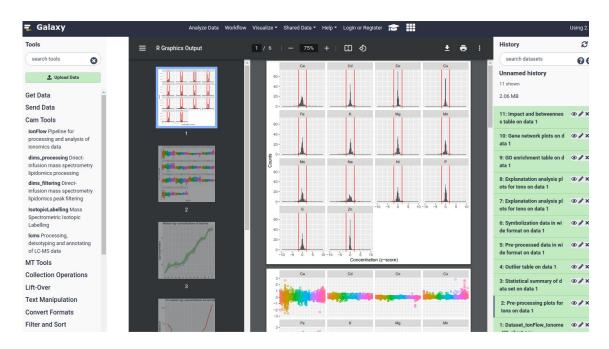


Figure S4: Galaxy tool IonFlow result pane. This figure shows the results of Pre-Processing.

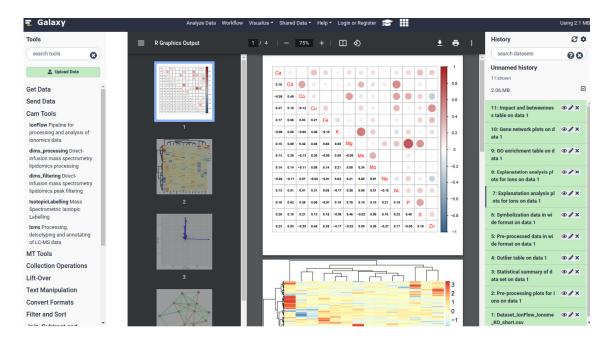


Figure S5: Galaxy tool IonFlow result pane. This figure shows the results of Exploratory Analysis.

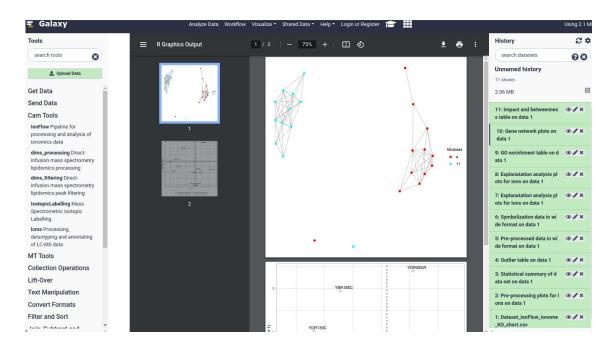


Figure S6: Galaxy tool IonFlow result pane. This figure shows the results of Network Analysis.